



Voglauer Gschwandtner & Zwilling GmbH 5441 Abtenau-Austria FN 39238d Landesgericht Salzburg

Construction / loading canacities:

auniy capacilies.			
Carpenter board real wood veneer	, solid wood (striped relief)		
Carpenter panel real wood veneer	; solid wood (strip relief), crys	tal mirror, alpine granite black gau	
ite black-grey, aluminum profiles bla	ck anodized (C35)		
glass shelves 6 mm, blockboard re	eal wood veneered 20 mm		
Anodized stainless steel effect alu	minum (EL02)		
dovetailed solid wooden drawers (oak) with concealed, easy-ac	tion fully extending pull-out	
ylic stone) 12 mm, glass underside o	coated white		
solvent-free water-based varnish v	vith natural feel (SG including	water-based stain).	
glass shelves 6 mm: wall units:	max. 5 kg max. 50 kg	drawers up to 80 cm wide: drawers over 80 cm wide:	max. 10 kg max. 25 kg
	Carpenter board real wood veneer Carpenter panel real wood veneer ite black-grey, aluminum profiles bla glass shelves 6 mm, blockboard re Anodized stainless steel effect alu dovetailed solid wooden drawers (ylic stone) 12 mm, glass underside solvent-free water-based varnish v glass shelves 6 mm:	Carpenter board real wood veneer, solid wood (striped relief) Carpenter panel real wood veneer; solid wood (strip relief), crys ite black-grey, aluminum profiles black anodized (C35) glass shelves 6 mm, blockboard real wood veneered 20 mm Anodized stainless steel effect aluminum (EL02) dovetailed solid wooden drawers (oak) with concealed, easy-ac ylic stone) 12 mm, glass underside coated white solvent-free water-based varnish with natural feel (SG including glass shelves 6 mm: max. 5 kg	Carpenter board real wood veneer, solid wood (striped relief) Carpenter panel real wood veneer; solid wood (strip relief), crystal mirror, alpine granite black gau ite black-grey, aluminum profiles black anodized (C35) glass shelves 6 mm, blockboard real wood veneered 20 mm Anodized stainless steel effect aluminum (EL02) dovetailed solid wooden drawers (oak) with concealed, easy-action fully extending pull-out ylic stone) 12 mm, glass underside coated white solvent-free water-based varnish with natural feel (SG including water-based stain). glass shelves 6 mm: max. 5 kg drawers up to 80 cm wide:

Lighting (optional)

All lighting systems except surface mounted lights are permanently installed and wired into the furniture by VOGLAUER. Each illuminated element has an operating device or transformer and power cable. The lamps (bulbs) cannot be replaced in the luminaires. Switching with touch sensor switch

with load memory function

Connection cable: Power/consumption:

Light color:

wall mirror 2.5 m with angled EURO plug, mirror units 1.5 m with angled earthed (Schuko) plug. LED surface mounted lights: 20 watts, LED strype (LED chains): 5 watts/running meter, LED-X-Line 5 watts/running meter.

From 2700 Kelvin to 5000 Kelvin continuously adjustable

Energy consumption label: For all VOGLAUER furniture with lighting, the following applies: "This product contains a light source of energy efficiency class F". The light source and associated control gear can only be replaced by qualified personnel.

Wood-based materials - indoor climate:

VOGLAUER bathroom furniture is suitable for a normal bathroom climate. Short periods of elevated humidity will not harm the furniture as long as humidity is allowed to escape by providing adequate ventilation (e.g. after showering). Splash water, condensation or stagnant moisture must therefore be removed immediately with a dry cloth as any prolonged exposure will lead to swelling damage or mould.

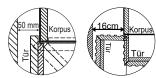
Despite meticulous craftsmanship, wood is a living raw material that reacts to changes in humidity and adapts to the prevailing climate. This may unavoidably result in colour and texture variations, minor cracks, slight warping or open knots. To reduce warping or cracks to a minimum, solid wooden furniture should be exposed to the smallest possible fluctuations in temperature or humidity. The surface is protected by several coats of high-quality lacquer. They should be cleaned with a damp cloth or a soft moist brush in the direction of grain. Dirt should not be allowed to dry on and must be removed straight away.

Washbasin units - Corian (acrylic stone):

Acrylic stone consisting of acrylic resin and minerals (two thirds) extracted from bauxite (aluminium ore). Acrylic resin - is a fully hardened material. Acrylic resin is produced entirely without styrenes and plasticisers and is also used for medical bone implants. Unlike marble or ceramic, acrylic stone washbasins cannot crack or flake. One of the many positive properties of acrylic stone is its non-porous surface. This property means that acrylic stone does not absorb any liquids or dirt. Acrylic stone is extremely dirt-repellent and resistant, making it very easy to look after.

Important planning information:

- To ensure proper fulfilment of the contract, all structural conditions, obstructions, dimensions and loads must be identified when ascertaining what is required.
- Identify the preliminary electrical work that is required for wiring and for connecting appliances (freely suspended lighting systems require surface-mounted or concealed cable ducting solutions). The mains power connection for lighting (socket, cable outlet) can be provided in the entire rear panel area behind the illuminated elements (rear-panel clearance for surface mirror approx. 32 mm, mirror cabinets approx. 23 mm).
- Electrified elements must have a distance of at least 60 cm from bath tub/shower. The safety regulations and standards applicable in the respective country must be observed.
- All units with hinged doors can only be installed with a clearance from the wall (as shown in the drawing) on the hinge side because as a result of the way in which they are designed, the doors protrude to the side on opening them.
- All dimensions stated in the product guide are theoretical approximate dimensions and may diverge from actual dimensions, especially as a result of cumulative tolerances. Handle or other insignificant component projections are not included in the overall dimensions.



Installing furniture

- All carcase elements must be fixed to the wall. VOGLAUER supplies the appropriate mounting accessories for solid brickwork or masonry. For stud walls, specialist fitters must obtain suitable wall plugs screws themselves. VOGLAUER assumes no liability for installation!
- Door hinges are nickel-plated and adjustable in 3 directions. However, for exact door fit, it is essential for furniture to be perfectly level and upright. Minor wall unevenness can be corrected with the mounting fittings. Any level differences resulting from protruding wall coverings, e.g. partial-height tiling, must be compensated for by means of suitable spacer profiles.
- The washbasin and base unit must be bonded together with a transparent, silicone-based neutral (solvent-free / neutrally cross-linking) joint sealant. Also use this joint sealant to protect all connection joints between the washbasin and adjacent components(joint requiring regular maintenance).

Remark: given their material properties, elastic joints must be regarded as maintenance joints requiring regular maintenance and are therefore not considered as sealing. The function of a joint requiring regular maintenance must be checked at regular intervals and the material must be replaced if necessary to avoid consequential damage. As the term implies, they require maintenance and have load limits. Joints requiring regular maintenance are not covered by the warranty!

VOGLAUER furniture quality certificate:

When buying VOGLAUER furniture, the VOGLAUER Furniture Quality Pass is handed over (online download: www.voglauer.com). A comprehensive documentation specifying the 5-year warranty and containing many important information such as instructions for use and care. Page 3

with 1 tap hole (available without tap hole on request)					
	\circ			0	
	W/D/H in cm: 65 / 55 / 12,6			W/D/H in cm: 65 / 55 / 13	
Description	furniture washbasin 65, countertop ba	Isin	furn	iture washbasin 65, undermount ba	asin
Washbasin	Acrylic stone white		Acrylic stone white	Glass white mat	Glass white
Item number	BW65MAK-AW		BW65MUK-AW	BW65MUK-GM	BW65MUK-GW
Surcharge Waste and ove (CLOU system with lever	rflow set with matching cover for pop-up waste)			(-U1)	
Surcharge Permanent wa	ste set with matching cover		(-P1)		
	W/D/H in cm: 64 / 53,7 / 34,8	W/D/H in cm: 6	34 / 53,7 / 50,8	W/D/H in cm: 6	3 4 / 53,7 / 68,8
Description	Vanity unit 64/34, 1 drawer	Vanity unit 64/50, 1 dra	wer, open compartment	Vanity unit 64/68, 2 drawers	
Item number	W64M	W64	1MF	W64MH	
Oak SG or EH *					
Surcharge for lighting with	n touch sensor		(-W64U)		
	W/D/H in cm: 64 / 53,7 / 34,8	W/D/H in cm: 6	54 / 53,7 / 50,8	W/D/H in cm: 6	34 / 53,7 / 68,8
Description	W/D/H in cm: 64 / 53,7 / 34,8 Vanity unit 64/34, 1 drawer, stone accent		34 / 53,7 / 50,8 en compartment, stone accent		4 / 53,7 / 68,8
Item number			en compartment, stone accent	W/D/H in cm: 6	64 / 53,7 / 68,8 rawers, stone accent
Item number Oak SG or EH *	Vanity unit 64/34, 1 drawer, stone accent W64MA	Vanity unit 64/50, 1 drawer, op	en compartment, stone accent MFA	W/D/H in cm: 6 Vanity unit 64/68, 2 dr	64 / 53,7 / 68,8 rawers, stone accent
Item number	Vanity unit 64/34, 1 drawer, stone accent W64MA	Vanity unit 64/50, 1 drawer, op	en compartment, stone accent	W/D/H in cm: 6 Vanity unit 64/68, 2 dr	64 / 53,7 / 68,8 rawers, stone accent
Item number Oak SG or EH *	Vanity unit 64/34, 1 drawer, stone accent W64MA	Vanity unit 64/50, 1 drawer, op	en compartment, stone accent MFA (-W64U)	W/D/H in cm: 6 Vanity unit 64/68, 2 dr	A / 53,7 / 68,8 rawers, stone accent MHA
Item number Oak SG or EH * Surcharge for lighting with Suitable drawer inserts	Vanity unit 64/34, 1 drawer, stone accent W64MA n touch sensor W/D/H in cm: 19 / 37,6 / 5,5	Vanity unit 64/50, 1 drawer, op W64	en compartment, stone accent MFA (-W64U)	W/D/H in cm: 6	34 / 53,7 / 68,8 rawers, stone accent MHA
Item number Oak SG or EH * Surcharge for lighting with Suitable	Vanity unit 64/34, 1 drawer, stone accent W64MA n touch sensor	Vanity unit 64/50, 1 drawer, op W64	en compartment, stone accent MFA (-W64U) : 18,6 / 37 / 7 ert 19/38 cm	W/D/H in cm: 6 Vanity unit 64/68, 2 dr W641	Image: State of the state

with 1 tap hole (available without tap hole on request) Description	W/D/H in cm: 97 / 55 / 12,6 furniture washbasin 97, countertop ba	scin	fure	V/D/H in cm: 97 / 55 / 13	scin
		1511			
Washbasin	Acrylic stone white		Acrylic stone white	Glass white mat	Glass white
Item number	BW97MAK-AW		BW97MUK-AW	BW97MUK-GM	BW97MUK-GW
Surcharge Waste and over (CLOU system with lever	erflow set with matching cover for pop-up waste)	-		(-U1)	
Surcharge Permanent wa	ste set with matching cover		(-P1)		
	W/D/H in cm: 96 / 53,7 / 34,8	W/D/H in cm: 5		W/D/H in cm: S	06 / 53,7 / 68,8
Description	Vanity unit 96/34, 1 drawer	Vanity unit 96/50, 1 dra	wer, open compartment	Vanity unit 96/	68, 2 drawers
Item number	W96M	W9(SMF	W96MH	
Oak SG or EH *					
Surcharge lighting with to	uch sensor		(-W96U)		
	W/D/H in cm: 96 / 53,7 / 34,8	W/D/H in cm:	De / 53,7 / 50,8	W/D/H in cm: S	16 / 53,7 / 68,8
Description	vanity unit 96/34, 1 drawer, stone accent	Vanity unit 96/50, 1 drawer, op	en compartment, stone accent	vanity unit 96/68, 2 d	rawers, stone accent
Item number	W96MA	W96	MFA	W96	MHA
Oak SG or EH *					
Surcharge lighting with to	uch sensor		(-W96U)		
Suitable drawer inserts	W/D/H in cm: 35 / 37,6 / 5,5	W/D/H in cm		W/D/H in cm:]
Description	Variable drawer insert 35/37 cm	Make-up ins	ert 19/38 cm	Make-up tray, v	vood 19/37 cm
Item number	BVL35	BS		BSS	

with 1 tap hole (available without tap hole on request) Description	W/D/H in cm: Furniture washbasin 97, counter	,	side, LH version	Furniture was)))))))))))))))))))	ral, LH version
Washbasin	Acrylic st	one white		Acrylic stone white	Glass v	vhite mat	Glass white
Item number	BW97EA			BW97EUK-AW-L		UK-GM-L	BW97EUK-GW-L
Surcharge Waste and ove (CLOU system with lever	erflow set with matching cover for pop-up waste)					(-U1)	
Surcharge Permanent wa	ste set with matching cover			(-P1)			
	W/D/H in cm: 96 / 53,7 / 34,8		W/D/H in cm:			W/D/H in cm: S	96 / 53,7 / 68,8
Description	Vanity unit 96/34, 1 drawer, LH versi	on	Vanity unit 96/50, 1 drawer, open compartment, LH version		Vanity unit 96/68, 2 drawers, LH version		
Item number	W96E-L		W96EF-L		W96EH-L		
Oak SG or EH *							
Surcharge lighting with to	uch sensor			(-W96U)			
	W/D/H in cm: 96 / 53,7 / 34,8			De / 53,7 / 50,8		W/D/H in cm: S	96 / 53,7 / 68,8
Description	vanity unit 96/34, 1 drawer, stone accent, L	H version	Vanity unit 96/50, 1 drav stone accen	ver, open compartment, t, LH version	vanity un	it 96/68, 2 drawers	s, stone accent, LH version
Item number	W96EA-L		W96E			W96E	HA-L
Oak SG or EH *							
Surcharge lighting with to	uch sensor			(-W96U)			
Suitable drawer inserts	W/D/H in cm: 19 / 37,6 / 5,5	W/D/	H in cm: 51 / 37,6 / 5,5	W/D/H in cm: 18,6 / 3	7/7	W/D	/H in cm: 18,6 / 37 / 7
Description	Vanity drawer insert 19/37 cm	Variable	e drawer insert 51/38 cm	Make-up insert 19/38	cm	Make-	up tray, wood 19/37 cm
Item number	BVL19		BVL51	BSE19			BSS19
						l	

with 1 tap hole (available without tap hole on request) Description	W/D/H in cm: Furniture washbasin 97, countert	,	ide, RH version	Furniture wash		© 	al, RH version
Washbasin	Acrylic st			Acrylic stone white		/hite mat	Glass white
Item number	BW97EA			BW97EUK-AW-R		JK-GM-R	BW97EUK-GW-R
Surcharge Waste and ove (CLOU system with lever	erflow set with matching cover for pop-up waste)					(-U1)	
Surcharge Permanent wa	ste set with matching cover			(-P1)			
	W/D/H in cm: 96 / 53,7 / 34,8		W/D/H in cm:	26 / 53,7 / 50,8		W/D/H in cm: 9	6 / 53,7 / 68,8
Description	Vanity unit 96/34, 1 drawer, RH versi	on	Vanity unit 96/50, 1 drawer, open compartment, RH version		Vanity unit 96/68, 2 drawers, RH version		
Item number	W96E-R		W96EF-R		W96EH-R		
Oak SG or EH *							
Surcharge lighting with to	uch sensor		(-W96U)				
	W/D/H in cm: 96 / 53,7 / 34,8		W/D/H in cm:			W/D/H in cm: 9	1 1 1 16 / 53,7 / 68,8
Description	vanity unit 96/34, 1 drawer, stone accent, R	H version	Vanity unit 96/50, 1 dra stone accen	wer, open compartment, t, RH version	vanity uni	t 96/68, 2 drawers	s, stone accent, RH version
Item number	W96EA-R		W96E	FA-R		W96E	HA-R
Oak SG or EH *							
Surcharge lighting with to	uch sensor			(-W96U)			
Suitable drawer inserts	W/D/H in cm: 19 / 37,6 / 5,5	W/D/	H in cm: 51 / 37,6 / 5,5	W/D/H in cm: 18,6 / 3	7 7	W/D/	/H in cm: 18,6 / 37 / 7
Description	Martin day and the 10/07 and	Variable	e drawer insert 51/38 cm	Make-up insert 19/38	cm	Make-	up tray, wood 19/37 cm
	Vanity drawer insert 19/37 cm	Valiable					
Item number	Vanity drawer insert 19/37 cm BVL19	Vanabi	BVL51	BSE19			BSS19

with 1 tap hole (available without tap hole on request) Description	W/D/H in cm: 129 / 55 / 12,6 Furniture washbasin 129, countertop basin on the	side, LH version	Furniture washba	W/D/H in cm: 129 / 55 / 13 asin 129, undermount basin on the	side, LH version
Washbasin	Acrylic stone white		Acrylic stone white	Glass white mat	Glass white
Item number	BW12EAK-AW-L		BW12EUK-AW-L	BW12EUK-GM-L	BW12EUK-GW-L
Surcharge Waste and ove (CLOU system with lever	orflow set with matching cover for pop-up waste)			(-U1)	
Surcharge Permanent wa	ste set with matching cover		(-P1)		
	W/D/H in cm: 128 / 53,7 / 34,8	W/D/H in cm: 1	28 / 53,7 / 50,8	W/D/H in cm: 12	28 / 53,7 / 68,8
Description	Vanity unit 128/34, 1 drawer, LH version	vanity unit 128/50, 1 drawer, o	pen compartment, LH version	Vanity unit 128/68, 2	drawers, LH version
Item number	W12E-L	W12	EF-L	W128	EH-L
Oak SG or EH *					
Surcharge lighting with to	uch sensor		(-W12U)		
	W/D/H in cm: 128 / 53,7 / 34,8		28 / 53,7 / 50,8	W/D/H in cm: 12	28 / 53,7 / 68,8
Description	W/D/H in cm: 128 / 53,7 / 34,8 vanity unit 128/34, 1 drawer, stone accent, LH version	W/D/H in cm: 1 Vanity unit 128/50, 1 dra stone acceni		W/D/H in cm: 12 vanity unit 128/68, 2 drawer	
Item number			wer, open compartment, , LH version		s, stone accent, LH version
Item number Oak SG or EH *	vanity unit 128/34, 1 drawer, stone accent, LH version W12EA-L	Vanity unit 128/50, 1 dra stone acceni	wer, open compartment, , LH version FA-L	vanity unit 128/68, 2 drawer	s, stone accent, LH version
Item number	vanity unit 128/34, 1 drawer, stone accent, LH version W12EA-L	Vanity unit 128/50, 1 dra stone acceni	wer, open compartment, , LH version	vanity unit 128/68, 2 drawer	s, stone accent, LH version
Item number Oak SG or EH *	vanity unit 128/34, 1 drawer, stone accent, LH version W12EA-L	Vanity unit 128/50, 1 dra stone accent W12E	wer, open compartment, , LH version (FA-L (-W12U)	vanity unit 128/68, 2 drawer	s, stone accent, LH version HA-L
Item number Oak SG or EH * Surcharge lighting with to Suitable	vanity unit 128/34, 1 drawer, stone accent, LH version W12EA-L uch sensor	Vanity unit 128/50, 1 dra stone accent W12E	wer, open compartment, , LH version FA-L (-W12U) 18,6 / 37 / 7	vanity unit 128/68, 2 drawer W12E	s, stone accent, LH version HA-L 18,6 / 37 / 7
Item number Oak SG or EH * Surcharge lighting with to Suitable drawer inserts	vanity unit 128/34, 1 drawer, stone accent, LH version W12EA-L uch sensor W/D/H in cm: 35 / 37,6 / 5,5	Vanity unit 128/50, 1 dra stone accent W12E	wer, open compartment, , LH version (-W12U) (-W12U) 18,6 / 37 / 7 art 19/38 cm	vanity unit 128/68, 2 drawer W12E	s, stone accent, LH version HA-L 18,6 / 37 / 7 vood 19/37 cm

with 1 tap hole (available without tap hole on request)	v //D/H in cm: 129 / 55 / 12,6			© 0 W/D/H in cm: 129 / 55 / 13	
Description	Furniture washbasin 129, countertop basin on the	side, RH version	Furniture washba	asin 129, undermount basin on the	side, RH version
Washbasin	Acrylic stone white		Acrylic stone white	Glass white mat	Glass white
Item number	BW12EAK-AW-R		BW12EUK-AW-R	BW12EUK-GM-R	BW12EUK-GW-R
Surcharge Waste and ove (CLOU system with lever	erflow set with matching cover for pop-up waste)			(-U1)	
Surcharge Permanent wa	ste set with matching cover		(-P1)		
	W/D/H in cm: 128 / 53,7 / 34,8	W/D/H in cm: 1	28 / 53,7 / 50,8	W/D/H in cm: 1	28 / 53,7 / 68,8
Description	Vanity unit 128/34, 1 drawer, RH version	vanity unit 128/50, 1 drawer, o	pen compartment, RH version	Vanity unit 128/68, 2	drawers, RH version
Item number	W12E-R	W12	EF-R	W12	EH-R
Oak SG or EH *					
Surcharge lighting with to	uch sensor	1	(-W12U)		
	W/D/H in cm: 128 / 53,7 / 34,8	W/D/H in cm: 1		W/D/H in cm: 1:	28 / 53,7 / 68,8
Description	vanity unit 128/34, 1 drawer, stone accent, RH version	Vanity unit 128/50, 1 dra stone accent	, RH version	vanity unit 128/68, 2 drawer	
Item number	W12EA-R	W12E	FA-R	W12E	HA-R
Oak SG or EH * Surcharge lighting with to	uch sonsor		(-W12U)		
			(-wizo)		
Suitable drawer inserts	W/D/H in cm: 35 / 37,6 / 5,5	W/D/H in cm		W/D/H in cm:	3
Description	Variable drawer insert 35/37 cm	Make-up ins	ert 19/38 cm	Make-up tray, v	vood 19/37 cm
Item number	BVL35	BSI	E19	BSS	519

with 1 tap hole (available without tap hole on request) Description	W/D/H in cm: 129 / 55 / 12,6 furniture washbasin 129, countertop b	asin	furni	v/D/H in cm: 129 / 55 / 13 ture washbasin 129, undermount b	asin
Washbasin	Acrylic stone white		Acrylic stone white	Glass white mat	Glass white
Item number	BW12MAK-AW		BW12MUK-AW	BW12MUK-GM	BW12MUK-GW
Surcharge Waste and ove (CLOU system with lever	erflow set with matching cover for pop-up waste)			(-U1)	
Surcharge Permanent wa	ste set with matching cover		(-P1)		
	W/D/H in cm: 128 / 53,7 / 34,8	W/D/H in cm: 1	28 / 53,7 / 50,8	W/D/H in cm: 1	28 / 53,7 / 68,8
Description	Vanity unit 128/34, 1 drawer	vanity unit 128/50, 1 drawer, open compartment		Vanity unit 128	/68, 2 drawers
Item number	W12M	W12	2MF	W12	MH
Oak SG or EH *					
Surcharge lighting with to	uch sensor		(-W12U)		
	W/D/H in cm: 128 / 53,7 / 34,8	W/D/H in cm: 1	28 / 53,7 / 50,8	W/D/H in cm: 1	28 / 53,7 / 68,8
Description	vanity unit 128/34, 1 drawer, stone accent	Vanity unit 128/50, 1 drawer, op	pen compartment, stone accent	vanity unit 128/68, 2 c	lrawers, stone accent
Item number	W12MA	W12	MFA	W12	MHA
Oak SG or EH *					
Surcharge lighting with to	uch sensor		(-W12U)		
Suitable drawer inserts	W/D/H in cm: 51 / 37,6 / 5,5	W/D/H in cm		W/D/H in cm:	18,6 / 37 / 7
Description	Variable drawer insert 51/38 cm	Make-up ins	ert 19/38 cm	Make-up tray, v	vood 19/37 cm
Item number	BVL51	BSI		BSS	
L		-			

with 2 tap holes (availa- ble without tap holes on request)	ریانی کی بالی کی بالی کی			© © © W/D/H in cm: 129 / 55 / 13	
Description	Double furniture washbasin 129, counterto	op basin	Double	urniture washbasin 129, undermou	int basin
Washbasin	Acrylic stone white		Acrylic stone white	Glass white mat	Glass white
Item number	BW12DAK-AW		BW12DUK-AW	BW12DUK-GM	BW12DUK-GW
Surcharge 2 waste and o (CLOU system with lever	verflow sets with matching cover for pop-up waste)			(-U2)	
2x permanent drain set w	ith matching cover		(-P2)		
	W/D/H in cm: 128 / 53,7 / 34,8	W/D/H in cm: 1	28 / 53,7 / 50,8	W/D/H in cm: 1	28 / 53,7 / 68,8
Description	Double washbasin cabinet 128/34, 1 drawer	Double vanity unit 128/50, 1	drawer, open compartment	double vanity unit	128/68, 2 drawers
Item number	W12D	W1:	2DF W12DH		
Oak SG or EH *					
Surcharge lighting with to	uch sensor		(-W12U)	-	
	W/D/H in cm: 128 / 53,7 / 34,8	W/D/H in cm: 1	28 / 53,7 / 50,8	W/D/H in cm: 1	28 / 53,7 / 68,8
Description	Double washbasin cabinet 128/34, 1 drawer, stone accent	double vanity unit 12 compartment,	8/50, 1 drawer, open stone accent	double vanity unit 128/68	, 2 drawers, stone accent
Item number	W12DA	W/12		W12	
Oak SG or EH *	ITTEDA	VV 12	DFA	VV 12	DHA
Surcharge lighting with to		W12		W12	DHA
		W12	(-W12U)		DHA
Suitable drawer inserts			(-W12U)	W/D/H in cm:	
Suitable	uch sensor		(-W12U)		18,6/37/7
Suitable drawer inserts	W/D/H in cm: 19 / 37,6 / 5,5	W/D/H in cm	(-W12U)	W/D/H in cm:	18,6 / 37 / 7 wood 19/37 cm

with 1 tap hole (available without tap hole on request) Description	W/D/H in cm: 161 / 55 / 12,6 furniture washbasin 161, countertop basin on the s		Furniture washba	° O W/D/H in cm: 161 / 55 / 13 sin 1610, undermount basin on the	 e side, LH version
Washbasin	Acrylic stone white		Acrylic stone white	Glass white mat	Glass white
Item number	BW16EAK-AW-L		BW16EUK-AW-L	BW16EUK-GM-L	BW16EUK-GW-L
Surcharge Waste and ove (CLOU system with lever	rflow set with matching cover for pop-up waste)			(-U1)	
Surcharge Permanent wa	ste set with matching cover		(-P1)		
	W/D/H in cm: 160 / 53,7 / 34,8	W/D/H in cm: 1	60 / 53,7 / 50,8	W/D/H in cm: 1	60 / 53,7 / 68,8
Description	Vanity unit 160/34, 2 drawers, LH version	vanity unit 160/50, 2 drawers, o	open compartment, LH version	Vanity unit 160/68, 4 drawers, LH version	
Item number	W16E-L	W16	EF-L	W16EH-L	
Oak SG or EH *					
Surcharge lighting with to	uch sensor		(-W16U)		
	W/D/H in cm: 160 / 53,7 / 34,8	W/D/H in cm: 1		W/D/H in cm: 1	60 / 53,7 / 68,8
Description	vanity unit 160/34, 2 drawers, stone accent, LH version	vanity unit 160/50 compartment, stone	, 2 drawers, open accent, LH version	vanity unit 160/68, 4 drawer	rs, stone accent, LH version
Item number	W16EA-L	W16E	FA-L	W16E	HA-L
Oak SG or EH *					
Surcharge lighting with to	uch sensor		(-W16U)		
Suitable drawer inserts	W/D/H in cm: 35 / 37,6 / 5,5	W/D/H in cm		W/D/H in cm	18,6 / 37 / 7
Description	Variable drawer insert 35/37 cm	Make-up ins	ert 19/38 cm	Make-up tray, v	wood 19/37 cm
Item number	BVL35	BSI	E19		S19

with 1 tap hole (available without tap hole on request) Description	W/D/H in cm: 161 / 55 / 12,6 furniture washbasin 161, countertop basin on the s	D side, RH version	- Furniture washba	W/D/H in cm: 161 / 55 / 13 sin 1610, undermount basin on the) side, RH version
Washbasin	Acrylic stone white		Acrylic stone white	Glass white mat	Glass white
Item number	BW16EAK-AW-R		BW16EUK-AW-R	BW16EUK-GM-R	BW16EUK-GW-R
Surcharge Waste and ove (CLOU system with lever	erflow set with matching cover for pop-up waste)			(-U1)	
Surcharge Permanent wa	ste set with matching cover		(-P1)		
	W/D/H in cm: 160 / 53,7 / 34,8	W/D/H in cm: 1	60 / 53,7 / 50,8	W/D/H in cm: 1	60 / 53,7 / 68,8
Description	Vanity unit 160/34, 2 drawers, RH version	vanity unit 160/50, 2 drawers, open compartment, RH version		Vanity unit 160/68, 4	drawers, RH version
Item number	W16E-R	W16	EF-R	W16	EH-R
Oak SG or EH *					
Surcharge lighting with to	uch sensor	1	(-W16U)	1	
	W/D/H in cm: 160 / 53,7 / 34,8	W/D/H in cm: 1	60 / 53,7 / 50,8	W/D/H in cm: 1	60 / 53,7 / 68,8
Description	vanity unit 160/34, 2 drawers, stone accent, RH version	vanity unit 160/50 compartment, stone	, 2 drawers, open accent, RH version	vanity unit 160/68, 4 drawer	s, stone accent, RH version
Item number	W16EA-R	W16E		W16E	HA-R
Oak SG or EH *					
Surcharge lighting with to	uch sensor	1	(-W16U)	1	
Suitable drawer inserts	W/D/H in cm: 35 / 37,6 / 5,5	W/D/H in cm		W/D/H in cm:	18,6/37/7
Description	Variable drawer insert 35/37 cm	Make-up ins	ert 19/38 cm	Make-up tray, v	vood 19/37 cm
Item number	BVL35	BS		BSS	

with 2 tap holes (availa- ble without tap holes on request)	W/D/H in cm:	,				© : 161 / 55 / 13	
Description	double furniture washbas		op basin		1	in 161, undermou	
Washbasin	Acrylic st			Acrylic stone white		/hite mat	Glass white
Item number	BW16D	AK-AW		BW16DUK-AW	BW16D	OUK-GM	BW16DUK-GW
Surcharge 2 waste and or (CLOU system with lever	verflow sets with matching cover for pop-up waste)					(-U2)	
2x permanent drain set w	ith matching cover			(-P2)			
	W/D/H in cm: 160 / 53,7 / 34,8		W/D/H in cm: 1	60 / 53,7 / 50,8		W/D/H in cm: 1	60 / 53,7 / 68,8
Description	Double vanity unit 160/34, 2 drawer	S	Double vanity unit 160/50, 2 drawers, open compartment		double vanity unit 160/68, 4 drawers		160/68, 4 drawers
Item number	W16D		W16DF		W16DH		6DH
Oak SG or EH *							
Surcharge lighting with to	uch sensor			(-W16U)			
	W/D/H in cm: 160 / 53,7 / 34,8]	W/D/H in cm: 1	60 / 53,7 / 50,8		W/D/H in cm: 1	60 / 53,7 / 68,8
Description	Double vanity unit 160/34, 2 drawers, ston	e accent	double vanity unit 16 compartment		double	vanity unit 160/68	, 4 drawers, stone accent
Item number	W16DA			DFA		W16	DHA
Oak SG or EH *							
Surcharge lighting with to	uch sensor			(-W16U)			
Suitable drawer inserts	W/D/H in cm: 19 / 37,6 / 5,5	W/D/	/H in cm: 51 / 37,6 / 5,5	W/D/H in cm: 18,6 / 3	717	W/D	VH in cm: 18,6 / 37 / 7
Description	Vanity drawer insert 19/37 cm	Variabl	e drawer insert 51/38 cm	Make-up insert 19/38	3 cm	Make-	up tray, wood 19/37 cm
Item number	BVL19		BVL51	BSE19			BSS19

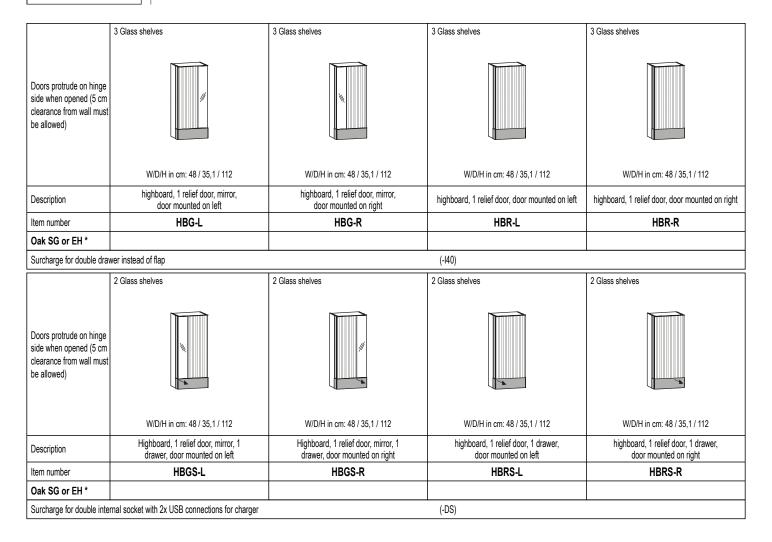
	<i>H</i>	11 H	ų ų	<i>II II</i>
	W/D/H in cm: 64 / 5,2 / 64	W/D/H in cm: 96 / 5,2 / 64	W/D/H in cm: 128 / 5,2 / 64	W/D/H in cm: 160 / 5,2 / 64
Description	Mirror 64/64, top-mounted light	mirror 96/64, surface mounted lamp	Mirror 128/64, surface mounted light	Mirror 160/64, surface mounted light
Item number	SP64AU	SP96AU	SP12AU	SP16AU
Oak SG or EH *				
Surcharge for washbasin	aera lighting (-W64)	(-W96)	(-W12)	(-W16)
	1 Middle side 2 adjustable glass shelves each 1 double internal socket	1 Middle side 2 adjustable glass shelves each 1 double internal socket	2 middle sides 2 adjustable glass shelves each 1 double internal socket	3 middle sides 2 adjustable glass shelves each 1 double internal socket
	11 11	11 11		
	W/D/H in cm: 64 / 16,2 / 64	W/D/H in cm: 96 / 16,2 / 64	W/D/H in cm: 128 / 16,2 / 64	W/D/H in cm: 160 / 16,2 / 64
Description	Mirror cabinet 64/64, 2-door, top-mounted light	mirror cabinet 96/64, 2-door, surface mounted lamp	mirror cabinet 128/64, 3-door, surface mounted lamp	mirror cabinet 160/64, 4-door, surface mounted lamp
Item number	SS64AU	SS96AU	SS12AU	SS16AU
Oak SG or EH *				
Surcharge for washbasin	aera lighting (-W64)	(-W96)	(-W12)	(-W16)
Surcharge makeup mirror			(-SP)	
	1 Middle side 2 adjustable glass shelves each 1 double internal socket	1 Middle side 2 adjustable glass shelves each 1 double internal socket	2 middle sides 2 adjustable glass shelves each	3 middle sides 2 adjustable glass shelves each
			1 double internal socket	1 double internal socket
Description	W/D/H in cm: 64 / 16,2 / 80 Mirror cabinet with shelf 64/80,	W/D/H in cm: 96 / 16,2 / 80 mirror cabinet with shelf 96/80,	W/D/H in cm: 128 / 16,2 / 80 Mirror cabinet with shelf 128/80,	W/D/H in cm: 160 / 16,2 / 80 Mirror cabinet with shelf 160/80,
Description	W/D/H in cm: 64 / 16,2 / 80 Mirror cabinet with shelf 64/80, 2-door, top-mounted light	W/D/H in cm: 96 / 16,2 / 80 mirror cabinet with shelf 96/80, 2-door, surface mounted lamp	W/D/H in cm: 128 / 16,2 / 80 Mirror cabinet with shelf 128/80, 3-door, surface mounted lamp	W/D/H in cm: 160 / 16,2 / 80 Mirror cabinet with shelf 160/80, 4-door, surface mounted lamp
Item number	W/D/H in cm: 64 / 16,2 / 80 Mirror cabinet with shelf 64/80,	W/D/H in cm: 96 / 16,2 / 80 mirror cabinet with shelf 96/80,	W/D/H in cm: 128 / 16,2 / 80 Mirror cabinet with shelf 128/80,	W/D/H in cm: 160 / 16,2 / 80 Mirror cabinet with shelf 160/80,
Item number Oak SG or EH *	W/D/H in cm: 64 / 16,2 / 80 Mirror cabinet with shelf 64/80, 2-door, top-mounted light SE64H	W/D/H in cm: 96 / 16,2 / 80 mirror cabinet with shelf 96/80, 2-door, surface mounted lamp SE96H	W/D/H in cm: 128 / 16,2 / 80 Mirror cabinet with shelf 128/80, 3-door, surface mounted lamp SE12H	W/D/H in cm: 160 / 16,2 / 80 Mirror cabinet with shelf 160/80, 4-door, surface mounted lamp SE16H
Item number Oak SG or EH * Surcharge for washbasin	W/D/H in cm: 64 / 16,2 / 80 Mirror cabinet with shelf 64/80, 2-door, top-mounted light SE64H aera lighting (-W64)	W/D/H in cm: 96 / 16,2 / 80 mirror cabinet with shelf 96/80, 2-door, surface mounted lamp	W/D/H in cm: 128 / 16,2 / 80 Mirror cabinet with shelf 128/80, 3-door, surface mounted lamp SE12H (-W12)	W/D/H in cm: 160 / 16,2 / 80 Mirror cabinet with shelf 160/80, 4-door, surface mounted lamp
Item number Oak SG or EH *	W/D/H in cm: 64 / 16,2 / 80 Mirror cabinet with shelf 64/80, 2-door, top-mounted light SE64H aera lighting (-W64)	W/D/H in cm: 96 / 16,2 / 80 mirror cabinet with shelf 96/80, 2-door, surface mounted lamp SE96H	W/D/H in cm: 128 / 16,2 / 80 Mirror cabinet with shelf 128/80, 3-door, surface mounted lamp SE12H	W/D/H in cm: 160 / 16,2 / 80 Mirror cabinet with shelf 160/80, 4-door, surface mounted lamp SE16H
Item number Oak SG or EH * Surcharge for washbasin	W/D/H in cm: 64 / 16,2 / 80 W/D/H in cm: 64 / 16,2 / 80 Mirror cabinet with shelf 64/80, 2-door, top-mounted light SE64H aera lighting (-W64) 	W/D/H in cm: 96 / 16,2 / 80 mirror cabinet with shelf 96/80, 2-door, surface mounted lamp SE96H (-W96) 1 Middle side 2 adjustable glass shelves each	W/D/H in cm: 128 / 16,2 / 80 W/D/H in cm: 128 / 16,2 / 80 Mirror cabinet with shelf 128/80, 3-door, surface mounted lamp SE12H (-W12) (-SP) 2 middle sides 2 adjustable glass shelves each	W/D/H in cm: 160 / 16,2 / 80 Mirror cabinet with shelf 160/80, 4-door, surface mounted lamp SE16H (-W16) 3 middle sides 2 adjustable glass shelves each
Item number Oak SG or EH * Surcharge for washbasin	W/D/H in cm: 64 / 16,2 / 80 Mirror cabinet with shelf 64/80, 2-door, top-mounted light SE64H aera lighting (-W64) 1 Middle side 2 adjustable glass shelves each 1 double internal socket W/D/H in cm: 64 / 16,2 / 80	W/D/H in cm: 96 / 16,2 / 80 mirror cabinet with shelf 96/80, 2-door, surface mounted lamp SE96H (-W96) 1 Middle side 2 adjustable glass shelves each 1 double internal socket W/D/H in cm: 96 / 16,2 / 80	W/D/H in cm: 128 / 16,2 / 80 Mirror cabinet with shelf 128/80, 3-door, surface mounted lamp SE12H (-W12) (-SP) 2 middle sides 2 adjustable glass shelves each 1 double internal socket W/D/H in cm: 128 / 16,2 / 80	W/D/H in cm: 160 / 16,2 / 80 Mirror cabinet with shelf 160/80, 4-door, surface mounted lamp SE16H (-W16) 3 middle sides 2 adjustable glass shelves each 1 double internal socket W/D/H in cm: 160 / 16,2 / 80
Item number Oak SG or EH * Surcharge for washbasin	W/D/H in cm: 64 / 16,2 / 80 Mirror cabinet with shelf 64/80, 2-door, top-mounted light SE64H aera lighting (-W64) 1 Middle side 2 adjustable glass shelves each 1 double internal socket W/D/H in cm: 64 / 16,2 / 80 mirror cabinet with shelf 64/80,	W/D/H in cm: 96 / 16,2 / 80 mirror cabinet with shelf 96/80, 2-door, surface mounted lamp SE96H (-W96) 1 Middle side 2 adjustable glass shelves each 1 double internal socket W/D/H in cm: 96 / 16,2 / 80 mirror cabinet with shelf 96/80,	W/D/H in cm: 128 / 16,2 / 80 W/D/H in cm: 128 / 16,2 / 80 Mirror cabinet with shelf 128/80, 3-door, surface mounted lamp SE12H (-W12) (-W12) (-W12) (-W12) (-W12) U/U/L in cm: 128 / 16,2 / 80 mirror cabinet with shelf 128/80,	W/D/H in cm: 160 / 16,2 / 80 W/D/H in cm: 160 / 16,2 / 80 Mirror cabinet with shelf 160/80, 4-door, surface mounted lamp SE16H (-W16) 3 middle sides 2 adjustable glass shelves each 1 double internal socket W/D/H in cm: 160 / 16,2 / 80 Mirror cabinet with shelf 160/80,
Item number Oak SG or EH * Surcharge for washbasin Surcharge makeup mirror	W/D/H in cm: 64 / 16,2 / 80 Mirror cabinet with shelf 64/80, 2-door, top-mounted light SE64H aera lighting (-W64) 1 Middle side 2 adjustable glass shelves each 1 double internal socket W/D/H in cm: 64 / 16,2 / 80	W/D/H in cm: 96 / 16,2 / 80 mirror cabinet with shelf 96/80, 2-door, surface mounted lamp SE96H (-W96) 1 Middle side 2 adjustable glass shelves each 1 double internal socket W/D/H in cm: 96 / 16,2 / 80	W/D/H in cm: 128 / 16,2 / 80 Mirror cabinet with shelf 128/80, 3-door, surface mounted lamp SE12H (-W12) (-SP) 2 middle sides 2 adjustable glass shelves each 1 double internal socket W/D/H in cm: 128 / 16,2 / 80	W/D/H in cm: 160 / 16,2 / 80 Mirror cabinet with shelf 160/80, 4-door, surface mounted lamp SE16H (-W16) 3 middle sides 2 adjustable glass shelves each 1 double internal socket W/D/H in cm: 160 / 16,2 / 80
Item number Oak SG or EH * Surcharge for washbasin Surcharge makeup mirror Description	W/D/H in cm: 64 / 16,2 / 80 Mirror cabinet with shelf 64/80, 2-door, top-mounted light SE64H aera lighting (-W64) 1 Middle side 2 adjustable glass shelves each 1 double internal socket W/D/H in cm: 64 / 16,2 / 80 mirror cabinet with shelf 64/80, 2-door,mounted light, stone accent	W/D/H in cm: 96 / 16,2 / 80 mirror cabinet with shelf 96/80, 2-door, surface mounted lamp SE96H (-W96) 1 Middle side 2 adjustable glass shelves each 1 double internal socket W/D/H in cm: 96 / 16,2 / 80 mirror cabinet with shelf 96/80, 2-door,mounted light, stone accent	W/D/H in cm: 128 / 16,2 / 80 W/D/H in cm: 128 / 16,2 / 80 Mirror cabinet with shelf 128/80, 3-door, surface mounted lamp SE12H (-W12) (-W12) (-W12) (-W12) (-SP) 2 middle sides 2 adjustable glass shelves each 1 double internal socket W/D/H in cm: 128 / 16,2 / 80 mirror cabinet with shelf 128/80, 3-door,mounted light, stone accent	W/D/H in cm: 160 / 16,2 / 80 Mirror cabinet with shelf 160/80, 4-door, surface mounted lamp SE16H (-W16) 3 middle sides 2 adjustable glass shelves each 1 double internal socket W/D/H in cm: 160 / 16,2 / 80 Mirror cabinet with shelf 160/80, 4-door, surface mounted lamp
Item number Oak SG or EH * Surcharge for washbasin Surcharge makeup mirror Description Item number	W/D/H in cm: 64 / 16,2 / 80 Mirror cabinet with shelf 64/80, 2-door, top-mounted light SE64H aera lighting (-W64) 1 Middle side 2 adjustable glass shelves each 1 double internal socket W/D/H in cm: 64 / 16,2 / 80 Mirror cabinet with shelf 64/80, 2-door,mounted light, stone accent SE64	W/D/H in cm: 96 / 16,2 / 80 mirror cabinet with shelf 96/80, 2-door, surface mounted lamp SE96H (-W96) 1 Middle side 2 adjustable glass shelves each 1 double internal socket W/D/H in cm: 96 / 16,2 / 80 mirror cabinet with shelf 96/80, 2-door,mounted light, stone accent	W/D/H in cm: 128 / 16,2 / 80 W/D/H in cm: 128 / 16,2 / 80 Mirror cabinet with shelf 128/80, 3-door, surface mounted lamp SE12H (-W12) (-W12) (-W12) (-W12) (-SP) 2 middle sides 2 adjustable glass shelves each 1 double internal socket W/D/H in cm: 128 / 16,2 / 80 mirror cabinet with shelf 128/80, 3-door,mounted light, stone accent	W/D/H in cm: 160 / 16,2 / 80 Mirror cabinet with shelf 160/80, 4-door, surface mounted lamp SE16H (-W16) 3 middle sides 2 adjustable glass shelves each 1 double internal socket W/D/H in cm: 160 / 16,2 / 80 Mirror cabinet with shelf 160/80, 4-door, surface mounted lamp



Mirror cabinets

	2 adjustable glass shelves each 1 double internal socket	2 adjustable glass shelves each 1 double internal socket	2 adjus	Centre panel stable glass shelves each ble internal socket		Right 1 Centre p 2 adjustable gla 1 double interna	ss shelves each
				# #			
	W/D/H in cm: 96 / 16,2 / 80	W/D/H in cm: 96 / 16,2 / 80		W/D/H in cm: 128 / 16,	2/80	W/D/I	H in cm: 128 / 16,2 / 80
Description	mirror cabinet 96/80, one-sided shelf, built-on, stone accent, LH version	mirror cabinet 96/80, one-sided shelf, built-on, stone accent, RH version		Mirror cabinet 128/80, she mounted light, stone acce			binet 128/80, shelf on one light, stone accent, RH version
Item number	SG96E-L	SG96E-R	0100	SG12E-L		oldo,inoditiou	SG12E-R
Oak SG or EH *							
Surcharge for washbasin	aera lighting (-W96)	(-W96)		(-W12	2)		(-W12)
Surcharge makeup mirror			(-SF)			
	2 adjustable glass shelves each 1 double internal socket	2 middle sides 2 adjustable glass shelves each 1 double internal socket					
	W/D/H in cm: 128 / 16,2 / 80	W/D/H in cm: 160 / 16,2 / 80					
Description	Mirrored cabinet 128/80, center shelf,mounted light, stone accent	mirror cabinet 160/80, center shelf, built-on, stone accent					
Item number	SG12M	SG16M	-				
Oak SG or EH *							
Surcharge for washbasin	aera lighting (-W12)	(-W16)					
Surcharge makeup mirror		(-SP)					
	2 adjustable glass shelves each 1 double internal socket	2 adjustable glass shelves each 1 double internal socket	2 adjus	Centre panel stable glass shelves each ble internal socket		Right 1 Centre p 2 adjustable gla 1 double interna	ss shelves each
	W/D/H in cm: 96 / 16,2 / 80	W/D/H in cm: 96 / 16,2 / 80		W/D/H in cm: 128 / 16,			H in cm: 128 / 16,2 / 80
Description	mirror cabinet with one-sided shelf 96/80, surface mounted lamp, LH version	mirror cabinet with one-sided shelf 96/80, surface mounted lamp, RH version	Mirro	or cabinet with shelf on on surface mounted lamp, LI		Mirror cabinet with shelf on one side 128/80, surface mounted lamp, RH version	
Item number	SG96EH-L	SG96EH-R		SG12EH-L			SG12EH-R
Oak SG or EH *							
Surcharge for washbasin	aera lighting (-W96)	(-W96)		(-W12	2)		(-W12)
Surcharge makeup mirror			(-SF	^o)			
	2 adjustable glass shelves each 1 double internal socket	2 middle sides 2 adjustable glass shelves each 1 double internal socket			Suitable for mirr	or cabinets	Suitable for mirror cabinets
	W/D/H in cm: 128 / 16,2 / 80	W/D/H in cm: 160 / 16,2 / 80					
Description	Mirror cabinet with central shelf 128/80, surface mounted lamp	mirror cabinet with central shelf 160/80, surface mounted lamp	1				
Item number	SG12MH	SG16MH			W/D/H in cr	n: 28 / 11 / 7	W/D/H in cm: 28 / 11 / 7
Oak SG or EH *			1	Description	Make-up ins	ert 28/11 cm	Make-up tray, wood 28/11 cm
Surcharge for washbasin	aera lighting (-W12)	(-W16)]	Item number	BS	E28	BSS28
Surcharge makeup mirror		(-SP)	1				

Highboards



Vlineos

Tall units

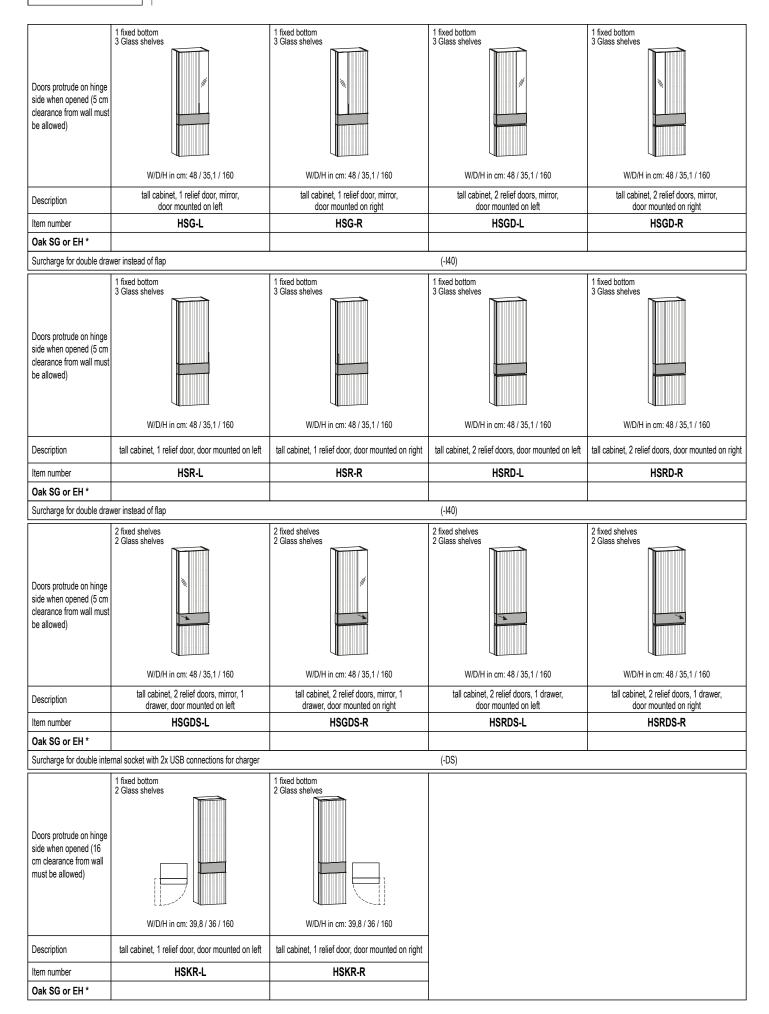


Image: space of the space o		Mobile, with 4 casters. With removable internal linen bag.	glass cor adjustab	mpartments and tow le	vel holder						
Decipion tem numberLaurdy Case 40 consistent 20 constraint 20 gene constraint 20 constraint 20 gene tem numberIssue shaft or unique tem numberIssue shaft or unique 						+					•
compton operation to many out of the constraint of the cons		W/D/H in cm: 49 / 46 / 60	W/D	/H in cm: 31,2 / 33,9	9 / 160	W/D/H in cm	: 30 / 20 / 2,6	W/D/	H in cm: 0,4 / 30 / 9	9,15	W/D/H in cm: 20 / 13 / 24
Internation BMV-0 WP0-1 BGF31 BMH31 SSP QR S Gr EP1 I I I I I I I Pointy will halves with tigh statistics with tigh statistics with tigh statistics with tigh statistics I I I I I I Nuc. bial xoding space // for thing V/DHI on: 61/15/13 W/DHI on: 51/15/13 W/DHI on: 51/15/13 W/DHI on: 12/145/13 W/DHI on: 10/145/13 Data for thing V/DHI on: 61/15/13 W/DHI on: 51/15/13 W/DHI on: 12/145/13 W/DHI on: 10/145/13 Out So of EP1 V/DHI on: 51/15/13 W/DHI on: 51/15/13 W/DHI on: 10/145/13 W/DHI on: 10/145/13 Out So of EP1 V/DHI on: 51/15/13 W/DHI on: 51/15/13 W/DHI on: 12/145/13 W/DHI on: 10/145/13 Out So of EP1 V/DHI on: 51/15/13 V/DHI on: 51/15/13 W/DHI on: 10/145/13 W/DHI on: 10/145/13 Out So of EP1 V/DHI on: 51/15/13 V/DHI on: 51/15/13 V/DHI on: 12/145/13 W/DHI on: 10/145/13 Out So of EP1 V/DHI on: 51/15/13 V/DHI on: 51/15/13 V/DHI on: 10/145/13 W/DHI on: 10/145/13 Decipion Sofae monted juig ood 4:: 50 or 21 min V/DHI on: 51/15/13 V/DHI on: 51/15/13 V/DHI on: 51/15/13 Decipion Sofae monted juig ood 4:: 00 or 21 min V/DHI on: 5	Description	Laundry Cube 49	cor	wall panel, 2 glass	s I rails	1 glass shelf	for wall panel	1 tov	vel rack for wall pa	nel	Make-up mirror
Prodrig well statuke and dp- of filling opport/10 lg WDH in om: 64 / 45 / 3.9 WDH in om: 12 / 14.5 / 3.9 WDH in om: 160 / 14.5 / 3.9 Description WBH em: 64 / 45 / 3.9 WDH in om: 62 / 45 / 3.9 WDH in om: 160 / 45 / 3.9 WDH in om: 160 / 45 / 3.9 Description WBH em: 64 / 45 / 3.9 WDH in om: 62 / 45 / 3.9 WDH in om: 160 / 45 / 3.9 WDH in om: 160 / 45 / 3.9 Description WBH staf 64 / 5 om WBH staf 12 / 31 / 5 om WBH staf 12 / 31 / 5 om WBH staf 12 / 31 / 5 om Schule (artifyed power state): 18 of a or me for staf staf 5 / 5 / 14 / 5 / 3 WDH in om: 62 / 48 / 5 / 3 WDH in om: 160 / 45 / 3.9 WDH in om: 160 / 45 / 3.9 Description Schule (artifyed power state): 18 / 6 / 9 / 2.9 WDH in om: 61 / 48 / 2.5 WDH in om: 61 / 48 / 2.5 WDH in om: 61 / 48 / 2.5 Description Suffice mounted plug societ: woment on table than under BHH 49 BHH 4	Item number	BW49				BG	F31		BMH31		SSP
which on fining (append) 10 kg WDH in on: 84 / 45 / 3.3 WDH in on: 86 / 45 / 3.3 WDH in on: 160 / 45 / 3.3 WDH in on: 160 / 45 / 3.3 Description 1000 Hin on: 84 / 45 / 3.3 WDH in on: 86 / 45 / 3.3 WDH in on: 160 / 45 / 3.3 WDH in on: 160 / 45 / 3.3 Description 1000 Hin on: 84 / 45 / 3.3 WDH in on: 86 / 45 / 3.3 WDH in on: 160 / 45 / 3.3 WDH in on: 160 / 45 / 3.3 Description 1000 Hin on: 84 / 45 / 3.3 WDH in on: 86 / 45 / 3.3 WDH in on: 160 / 45 / 3.3 WDH in on: 160 / 45 / 3.3 Description 1000 Hin on: 84 / 45 / 3.3 WDH in on: 86 / 45 / 3.3 WDH in on: 160 / 45 / 3.3 WDH in on: 160 / 45 / 3.3 Description Softwa commiting in this cover sign on party to the sig	Oak SG or EH *										
Description Weil shelf 66/15 cm Weil shelf 28/15 cm Weil shelf 428/15 cm Weil shelf 428/15 cm Description BWS64 BWS96 BWS12 BWS16 Ock SG or EH* (correction Edge and public power socket in silver gap to socket in socket with Schule (order due to def for vanit) unit cabinet for vanit) unit cabinet for vanity uni	with clip-on fitting Max. total loading			Ę						U	
Item number BWS64 BWS96 BWS12 BWS16 Oak SG or EH* <td< th=""><th></th><th>W/D/H in cm: 64 / 14,5 / 3,9</th><th></th><th>W/D/H</th><th>in cm: 96 / 1</th><th>14,5 / 3,9</th><th>W/D/H in</th><th>cm: 128 / 14</th><th>4,5 / 3,9</th><th>W</th><th>D/H in cm: 160 / 14,5 / 3,9</th></td<>		W/D/H in cm: 64 / 14,5 / 3,9		W/D/H	in cm: 96 / 1	14,5 / 3,9	W/D/H in	cm: 128 / 14	4,5 / 3,9	W	D/H in cm: 160 / 14,5 / 3,9
Oak SG or EH* Image: Constraint of the sector of the	Description	Wall shelf 64/15 cm		Wa	all shelf 96/1	5 cm	Walls	shelf 128/15	cm		Wall shelf 160/15 cm
Schule (eartheil) power socket in silver gray for connection 190 m conneconection 190 m connection 190 m connection 190 m conne	Item number	BWS64			BWS96			BWS12		BWS16	
Image: heat of the cut of t	Oak SG or EH *										
Item number BST1 BHH49 Item number Item number BLBS Iden number GA GA GA GA GA (per m²) Iden number only suitable for acrylic stone and glass washbasins So reft* (per m²) (per m²) Iden number Connection 1 1/4-inch only suitable for acrylic stone and glass washbasins So reft* (per m²) (per m²) Ident number So reft* So reft* (per m²) (per m²) (per m²) Ident number So reft* (per m²) (per m²) (per m²) (per m²) Ident number only suitable for acrylic stone and glass washbasins So reft* (per m²) (per m²) Description Connection 1 1/4-inch only suitable for built-under basin (per m²) (per m²) (per m²) Description Connection 1 1/4-inch only suitable for built-under basin (per m²) (per m²) (per m²) Description Connection 1 1/4-inch only suitable for built-under basin (per m²) (per m²) (per m²) Cover Acrylic stone white Glass white mat Glass white Acrylic stone white mat Glass white		Schuko (earthed) power socket in silve screw-mounting to flap cover. 190 cm o lead with Schuko (earthed) angled plug	r grey for onnection			49 / 2,5		at a lat edge n agains	er date, the cut nust be protected t the penetration of	Max. length 2 max. width 1 Material thick	252 cm 10 cm sness: 14, 20 or 23 mm
Image: Conception 11/4-inch only suitable for acrylic stone and glass washbasinsCLOU system with lever (for por-up waste set) connection 11/4-inch only suitable for acrylic stone and glass washbasinsCLOU system with lever (for por-up waste set) connection 11/4-inch only suitable for built-under basin only suitable for built-under basinCLOU system with lever (for por-up waste set) connection 11/4-inch only suitable for built-under basin only suitable for built-under basin only suitable for built-under basinClou system with lever (for por-up waste set) connection 11/4-inch only suitable for built-under basin only suitable for built-under basin suitable for built-under basinClou system with lever (for por-up waste set) connection 11/4-inch only suitable for built-under basin suitable for built-under basin suitable for built-under basinClou system with lever (for por-up waste set) connection 11/4-inch only suitable for built-under basin suitable for built-under basin suitable for built-under basinClou system with lever (for por-up waste set) connection 11/4-inch only suitable for built-under basin suitable for built-u	Description	Surface mounted plug socket w. conne	ction cable	Hand towel h	older for var	nity unit cabinet		Descri	ption	Filler	panel, both sides veneered
Connection 1 1/4-inch CLOU system with lever (for pop-up waste set) only suitable for acrylic stone and glass washbasins CLOU system with lever (for pop-up waste set) only suitable for acrylic stone and glass washbasins Image: Cloup set set) Description Surcharge Permanent waste set Cover Acrylic stone white Glass white mat Glass white Glass white Acrylic stone white Glass white	Item number	BST1			BHH49			Item ni	umber		BLBS
only suitable for acrylic stone and glass washbasinsConnection 1 1/4-inch only suitable for built-under basinSuitable for acrylic stone and glass washbasinsSuitable for built-under basinSuitable for built-under basinSuitable for built-under basinDescriptionSurcharge Permanent waste setSurcharge Vermanent waste setCoverAcrylic stone whiteGlass white matGlass whiteGlass white matGlass whiteAcrylic stone whiteGlass white mat								Oak S	G or EH *		(per m ²)
Cover Acrylic stone white Glass white mat Glass white Acrylic stone white Glass white mat Glass white			ss washba	sins			Connection 1 1/4-in	ch			
	Description	Surc	harge Pern	nanent waste set					Surcharge Waste	and overflow	set
Item number BAPA-AW BAPA-GM BAPA-GW BAUA-AW BAUA-GM BAUA-GW	Cover								-		
	Item number	BAPA-AW	BAP	A-GM	BA	APA-GW	BAUA-A	W	BAU	A-GM	BAUA-GW

Vlineos

Suggestions 97 cm

Suggestion (illustrated)		y unit 96/50, 1 drawer, open compartment,		1x W96E-L		6/34, 1 drawer, LH version	
consisting of:		ture washbasin 97, countertop basin on th		1x BW97EUK-L		ishbasin 97, undermount basin, late	eral, LH version
	1x SG96E-L mirro	r cabinet 96/80, one-sided shelf, built-on,	stone accent, LH version	1x SP96AU	mirror 96/64	, surface mounted lamp	
						4. 14	
with 4 too bole (available							
with 1 tap hole (available without tap hole on							
request)							
	Accessories page 6			Accessories page 6			
	Accessories page 6			Accessories page 6			
Description		Suggestion 21				Suggestion 24	
Washbasin		Acrylic stone white		Acrylic stone	white	Glass white mat	Glass white
Item number		B21-AW-L		B24-AW		B24-GM-L	B24-GW-L
		B21-AW-L		DZ4-AV	-L	D24-GIVI-L	D24-GW-L
Oak SG or EH *							
Surcharge for Permanent	waste set	(-P1)				(-P1)	
Surcharge for waste and o	overflow system					(-U1)	
Surcharge for washbasin	,	(-W96)				(-W96)	
Surcharge lighting with to		(-W96U)				(-W96U)	
Surcharge makeup mirror		(-SP)					
	1. MOGME					6/04 1 deputer -t	
Suggestion (illustrated)		y unit 96/50, 1 drawer, open compartment	I	1x W96EA-L 1x BW97EAK-L		6/34, 1 drawer, stone accent, LH ve shbasin 97, countertop basin on th	
consisting of:		ure washbasin 97, undermount basin r cabinet with shelf 96/80, 2-door,mounted	light stopp accont	1x SG96E-L		et 96/80, one-sided shelf, built-on, s	
	1X 3E90 111110		a light, stone accent	1X 3G90E-L	THITOI Cabine		
						N FOUL	
with 1 tap hole (available							
without tap hole on							
request)							
						$\overline{\mathbf{O}}$	
	Accessories page 5			Accessories page 6			
Description		Suggestion 27				Suggestion 30	
Description	Also Prostana - Etta	Suggestion 27	Oleve hile			Suggestion 30	
Washbasin	Acrylic stone white	Glass white mat	Glass white			Acrylic stone white	
Washbasin Item number	Acrylic stone white B27-AW		Glass white B27-GW				
Washbasin	,	Glass white mat				Acrylic stone white	
Washbasin Item number Oak SG or EH *	B27-AW	Glass white mat B27-GM				Acrylic stone white B30-AW-L	
Washbasin Item number Oak SG or EH * Surcharge for Permanent	B27-AW waste set	Glass white mat B27-GM (-P1)				Acrylic stone white	
Washbasin Item number Oak SG or EH * Surcharge for Permanent Surcharge for waste and o	B27-AW waste set overflow system	Glass white mat B27-GM (-P1) (-U1)				Acrylic stone white B30-AW-L (-P1) 	
Washbasin Item number Oak SG or EH * Surcharge for Permanent Surcharge for waste and o Surcharge for washbasin	B27-AW waste set overflow system aera lighting	Glass white mat B27-GM (-P1) (-U1) (-W96)				Acrylic stone white B30-AW-L (-P1) (-W96)	
Washbasin Item number Oak SG or EH * Surcharge for Permanent Surcharge for waste and o Surcharge for washbasin Surcharge lighting with too	B27-AW waste set overflow system aera lighting uch sensor	Glass white mat B27-GM (-P1) (-U1) (-W96) (-W96U)				Acrylic stone white B30-AW-L (-P1) (-W96) (-W96U)	
Washbasin Item number Oak SG or EH * Surcharge for Permanent Surcharge for waste and o Surcharge for washbasin	B27-AW waste set overflow system aera lighting uch sensor	Glass white mat B27-GM (-P1) (-U1) (-W96)				Acrylic stone white B30-AW-L (-P1) (-W96)	
Washbasin Item number Oak SG or EH * Surcharge for Permanent Surcharge for waste and o Surcharge for washbasin Surcharge lighting with too Surcharge makeup mirror	B27-AW waste set overflow system aera lighting uch sensor	Glass white mat B27-GM (-P1) (-U1) (-W96) (-W96U) (-SP)				Acrylic stone white B30-AW-L (-P1) (-W96) (-W96U) (-SP)	
Washbasin Item number Oak SG or EH * Surcharge for Permanent Surcharge for waste and of Surcharge ighting with to Surcharge makeup mirror Suggestion (illustrated)	B27-AW waste set overflow system aera lighting uch sensor 1x W96MHA vanit	Glass white mat B27-GM (-P1) (-U1) (-W96) (-W96U) (-SP) y unit 96/68, 2 drawers, stone accent		1x W96MA		Acrylic stone white B30-AW-L (-P1) (-W96) (-W96U) (-SP) 6/34, 1 drawer, stone accent	
Washbasin Item number Oak SG or EH * Surcharge for Permanent Surcharge for waste and o Surcharge for washbasin Surcharge lighting with too Surcharge makeup mirror	B27-AW waste set overflow system aera lighting uch sensor 1x W96MHA vanit 1x BW97MUK fumit	Glass white mat B27-GM (-P1) (-U1) (-U1) (-W96) (-W96U) (-SP) y unit 96/68, 2 drawers, stone accent ure washbasin 97, undermount basin	B27-GW	1x W96MA 1x BW97MUK	furniture was	Acrylic stone white B30-AW-L (-P1) (-W96) (-W96U) (-SP) 6/34, 1 drawer, stone accent shbasin 97, undermount basin	
Washbasin Item number Oak SG or EH * Surcharge for Permanent Surcharge for waste and of Surcharge ighting with to Surcharge makeup mirror Suggestion (illustrated)	B27-AW waste set overflow system aera lighting uch sensor 1x W96MHA vanit 1x BW97MUK fumit	Glass white mat B27-GM (-P1) (-U1) (-W96) (-W96U) (-SP) y unit 96/68, 2 drawers, stone accent	B27-GW	1x W96MA	furniture was	Acrylic stone white B30-AW-L (-P1) (-W96) (-W96U) (-SP) 6/34, 1 drawer, stone accent	amp
Washbasin Item number Oak SG or EH * Surcharge for Permanent Surcharge for waste and of Surcharge ighting with to Surcharge makeup mirror Suggestion (illustrated)	B27-AW waste set overflow system aera lighting uch sensor 1x W96MHA vanit 1x BW97MUK fumit	Glass white mat B27-GM (-P1) (-U1) (-U1) (-W96) (-W96U) (-SP) y unit 96/68, 2 drawers, stone accent ure washbasin 97, undermount basin	B27-GW	1x W96MA 1x BW97MUK	furniture was	Acrylic stone white B30-AW-L (-P1) (-W96) (-W96U) (-SP) 6/34, 1 drawer, stone accent shbasin 97, undermount basin	amp
Washbasin Item number Oak SG or EH * Surcharge for Permanent Surcharge for waste and of Surcharge ighting with to Surcharge makeup mirror Suggestion (illustrated)	B27-AW waste set overflow system aera lighting uch sensor 1x W96MHA vanit 1x BW97MUK fumit	Glass white mat B27-GM (-P1) (-U1) (-U1) (-W96) (-W96U) (-SP) y unit 96/68, 2 drawers, stone accent ure washbasin 97, undermount basin	B27-GW	1x W96MA 1x BW97MUK	furniture was	Acrylic stone white B30-AW-L (-P1) (-W96) (-W96U) (-SP) 6/34, 1 drawer, stone accent shbasin 97, undermount basin	amp
Washbasin Item number Oak SG or EH * Surcharge for Permanent Surcharge for waste and of Surcharge ighting with to Surcharge makeup mirror Suggestion (illustrated)	B27-AW waste set overflow system aera lighting uch sensor 1x W96MHA vanit 1x BW97MUK fumit	Glass white mat B27-GM (-P1) (-U1) (-U1) (-W96) (-W96U) (-SP) y unit 96/68, 2 drawers, stone accent ure washbasin 97, undermount basin	B27-GW	1x W96MA 1x BW97MUK	furniture was	Acrylic stone white B30-AW-L (-P1) (-W96) (-W96U) (-SP) 6/34, 1 drawer, stone accent shbasin 97, undermount basin	amp
Washbasin Item number Oak SG or EH * Surcharge for Permanent Surcharge for waste and of Surcharge ighting with to Surcharge makeup mirror Suggestion (illustrated)	B27-AW waste set overflow system aera lighting uch sensor 1x W96MHA vanit 1x BW97MUK fumit	Glass white mat B27-GM (-P1) (-U1) (-U1) (-W96) (-W96U) (-SP) y unit 96/68, 2 drawers, stone accent ure washbasin 97, undermount basin	B27-GW	1x W96MA 1x BW97MUK	furniture was	Acrylic stone white B30-AW-L (-P1) (-W96) (-W96U) (-SP) 6/34, 1 drawer, stone accent shbasin 97, undermount basin	amp
Washbasin Item number Oak SG or EH * Surcharge for Permanent Surcharge for waste and o Surcharge for washbasin Surcharge lighting with too Surcharge makeup mirror Suggestion (illustrated) consisting of:	B27-AW waste set overflow system aera lighting uch sensor 1x W96MHA vanit 1x BW97MUK fumit	Glass white mat B27-GM (-P1) (-U1) (-U1) (-W96) (-W96U) (-SP) y unit 96/68, 2 drawers, stone accent ure washbasin 97, undermount basin	B27-GW	1x W96MA 1x BW97MUK	furniture was	Acrylic stone white B30-AW-L (-P1) (-W96) (-W96U) (-SP) 6/34, 1 drawer, stone accent shbasin 97, undermount basin	amp
Washbasin Item number Oak SG or EH * Surcharge for Permanent Surcharge for waste and or Surcharge lighting with to Surcharge makeup mirror Suggestion (illustrated) consisting of: with 1 tap hole (available with 1 tap hole on	B27-AW waste set overflow system aera lighting uch sensor 1x W96MHA vanit 1x BW97MUK fumit	Glass white mat B27-GM (-P1) (-U1) (-U1) (-W96) (-W96U) (-SP) y unit 96/68, 2 drawers, stone accent ure washbasin 97, undermount basin	B27-GW	1x W96MA 1x BW97MUK	furniture was	Acrylic stone white B30-AW-L (-P1) (-W96) (-W96U) (-SP) 6/34, 1 drawer, stone accent shbasin 97, undermount basin	amp
Washbasin Item number Oak SG or EH * Surcharge for Permanent Surcharge for waste and o Surcharge for washbasin Surcharge lighting with too Surcharge makeup mirror Suggestion (illustrated) consisting of:	B27-AW waste set overflow system aera lighting uch sensor 1x W96MHA vanit 1x BW97MUK fumit	Glass white mat B27-GM (-P1) (-U1) (-U1) (-W96) (-W96U) (-SP) y unit 96/68, 2 drawers, stone accent ure washbasin 97, undermount basin	B27-GW	1x W96MA 1x BW97MUK	furniture was	Acrylic stone white B30-AW-L (-P1) (-W96) (-W96U) (-SP) 6/34, 1 drawer, stone accent shbasin 97, undermount basin	amp
Washbasin Item number Oak SG or EH * Surcharge for Permanent Surcharge for waste and or Surcharge lighting with to Surcharge makeup mirror Suggestion (illustrated) consisting of: with 1 tap hole (available with 1 tap hole on	B27-AW waste set overflow system aera lighting uch sensor 1x W96MHA vanit 1x BW97MUK fumit	Glass white mat B27-GM (-P1) (-U1) (-U1) (-W96) (-W96U) (-SP) y unit 96/68, 2 drawers, stone accent ure washbasin 97, undermount basin	B27-GW	1x W96MA 1x BW97MUK	furniture was	Acrylic stone white B30-AW-L (-P1) (-W96) (-W96U) (-SP) 6/34, 1 drawer, stone accent shbasin 97, undermount basin	amp
Washbasin Item number Oak SG or EH * Surcharge for Permanent Surcharge for waste and or Surcharge lighting with to Surcharge makeup mirror Suggestion (illustrated) consisting of: with 1 tap hole (available with 1 tap hole on	B27-AW waste set overflow system aera lighting uch sensor 1x W96MHA vanit 1x BW97MUK fumit	Glass white mat B27-GM (-P1) (-U1) (-U1) (-W96) (-W96U) (-SP) y unit 96/68, 2 drawers, stone accent ure washbasin 97, undermount basin	B27-GW	1x W96MA 1x BW97MUK	furniture was	Acrylic stone white B30-AW-L (-P1) (-W96) (-W96U) (-SP) 6/34, 1 drawer, stone accent shbasin 97, undermount basin	amp
Washbasin Item number Oak SG or EH * Surcharge for Permanent Surcharge for waste and or Surcharge lighting with to Surcharge makeup mirror Suggestion (illustrated) consisting of: with 1 tap hole (available with 1 tap hole on	B27-AW waste set overflow system aera lighting uch sensor 1x W96MHA vanit 1x BW97MUK fumit	Glass white mat B27-GM (-P1) (-U1) (-U1) (-W96) (-W96U) (-SP) y unit 96/68, 2 drawers, stone accent ure washbasin 97, undermount basin	B27-GW	1x W96MA 1x BW97MUK	furniture was	Acrylic stone white B30-AW-L (-P1) (-W96) (-W96U) (-SP) 6/34, 1 drawer, stone accent shbasin 97, undermount basin	amp
Washbasin Item number Oak SG or EH * Surcharge for Permanent Surcharge for waste and or Surcharge lighting with to Surcharge makeup mirror Suggestion (illustrated) consisting of: with 1 tap hole (available with 1 tap hole on	B27-AW waste set overflow system aera lighting uch sensor 1x W96MHA vanit 1x BW97MUK fumit	Glass white mat B27-GM (-P1) (-U1) (-U1) (-W96) (-W96U) (-SP) y unit 96/68, 2 drawers, stone accent ure washbasin 97, undermount basin	B27-GW	1x W96MA 1x BW97MUK	furniture was	Acrylic stone white B30-AW-L (-P1) (-W96) (-W96U) (-SP) 6/34, 1 drawer, stone accent shbasin 97, undermount basin	amp
Washbasin Item number Oak SG or EH * Surcharge for Permanent Surcharge for waste and o Surcharge for washbasin Surcharge lighting with too Surcharge makeup mirror Suggestion (illustrated) consisting of: with 1 tap hole (available without tap hole on request)	B27-AW waste set overflow system aera lighting uch sensor 1x W96MHA vanit 1x BW97MUK furnit 1x SE96 mirro	Glass white mat B27-GM (-P1) (-U1) (-W96) (-W96U) (-W96U) (-SP) y unit 96/68, 2 drawers, stone accent ure washbasin 97, undermount basin r cabinet with shelf 96/80, 2-door,mounted	B27-GW	1x W96MA 1x BW97MUK 1x SS96AU	furniture was	Acrylic stone white B30-AW-L (-P1) (-W96) (-W96U) (-SP) 6/34, 1 drawer, stone accent shbasin 97, undermount basin et 96/64, 2-door, surface mounted li	amp
Washbasin Item number Oak SG or EH * Surcharge for Permanent Surcharge for waste and or Surcharge for wastbasin Surcharge for washbasin Surcharge lighting with too Surcharge makeup mirror Suggestion (illustrated) consisting of: with 1 tap hole (available without tap hole on request) Description	B27-AW waste set overflow system aera lighting uch sensor 1x W96MHA vanit 1x BW97MUK fumit 1x SE96 mirro Accessories page 5	Glass white mat B27-GM (-P1) (-U1) (-W96) (-W96U) (-W96U) (-SP) y unit 96/68, 2 drawers, stone accent ure washbasin 97, undermount basin r cabinet with shelf 96/80, 2-door,mounted	B27-GW	1x W96MA 1x BW97MUK 1x SS96AU	furniture was	Acrylic stone white B30-AW-L (-P1) (-W96) (-W96U) (-SP) 6/34, 1 drawer, stone accent shbasin 97, undermount basin et 96/64, 2-door, surface mounted la ////////////////////////////////////	
Washbasin Item number Oak SG or EH * Surcharge for Permanent Surcharge for waste and or Surcharge for waste and or Surcharge for wastbasin Surcharge lighting with to Surcharge makeup mirror Suggestion (illustrated) consisting of: with 1 tap hole (available without tap hole on request) Description Washbasin	B27-AW waste set overflow system aera lighting uch sensor 1x W96MHA vanit 1x BW97MUK fumit 1x SE96 mirro Accessories page 5 Accylic stone white	Glass white mat B27-GM (-P1) (-U1) (-W96) (-W96U) (-W96U) (-SP) y unit 96/68, 2 drawers, stone accent ure washbasin 97, undermount basin r cabinet with shelf 96/80, 2-door,mounted	B27-GW	1x W96MA 1x BW97MUK 1x SS96AU Accessories page 5 Acrylic stone	furniture was mirror cabine	Acrylic stone white B30-AW-L (-P1) (-W96) (-W96U) (-SP) 6/34, 1 drawer, stone accent shbasin 97, undermount basin et 96/64, 2-door, surface mounted li ////////////////////////////////////	Glass white
Washbasin Item number Oak SG or EH * Surcharge for Permanent Surcharge for waste and or Surcharge for wastbasin Surcharge for wastbasin Surcharge lighting with to Surcharge makeup mirror Suggestion (illustrated) consisting of: with 1 tap hole (available without tap hole on request) Description Washbasin Item number	B27-AW waste set overflow system aera lighting uch sensor 1x W96MHA vanit 1x BW97MUK fumit 1x SE96 mirro Accessories page 5	Glass white mat B27-GM (-P1) (-U1) (-W96) (-W96U) (-W96U) (-SP) y unit 96/68, 2 drawers, stone accent ure washbasin 97, undermount basin r cabinet with shelf 96/80, 2-door,mounted	B27-GW	1x W96MA 1x BW97MUK 1x SS96AU	furniture was mirror cabine	Acrylic stone white B30-AW-L (-P1) (-W96) (-W96U) (-SP) 6/34, 1 drawer, stone accent shbasin 97, undermount basin et 96/64, 2-door, surface mounted la ////////////////////////////////////	
Washbasin Item number Oak SG or EH * Surcharge for Permanent Surcharge for waste and or Surcharge for waste and or Surcharge for wastbasin Surcharge lighting with to Surcharge makeup mirror Suggestion (illustrated) consisting of: with 1 tap hole (available without tap hole on request) Description Washbasin	B27-AW waste set overflow system aera lighting uch sensor 1x W96MHA vanit 1x BW97MUK fumit 1x SE96 mirro Accessories page 5 Accylic stone white	Glass white mat B27-GM (-P1) (-U1) (-W96) (-W96U) (-W96U) (-SP) y unit 96/68, 2 drawers, stone accent ure washbasin 97, undermount basin r cabinet with shelf 96/80, 2-door,mounted	B27-GW	1x W96MA 1x BW97MUK 1x SS96AU Accessories page 5 Acrylic stone	furniture was mirror cabine	Acrylic stone white B30-AW-L (-P1) (-W96) (-W96U) (-SP) 6/34, 1 drawer, stone accent shbasin 97, undermount basin et 96/64, 2-door, surface mounted li ////////////////////////////////////	Glass white
Washbasin Item number Oak SG or EH * Surcharge for Permanent Surcharge for waste and or Surcharge for washbasin Surcharge lighting with to Surcharge makeup mirror Suggestion (illustrated) consisting of: with 1 tap hole (available without tap hole on request) Description Washbasin Item number Oak SG or EH *	B27-AW waste set overflow system aera lighting uch sensor 1x W96MHA vanit 1x BW97MUK furnit 1x SE96 mirro Accessories page 5 Accylic stone white B33-AW	Glass white mat B27-GM (-P1) (-U1) (-U96) (-W96U) (-W96U) (-SP) y unit 96/68, 2 drawers, stone accent ure washbasin 97, undermount basin r cabinet with shelf 96/80, 2-door,mounted Unit of the store of t	B27-GW	1x W96MA 1x BW97MUK 1x SS96AU Accessories page 5 Acrylic stone	furniture was mirror cabine	Acrylic stone white B30-AW-L (-P1) (-W96) (-W96U) (-SP) 6/34, 1 drawer, stone accent shbasin 97, undermount basin et 96/64, 2-door, surface mounted is Suggestion 36 Glass white mat B36-GM	Glass white
Washbasin Item number Oak SG or EH * Surcharge for Permanent Surcharge for waste and of Surcharge for washbasin Surcharge for washbasin Surcharge lighting with to Surcharge makeup mirror Suggestion (illustrated) consisting of: with 1 tap hole (available without tap hole on request) Description Washbasin Item number Oak SG or EH * Surcharge for Permanent	B27-AW waste set overflow system aera lighting uch sensor 1x W96MHA vanit 1x BV97MUK furnit 1x SE96 mirro Accessories page 5 Accylic stone white B33-AW waste set	Glass white mat B27-GM (-P1) (-U1) (-W96) (-W96U) (-W96U) (-SP) y unit 96/68, 2 drawers, stone accent ure washbasin 97, undermount basin r cabinet with shelf 96/80, 2-door,mounted Unit of the store of	B27-GW	1x W96MA 1x BW97MUK 1x SS96AU Accessories page 5 Acrylic stone	furniture was mirror cabine	Acrylic stone white B30-AW-L (-P1) (-W96) (-W96U) (-W96U) (-SP) 6/34, 1 drawer, stone accent shbasin 97, undermount basin et 96/64, 2-door, surface mounted is suggestion 36 Glass white mat B36-GM (-P1)	Glass white
Washbasin Item number Oak SG or EH * Surcharge for Permanent Surcharge for waste and or Surcharge for washbasin Surcharge for washbasin Surcharge lighting with to Surcharge makeup mirror Suggestion (illustrated) consisting of: with 1 tap hole (available without tap hole on request) Description Washbasin Item number Oak SG or EH * Surcharge for Permanent Surcharge for vaste and or	B27-AW waste set overflow system aera lighting uch sensor 1x W96MHA vanit 1x BV97/MUK furnit 1x SE96 mirro Accessories page 5 Accylic stone white B33-AW waste set overflow system	Glass white mat B27-GM (-P1) (-U1) (-W96) (-W96U) (-W96U) (-SP) y unit 96/68, 2 drawers, stone accent ure washbasin 97, undermount basin r cabinet with shelf 96/80, 2-door,mounted UM Suggestion 33 Glass white mat B33-GM (-P1) (-U1)	B27-GW	1x W96MA 1x BW97MUK 1x SS96AU Accessories page 5 Acrylic stone	furniture was mirror cabine	Acrylic stone white B30-AW-L (-P1) (-W96) (-W96U) (-W96U) (-SP) 6/34, 1 drawer, stone accent shbasin 97, undermount basin et 96/64, 2-door, surface mounted la basin 97, undermount basin et 96/64, 2-door, surface mounted la Suggestion 36 Glass white mat B36-GM (-P1) (-P1) (-U1)	Glass white
Washbasin Item number Oak SG or EH * Surcharge for Permanent Surcharge for waste and or Surcharge lighting with too Surcharge makeup mirror Suggestion (illustrated) consisting of: with 1 tap hole (available without tap hole on request) Description Washbasin Item number Oak SG or EH * Surcharge for Permanent Surcharge for waste and or Surcharge for waste and or	B27-AW waste set overflow system aera lighting uch sensor 1x W96MHA vanit 1x BW97MUK furnit 1x SE96 mirro Accessories page 5 Acrylic stone white B33-AW waste set overflow system aera lighting	Glass white mat B27-GM (-P1) (-U1) (-U96) (-W96) (-W96U) (-SP) y unit 96/68, 2 drawers, stone accent ure washbasin 97, undermount basin r cabinet with shelf 96/80, 2-door,mounted UM Suggestion 33 Glass white mat B33-GM (-P1) (-U1) (-W96)	B27-GW	1x W96MA 1x BW97MUK 1x SS96AU Accessories page 5 Acrylic stone	furniture was mirror cabine	Acrylic stone white B30-AW-L (-P1) (-W96) (-W96U) (-W96U) (-SP) 6/34, 1 drawer, stone accent shbasin 97, undermount basin et 96/64, 2-door, surface mounted is suggestion 36 Glass white mat B36-GM (-P1) (-U1) (-U1) (-W96)	Glass white
Washbasin Item number Oak SG or EH * Surcharge for Permanent Surcharge for waste and or Surcharge for washbasin Surcharge for washbasin Surcharge lighting with to Surcharge makeup mirror Suggestion (illustrated) consisting of: with 1 tap hole (available without tap hole on request) Description Washbasin Item number Oak SG or EH * Surcharge for Permanent Surcharge for vaste and or	B27-AW waste set overflow system aera lighting uch sensor 1x W96MHA vanit 1x BW97MUK furnit 1x SE96 mirro Accessories page 5 Acrylic stone white B33-AW waste set overflow system aera lighting	Glass white mat B27-GM (-P1) (-U1) (-W96) (-W96U) (-W96U) (-SP) y unit 96/68, 2 drawers, stone accent ure washbasin 97, undermount basin r cabinet with shelf 96/80, 2-door,mounted UM Suggestion 33 Glass white mat B33-GM (-P1) (-U1)	B27-GW	1x W96MA 1x BW97MUK 1x SS96AU Accessories page 5 Acrylic stone	furniture was mirror cabine	Acrylic stone white B30-AW-L (-P1) (-W96) (-W96U) (-W96U) (-SP) 6/34, 1 drawer, stone accent shbasin 97, undermount basin et 96/64, 2-door, surface mounted la basin 97, undermount basin et 96/64, 2-door, surface mounted la Suggestion 36 Glass white mat B36-GM (-P1) (-P1) (-U1)	Glass white

Vlineos

Suggestions 97 cm

Suggestion (illustrated) consisting of:	1x BW97EUK-L Furniture wa	6/68, 2 drawers, LH version shbasin 97, undermount basin, lat et 96/80, one-sided shelf, built-on, i		1x BW97EUK-L Furniture wa	06/50, 1 drawer, open compartment, ashbasin 97, undermount basin, late et 96/64, 2-door, surface mounted l	eral, LH version	
with 1 tap hole (available without tap hole on						unp	
request)	Accessories page 6			Accessories page 6			
Description		Suggestion 39			Suggestion 42		
Washbasin	Acrylic stone white	Glass white mat	Glass white	Acrylic stone white	Glass white mat	Glass white	
Item number	B39-AW-L	B39-GM-L	B39-GW-L	B42-AW-L	B42-GM-L	B42-GW-L	
Oak SG or EH *							
Surcharge for Permanent	t waste set	(-P1)			(-P1)		
Surcharge for waste and	overflow system	(-U1)			(-U1)		
Surcharge for washbasin	aera lighting	(-W96)			(-W96)		
Surcharge lighting with to	uch sensor	(-W96U)		(-W96U)			
Surcharge makeup mirror	ſ	(-SP)		(-SP)			
Suggestion (illustrated) consisting of:	1x BW97MAK furniture was	6/50, 1 drawer, open compartment shbasin 97, countertop basin , surface mounted lamp	stone accent	1x BW97MAK furniture wa	16/34, 1 drawer shbasin 97, countertop basin et with shelf 96/80, 2-door,mounted	l light, stone accent	
with 1 tap hole (available without tap hole on request)							
	Accessories page 5			Accessories page 5			
Description		Suggestion 45		Suggestion 48			
Washbasin		Acrylic stone white		Acrylic stone white			
Item number		B45-AW			B48-AW		
Oak SG or EH *							
Surcharge for Permanent	waste set	(-P1)			(-P1)		
Surcharge for waste and	overflow system						
Surcharge for washbasin	<u> </u>	(-W96)			(-W96)		
Surcharge lighting with to	uch sensor	(-W96U)			(-W96U)		
Surcharge makeup mirror	r				(-SP)		

Vlineos

Suggestions 129 cm

Suggestion (illustrated) consisting of:	1x BW12EUK-L Furniture wa	28/34, 1 drawer, LH version ashbasin 129, undermount basin or 4, surface mounted light	the side, LH version	1x BW12EUK-L F	urniture was	28/50, 1 drawer, open compartment shbasin 129, undermount basin on t 128/80, shelf on one side,mounte	the side, LH version	
with 1 tap hole (available without tap hole on request)		<i>ij</i> , <i>ij</i> ,						
	Accessories page 8			Accessories page 8				
Description		Suggestion 51				Suggestion 54		
Washbasin	A andia atana white	Glass white mat	Glass white	Aandia atana wk	ite		Glass white	
	Acrylic stone white			Acrylic stone wh		Glass white mat		
Item number	B51-AW-L	B51-GM-L	B51-GW-L	B54-AW-L		B54-GM-L	B54-GW-L	
Oak SG or EH *								
Surcharge for Permanent	waste set	(-P1)				(-P1)		
						()		
Surcharge for waste and		(-U1)				(-U1)		
Surcharge for washbasin	aera lighting	(-W12)				(-W12)		
Surcharge lighting with to	uch sensor	(-W12U)				(-W12U)		
Surcharge makeup mirror						(-SP)		
Surcharge makeup minor	1					(10-)		
Suggestion (illustrated) consisting of:	1x BW12DAK Double furni	hbasin cabinet 128/34, 1 drawer, st ture washbasin 129, countertop ba et 128/64, 3-door, surface mounted	sin	1x BW12MAK fu	urniture was	28/34, 1 drawer hbasin 129, countertop basin t with shelf 128/80, 3-door,mounter	d light, stone accent	
with tap hole (available without tap hole on request)								
	Accessories page 11			Accessories page 10				
Description		Suggestion 57				Suggestion 60		
Washbasin		Acrylic stone white				Acrylic stone white		
						,		
Item number		B57-AW				B60-AW		
Oak SG or EH *								
Surcharge for Permanent	waste set	(-P2)				(-P1)		
Surcharge for waste and	overflow system	•••						
Surcharge for washbasin		(-W12)				(-W12)		
Surcharge lighting with to	uch sensor	(-W12U)				(-W12U)		
Surcharge makeup mirror		(-SP)				(-SP)		
Suggestion (illustrated) consisting of:	1x BW12EUK-L Furniture wa	28/68, 2 drawers, LH version Ishbasin 129, undermount basin or et 128/64, 3-door, surface mounted		1x BW12DUK D	ouble furnit	y unit 128/50, 1 drawer, open comp ure washbasin 129, undermount ba I, surface mounted light		
with tap hole (available without tap hole on		11 11 11				<i>ij. ij</i>		
request)	Accessories page 8			Accessories page 11				
Description		Suggestion 63				Suggestion 66		
Washbasin	Acrylic stone white	Glass white mat	Glass white	Acrylic stone wh	nite I	Glass white mat	Glass white	
				,				
Item number	B63-AW-L	B63-GM-L	B63-GW-L	B66-AW		B66-GM	B66-GW	
Oak SG or EH *								
Surcharge for Permanent	waste set	(-P1)				(-P2)		
Surcharge for waste and		(-U1)				(-U2)		
Surcharge for washbasin		(-W12)				(-W12)		
v	<u> </u>							
Surcharge lighting with to		(-W12U)				(-W12U)		
Surcharge makeup mirror		(-SP)		1				

Vlineos

		1			
Suggestion (illustrated) consisting of:	1x W12EA-L vanity unit 128/34, 1 drawer, stone accent, LH version 1x BW12EAK-L Furniture washbasin 129, countertop basin on the side, LH version 1x SG12E-L Mirror cabinet 128/80, shelf on one side,mounted light, stone accent, LH version	1x BW12DUK Double furni	y unit 128/68, 2 drawers, stone acc ture washbasin 129, undermount ba pinet 128/80, center shelf,mounted li	asin	
with tap hole (available without tap hole on request)	Accessories page 8	Accessories page 11			
Description	Suggestion 69		Suggestion 72		
Washbasin	Acrylic stone white	Acrylic stone white	Glass white mat	Glass white	
Item number	B69-AW-L	B72-AW	B72-GM	B72-GW	
Oak SG or EH *					
Surcharge for Permanent	waste set (-P1)		(-P2)		
Surcharge for waste and	overflow system		(-U2)		
Surcharge for washbasin	aera lighting (-W12)		(-W12)		
Surcharge lighting with to	uch sensor (-W12U)	(-W12U)			
Surcharge makeup mirror	r (-SP)		(-SP)		
Suggestion (illustrated) consisting of:	1x W12MF vanity unit 128/50, 1 drawer, open compartment 1x BW12MAK furniture washbasin 129, countertop basin 1x SE12 mirror cabinet with shelf 128/80, 3-door, mounted light, stone accent	1x BW12DUK Double furni	y unit 128/50, 1 drawer, open comp ture washbasin 129, undermount ba iniet 128/80, center shelf,mounted li	asin	
with tap hole (available without tap hole on request)					
	Accessories page 10	Accessories page 11			
Description	Suggestion 75		Suggestion 78		
		Acrylic stone white	Glass white mat	Olasa white	
Washbasin	Acrylic stone white	Acrylic Stone White		Glass white	
Washbasin Item number	Acrylic stone white B75-AW	B78-AW	B78-GM	B78-GW	
	·	, ,	B78-GM		
Item number	B75-AW	, ,			
Item number Oak SG or EH *	B75-AW waste set (-P1)	, ,	B78-GM		
Item number Oak SG or EH * Surcharge for Permanent	B75-AW waste set (-P1) overflow system	, ,	B78-GM (-P2)		
Item number Oak SG or EH * Surcharge for Permanent Surcharge for waste and	B75-AW waste set (-P1) overflow system aera lighting (-W12)	, ,	B78-GM (-P2) (-U2)		

Vlineos

Suggestions 161 cm

Suggestion (illustrated) consisting of:	1x BW16DUK double furnit	ty unit 160/34, 2 drawers, stone acc ture washbasin 161, undermount be et 160/80, center shelf, built-on, sto	asin	1x W16EF-L vanity unit 160/50, 2 drawers, open compartment, LH version 1x BW16EAK-L furniture washbasin 161, countertop basin on the side, LH version 1x SP16AU Mirror 160/64, surface mounted light			
with tap hole (available without tap hole on request)				11 11			
	Accessories page 14			Accessories page 12			
Description		Suggestion 81			Suggestion 84		
Washbasin	A anylia atana yyhita	Glass white mat	Glass white				
	Acrylic stone white				Acrylic stone white		
Item number	B81-AW	B81-GM	B81-GW		B84-AW-L		
Oak SG or EH *							
Surcharge for Permanent	waste set	(-P2)			(-P1)		
Surcharge for waste and	overflow system	(-U2)					
Surcharge for washbasin		(-W16)			(-W16)		
v	0 0				\ /		
Surcharge lighting with to		(-W16U)			(-W16U)		
Surcharge makeup mirror	•	(-SP)					
Suggestion (illustrated) consisting of:	1x BW16DAK double furnit	y unit 160/50, 2 drawers, open con ture washbasin 161, countertop bas et with shelf 160/80, 4-door, surface	sin	1x BW16DUK double furni	y unit 160/68, 4 drawers, stone acc ture washbasin 161, undermount ba et 160/64, 4-door, surface mounted	asin	
with tap hole (available without tap hole on request)						2	
	Accessories page 14			Accessories page 14			
Description	Accessories page 14	Sugaestion 87		Accessories page 14	Sugaestion 90		
Description Washbasin	Accessories page 14	Suggestion 87			Suggestion 90 Glass white mat	Glass white	
Washbasin	Accessories page 14	Acrylic stone white		Acrylic stone white	Glass white mat	Glass white	
Washbasin Item number	Accessories page 14					Glass white B90-GW	
Washbasin Item number Oak SG or EH *		Acrylic stone white B87-AW		Acrylic stone white	Glass white mat B90-GM		
Washbasin Item number Oak SG or EH * Surcharge for Permanent	waste set	Acrylic stone white		Acrylic stone white	Glass white mat B90-GM (-P2)		
Washbasin Item number Oak SG or EH *	waste set	Acrylic stone white B87-AW (-P2)		Acrylic stone white	Glass white mat B90-GM (-P2) (-U2)		
Washbasin Item number Oak SG or EH * Surcharge for Permanent	waste set overflow system	Acrylic stone white B87-AW		Acrylic stone white	Glass white mat B90-GM (-P2)		
Washbasin Item number Oak SG or EH * Surcharge for Permanent Surcharge for waste and	waste set overflow system aera lighting	Acrylic stone white B87-AW (-P2)		Acrylic stone white	Glass white mat B90-GM (-P2) (-U2)		
Washbasin Item number Oak SG or EH * Surcharge for Permanent Surcharge for waste and Surcharge for washbasin	waste set overflow system aera lighting uch sensor	Acrylic stone white B87-AW (-P2) (-W16)		Acrylic stone white	Glass white mat B90-GM (-P2) (-U2) (-W16)		
Washbasin Item number Oak SG or EH * Surcharge for Permanent Surcharge for waste and Surcharge for washbasin Surcharge lighting with to	waste set overflow system aera lighting uch sensor r 1x W16E-L Vanity unit 1 1x BW16E-L Furniture wa	Acrylic stone white B87-AW (-P2) (-W16) (-W16U)		Acrylic stone white B90-AW	Glass white mat B90-GM (-P2) (-U2) (-W16) (-W16U)	B90-GW	
Washbasin Item number Oak SG or EH * Surcharge for Permanent Surcharge for waste and Surcharge for washbasin Surcharge lighting with to Surcharge makeup mirror Suggestion (illustrated)	waste set overflow system aera lighting uch sensor r 1x W16E-L Vanity unit 1 1x BW16E-L Furniture wa	Acrylic stone white B87-AW (-P2) (-W16) (-W16U) (-SP) 60/34, 2 drawers, LH version Ishbasin 1610, undermount basin c		Acrylic stone white B90-AW	Glass white mat B90-GM (-P2) (-U2) (-W16) (-W16U) (-SP) y unit 160/50, 2 drawers, open com ure washbasin 161, undermount ba	B90-GW	
Washbasin Item number Oak SG or EH * Surcharge for Permanent Surcharge for waste and . Surcharge for washbasin Surcharge lighting with to Surcharge makeup mirror Suggestion (illustrated) consisting of: with tap hole (available without tap hole on	waste set overflow system aera lighting uch sensor r 1x W16E-L Vanity unit 1 1x BW16E-L Furniture wa	Acrylic stone white B87-AW (-P2) (-W16) (-W16U) (-SP) 60/34, 2 drawers, LH version Ishbasin 1610, undermount basin c		Acrylic stone white B90-AW	Glass white mat B90-GM (-P2) (-U2) (-W16) (-W16U) (-SP) y unit 160/50, 2 drawers, open com ure washbasin 161, undermount ba	B90-GW	
Washbasin Item number Oak SG or EH * Surcharge for Permanent Surcharge for waste and Surcharge for washbasin Surcharge lighting with to Surcharge makeup mirror Suggestion (illustrated) consisting of: with tap hole (available without tap hole on request)	waste set overflow system aera lighting uch sensor 1x W16E-L Vanity unit 1 1x BW16EUK-L Furniture wa 1x SE16 Mirror cabine	Acrylic stone white B87-AW (-P2) (-W16) (-W16U) (-W16U) (-SP) 60/34, 2 drawers, LH version Ishbasin 1610, undermount basin o et with shelf 160/80, 4-door, surface		Acrylic stone white B90-AW 1x W16DFA double vanit 1x BW16DUK double furni 1x SG16M mirror cabin	Glass white mat B90-GM (-P2) (-U2) (-W16) (-W16U) (-SP) y unit 160/50, 2 drawers, open com ure washbasin 161, undermount ba et 160/80, center shelf, built-on, sto	B90-GW	
Washbasin Item number Oak SG or EH * Surcharge for Permanent Surcharge for waste and Surcharge makeup mirror Suggestion (illustrated) consisting of: with tap hole (available without tap hole on request) Description	waste set overflow system aera lighting uch sensor 	Acrylic stone white B87-AW (-P2) (-W16) (-W16U) (-SP) 60/34, 2 drawers, LH version Ishbasin 1610, undermount basin o et with shelf 160/80, 4-door, surface U	e mounted lamp	Acrylic stone white B90-AW 1x W16DFA double vanit 1x BW16DUK double furni 1x SG16M mirror cabin	Glass white mat B90-GM (-P2) (-U2) (-W16) (-W16U) (-SP) y unit 160/50, 2 drawers, open com ure washbasin 161, undermount ba et 160/80, center shelf, built-on, sto Undermount based to be a state of the st	B90-GW	
Washbasin Item number Oak SG or EH * Surcharge for Permanent Surcharge for waste and Surcharge makeup mirror Suggestion (illustrated) consisting of: with tap hole (available without tap hole on request) Description Washbasin	waste set overflow system aera lighting uch sensor 	Acrylic stone white B87-AW (-P2) (-W16) (-W16U) (-SP) 60/34, 2 drawers, LH version Ishbasin 1610, undermount basin o et with shelf 160/80, 4-door, surface U	e mounted lamp	Acrylic stone white B90-AW 1x W16DFA double vanit 1x BW16DUK double furmi 1x SG16M mirror cabin Accessories page 14 Acrylic stone white	Glass white mat B90-GM (-P2) (-U2) (-W16) (-W16U) (-SP) y unit 160/50, 2 drawers, open com ure washbasin 161, undermount ba et 160/80, center shelf, built-on, sto Juit dollow and the state of the state o	B90-GW	
Washbasin Item number Oak SG or EH * Surcharge for Permanent Surcharge for waste and Surcharge for wastbasin Surcharge for wastbasin Surcharge lighting with to Surcharge makeup mirror Suggestion (illustrated) consisting of: with tap hole (available without tap hole on request) Description Washbasin Item number	waste set overflow system aera lighting uch sensor 	Acrylic stone white B87-AW (-P2) (-W16) (-W16U) (-SP) 60/34, 2 drawers, LH version Ishbasin 1610, undermount basin o et with shelf 160/80, 4-door, surface U	e mounted lamp	Acrylic stone white B90-AW 1x W16DFA double vanit 1x BW16DUK double furni 1x SG16M mirror cabin	Glass white mat B90-GM (-P2) (-U2) (-W16) (-W16U) (-SP) y unit 160/50, 2 drawers, open com ure washbasin 161, undermount ba et 160/80, center shelf, built-on, sto Undermount based to be a state of the st	B90-GW	
Washbasin Item number Oak SG or EH * Surcharge for Permanent Surcharge for waste and or Surcharge for washbasin Surcharge for washbasin Surcharge for washbasin Surcharge lighting with to Surcharge makeup mirror Suggestion (illustrated) consisting of: with tap hole (available without tap hole on request) Description Washbasin Item number Oak SG or EH *	waste set overflow system aera lighting uch sensor 1x W16E-L Vanity unit 1 1x BW16EUK-L Furniture wa 1x SE16 Mirror cabine Accessories page 12 Accylic stone white B93-AW-L	Acrylic stone white B87-AW (-P2) (-W16) (-W16U) (-SP) 60/34, 2 drawers, LH version Ishbasin 1610, undermount basin o et with shelf 160/80, 4-door, surface U U U U U U U U U U U U U U U U U U U	e mounted lamp	Acrylic stone white B90-AW 1x W16DFA double vanit 1x BW16DUK double furmi 1x SG16M mirror cabin Accessories page 14 Acrylic stone white	Glass white mat B90-GM (-P2) (-U2) (-W16) (-W16U) (-SP) y unit 160/50, 2 drawers, open com ture washbasin 161, undermount ba et 160/80, center shelf, built-on, sto Unit for the shelf, built-on, sto Suggestion 96 Glass white mat B96-GM	B90-GW	
Washbasin Item number Oak SG or EH * Surcharge for Permanent Surcharge for waste and Surcharge for wastbasin Surcharge for wastbasin Surcharge lighting with to Surcharge makeup mirror Suggestion (illustrated) consisting of: with tap hole (available without tap hole on request) Description Washbasin Item number	waste set overflow system aera lighting uch sensor 1x W16E-L Vanity unit 1 1x BW16EUK-L Furniture wa 1x SE16 Mirror cabine Accessories page 12 Accylic stone white B93-AW-L	Acrylic stone white B87-AW (-P2) (-W16) (-W16U) (-SP) 60/34, 2 drawers, LH version Ishbasin 1610, undermount basin o et with shelf 160/80, 4-door, surface U	e mounted lamp	Acrylic stone white B90-AW 1x W16DFA double vanit 1x BW16DUK double furmi 1x SG16M mirror cabin Accessories page 14 Acrylic stone white	Glass white mat B90-GM (-P2) (-U2) (-W16) (-W16U) (-SP) y unit 160/50, 2 drawers, open com ure washbasin 161, undermount ba et 160/80, center shelf, built-on, sto Juit dollow and the state of the state o	B90-GW	
Washbasin Item number Oak SG or EH * Surcharge for Permanent Surcharge for waste and or Surcharge for washbasin Surcharge for washbasin Surcharge for washbasin Surcharge lighting with to Surcharge makeup mirror Suggestion (illustrated) consisting of: with tap hole (available without tap hole on request) Description Washbasin Item number Oak SG or EH *	waste set overflow system aera lighting uch sensor 1x W16E-L Vanity unit 1 1x BW16EUK-L Furniture wa 1x SE16 Mirror cabine Accessories page 12 Acrylic stone white B93-AW-L waste set	Acrylic stone white B87-AW (-P2) (-W16) (-W16U) (-SP) 60/34, 2 drawers, LH version Ishbasin 1610, undermount basin o et with shelf 160/80, 4-door, surface U U U U U U U U U U U U U U U U U U U	e mounted lamp	Acrylic stone white B90-AW 1x W16DFA double vanit 1x BW16DUK double furmi 1x SG16M mirror cabin Accessories page 14 Acrylic stone white	Glass white mat B90-GM (-P2) (-U2) (-W16) (-W16U) (-SP) y unit 160/50, 2 drawers, open com ture washbasin 161, undermount ba et 160/80, center shelf, built-on, sto Unit for the shelf, built-on, sto Suggestion 96 Glass white mat B96-GM	B90-GW	
Washbasin Item number Oak SG or EH * Surcharge for Permanent Surcharge for waste and Surcharge lighting with to Surcharge makeup mirror Suggestion (illustrated) consisting of: with tap hole (available without tap hole on request) Description Washbasin Item number Oak SG or EH * Surcharge for Permanent	waste set overflow system aera lighting uch sensor 1x W16E-L Vanity unit 1 1x BW16EUK-L Furniture wa 1x SE16 Mirror cabine 1x SE16 Mirror cabine Accessories page 12 Acrylic stone white B93-AW-L waste set overflow system	Acrylic stone white B87-AW (-P2) (-W16) (-W16U) (-W16U) (-SP) 60/34, 2 drawers, LH version Ishbasin 1610, undermount basin o et with shelf 160/80, 4-door, surface U Suggestion 93 Glass white mat B93-GM-L (-P1)	e mounted lamp	Acrylic stone white B90-AW 1x W16DFA double vanit 1x BW16DUK double furmi 1x SG16M mirror cabin Accessories page 14 Acrylic stone white	Glass white mat B90-GM (-P2) (-U2) (-W16) (-W16U) (-W16U) (-SP) y unit 160/50, 2 drawers, open com ture washbasin 161, undermount be et 160/80, center shelf, built-on, sto Unit for the shelf, built-on, sto Suggestion 96 Glass white mat B96-GM (-P2)	B90-GW	
Washbasin Item number Oak SG or EH * Surcharge for Permanent Surcharge for waste and Surcharge for washbasin Surcharge lighting with to Surcharge makeup mirror Suggestion (illustrated) consisting of: with tap hole (available without tap hole on request) Description Washbasin Item number Oak SG or EH * Surcharge for Permanent Surcharge for waste and Surcharge for waste and	waste set overflow system aera lighting uch sensor 1x W16E-L Vanity unit 1 1x BW16E-L Furniture wa 1x SE16 Mirror cabine 1x SE16 Mirror cabine Accessories page 12 Accylic stone white B93-AW-L waste set overflow system aera lighting	Acrylic stone white B87-AW (-P2) (-W16) (-W16U) (-W16U) (-SP) 60/34, 2 drawers, LH version Ishbasin 1610, undermount basin o et with shelf 160/80, 4-door, surface U Suggestion 93 Glass white mat B93-GM-L (-P1) (-U1) (-W16)	e mounted lamp	Acrylic stone white B90-AW 1x W16DFA double vanit 1x BW16DUK double furmi 1x SG16M mirror cabin Accessories page 14 Acrylic stone white	Glass white mat B90-GM (-P2) (-U2) (-W16) (-W16U) (-W16U) (-SP) y unit 160/50, 2 drawers, open com ure washbasin 161, undermount be et 160/80, center shelf, built-on, sto Unit 160/80, center shelf, built-on, sto Glass white mat B96-GM (-P2) (-U2) (-U2) (-W16)	B90-GW	
Washbasin Item number Oak SG or EH * Surcharge for Permanent Surcharge for waste and Surcharge lighting with to Sucharge makeup mirror Suggestion (illustrated) consisting of: with tap hole (available without tap hole on request) Description Washbasin Item number Oak SG or EH * Surcharge for Permanent Surcharge for waste and	waste set overflow system aera lighting uch sensor 1x W16E-L Vanity unit 1 1x BW16EUK-L Furniture wa 1x SE16 Mirror cabine Accessories page 12 Accylic stone white B93-AW-L waste set overflow system aera lighting uch sensor	Acrylic stone white B87-AW (-P2) (-W16) (-W16U) (-W16U) (-SP) 60/34, 2 drawers, LH version Ishbasin 1610, undermount basin o et with shelf 160/80, 4-door, surface U Suggestion 93 Glass white mat B93-GM-L (-P1) (-U1)	e mounted lamp	Acrylic stone white B90-AW 1x W16DFA double vanit 1x BW16DUK double furmi 1x SG16M mirror cabin Accessories page 14 Acrylic stone white	Glass white mat B90-GM (-P2) (-U2) (-W16) (-W16U) (-W16U) (-SP) y unit 160/50, 2 drawers, open com ure washbasin 161, undermount be et 160/80, center shelf, built-on, sto Understand Suggestion 96 Glass white mat B96-GM (-P2) (-U2)	B90-GW	

* Specify wood color tone when ordering



1. General

1. General

 The following terms of sale and delivery, hereinafter referred to as "GTC", apply to all business relationships (such as purchase contracts, work contracts, planning orders etc.) between VOGLAUER Gschwandtner & Zwilling GmbH, Voglauer hotel concept business division, hereinafter referred to as "VOGLAUER", and customers. By placing an order or entering into a contract with VOGLAUER, the customers accepts these as binding. Deviations, contradictions or supplemen-tary general terms and conditions will not be binding on this contract, even when they are known about at the time, unless they are expressly agreed in writing, it conditions which deviate from these GTC are agreed in writing, these additional considerations shall apoly. considerations shall apply.

12. VOCLAUER generally only enters into contracts with companies, which is why the GTC were designed for legal transactions between companies. If, in exception-al cases, they are also used as a basis for legal transactions with consumers, they shall only apply insofar as they do not violate mandatory provisions of consumer protection law.

2. Offers, prices

2. Offers, prices
2. Offers, prices
2.1. All prices quoted by VOGLAUER in offers and price lists are subject to change and are net prices, unless it is expressly stated that statutory value added tax is included. Value added tax shall be charged separately in accordance with the statutory provisions applicable on the day of delivery or performance. VOGLAUER reserves the right to make technical and other reasonable changes. If a customer's order does not contain any price information, VOGLAUER sprice lists applicable on the day the order is received shall apply to this order.
2.2. Export deliveries are generally charged in euros and must also be paid in eu-ros. If another currency is expressly agreed, VOGLAUER will invoice on the basis of the exchange rate to the Euro on the day that the order is confirmed. The rates calculated by the Austrian banks are applied for this purpose.

Calculated by the Austrian banks are applied for this purpose. 2.3. Export deliveries are generally charged in Euro and are also payable in Euro. If another currency has been explicitly agreed, VOGLAUER will invoice on the basis of the Euro exchange rate of the day on which the order has been confirmed. The price calculation of the Austrian National Bank (ONB) (published on: https:// www.oenb.at/zinssaetzewechselkurse/) is the only relevant calculation.

www.oenb.at/zinssaetzewechselkurse/) is the only relevant calculation.
3. Order acceptance, order basis
3.1. If an order is placed with VOGLAUER, a contract is only entered into when VOGLAUER confirms the order in writing or delivers the goods or sends the invoice. The customer is obliged to provide all required documents completely and correctly when placing the order. Any additional costs due to discrepancies between the actual circumstances and the documents or plans provided by the customer as well as additional costs due to late delivery of the documents are to be borne by the customer. Changes may only be made to the order after acceptance by mutual agreement and in writing.

by mutual agreement and in writing. 3.2. If at the time of the order being placed, the ordered goods are not fully spec-fied in detail (especially their technical design), a preliminary order confirmation will be issued. The customer is obliged to provide sufficient details of the order in a timely manner (notification of actual measurements) to ensure that agreed delivery times can be met. Upon the provision of details a final order acknowledgement is issued by which the subject matter of the contract becomes binding, unless the customer expresses immediately dissent in writing. Should this happen, the deliv-ery contract remains valid, in accordance with the preliminary order confirmation. If an order is changed after a preliminary order confirmation, prices will be adjusted in accordance with a preceding cost estimate if need be. 4. Shipoino, delivery

4. Shipping, delivery 4.1. Unless otherwise agreed, the delivery of goods is free of charge. The goods are unloaded from the arriving means of transport and made available to the con-tracting party at the place designated for unloading, i.e. either in the loading dock or consignment area. Transport insurance shall only be arranged at the customer's explicit request. Any resulting costs shall solely be borne by the customer. If not specified otherwise in writing the risk of price is passed to the customer upon the dispatch of the goods, in the event of a delay in acceptance caused by the customer, after VOELAUER's notification of readiness of dispatch.

4.2. The selection of the place of delivery and of the route and means of transport is made by VOGLAUER, in the absence of any written agreement to the contra-to the best of their judgment, and without liability for the cheapest and fastest trans-port. Specified delivery times are not binding, unless otherwise expressly agreed in writing. 4.3. The agreed delivery period will generally comme

confirmation. If at this moment in time (starting point of the period) the documen-tation required for production, such as in particular actual measurements, has not been made available to VOGLAUER, the course of the delivery period shall commence on the day where the final documentation required for production has been received by VOCLAUER. The customer is obliged to transmit such documentation promptly. Delivery dates (delivery deadines) shall be extended by installation de-lays not caused by VOCLAUER. Should the customer have to make an advance payment, then the delivery period shall not start before the day before the advance payment has been received.

payment, then the derivery period snan not start before the day before the avance payment has been received. 4.4. Should the customer be in delay of acceptance of the delivery item – even if not at fault himself – VOGLAUER has the right to raise the usual storage charge; in addition, VOGLAUER is entitled to withdraw from the delivery contract and the cus-tomer is obliged to pay the difference between the agreed price and the expectable revenue from the realisation of the delivery allow contract and the cus-tomer is obliged to pay the difference between the agreed price and the expectable revenue from the realisation of the delivery dates by more than 3 weeks, cus-tomers have the right to withdraw from the contract fare a reasonable period of grace has been set. Should the delivery dates by more than 3 weeks, cus-tomers have the right to withdraw from the contract after a reasonable period of grace has been set. Should the delivery period be exceeded due to operational reasons which are beyond the control of VOGLAUER were when exercising the diligence of a prudent business management (in particular strikes, operational breakdowns, shortage of raw materials, but also cases of force majeure such as epidemics and epidemics leading to plant closures (lockdown) etc.), the customer is only entitled to withdraw from the contract when the delivery period of 2 months is exceeded and an appropriate grace period is granted. 4.6. To ensure an efficient and reasonable delivery to the contracting party by V(C) 11/E the carbic reball arose the dall arou pulsed in the candraft.

To ensure an efficient and reasonable delivery to the contracting party by 4.6. VOGLAUER, the parties shall agree that for delivery and unloading the standards for unloading, as issued by the Future Initiative Furniture Logistics (ZIMLOG) in their current version, shall apply. These are available for downloading online under www.dcc-moebel.org/zimlog.html or can be sent in text form to the contracting par-version. ty on request

4.7. VOGLAUER is entitled to deliver in excess or below the contracted quantity. In the case of a delivery carried out to the extent as described above, the contract-ing party is not entitled to refuse acceptance.

4.8. If in individual cases, a contractual penalty has been agreed between the supplier and the contracting party, this can only be enforced if upon accepting the goods the contracting party has expressed their reservation in writing.

4.9. A contractual penalty indo capressed uner reserveduor in writing.
4.9. A contractual penalty provision must be sent directly to VOGLAUER.
VOGLAUERs employees, drivers or any other third parties are not entitled to accept any contractual penalty provision. 5. Withdrawal from contract

5. Witordawai irom contract 5.1. If the customer does not fulfil their contractual obligations or does not meet them in full, VOCLAUER is entitled to withdraw from the contract. The right to with-draw from the contract can also be exercised with regard to a part of the delivery item. In such a case VOCLAUER is obliged to deliver the part of the delivery item not affected by the withdrawal and the customer is obliged to pay for this part.

not affected by the withdrawal and the customer is obliged to pay for this part. 5.2. If VOGLAUER exercises its right of withdrawal for reasons for which the cus-tomer is responsible, even if the customer is not at fault, or if the customer with-draws from the contract without being entitled to do so, the customer must pay for the advance services corresponding to the proportionate order value which have already been rendered within the scope of contract performance (e.g. planning services, procurement of materials, special services, work expenses and the like). VOGLAUER is entitled to claim a lump sum for preliminary work calculated at 25% of the order value without having to provide specific proof of individual services rendered. The costs of custom-made products already produced are to be fully

GENERAL CONDITIONS OF SALE

eimbursed less assembly and delivery costs

6. Assembly

6.1. The customer must ensure that installation can be carried out without delay; in particular that the fitters are not impeded by other tradespersons. Furthermore the rooms to be furnished in the assembly area must be kept ready, heated if nec essary, cleaned, sufficiently illuminated and provided with an electrical connection. The costs for electricity and water consumption shall be borne by the customer. Carpets must be made non-slip by the customer and adequately covered to protect against dirt and damage

6.2. If, in the course of installation, mounting is required on fixtures belonging to the customer or third parties (e.g. fastening to the masonry by drilling or mortising), the customer is obliged to draw VOGLAUER's attention to potential hazards before commencing work, in particular the exact course of electricity, gas, water and other pipeline systems must be pointed out.

pipeline systems must be pointed out. 6.3. VOGLAUER is not obliged to examine the properties of the walls or objects to which fixings are to be made during installation. However, the customer is obliged to inform VOGLAUER about properties of the walls or objects which could compro-mise a straightforward and problem-free installation. Any additional costs ansing from unexpected properties of the walls or objects shall be borne by the customer.

6.4. Additional costs for overtime and installation delays caused by the customer of a decision of the customer as well as work not included in the order confirmation or work resulting from defective stock will be charged separately. Fine cleaning of the premises after assembly is to be carried out by the customer at their own expense. Unless otherwise agreed in the contract, the installation services offered by VOGLAUER do not include the installation and connection of any types of electrical appliances or lighting fixtures. Unless otherwise agreed, this work shall be commissioned separately. The customer at heir own expense to the carried out by the customer as the customer at the provided out and connection of any types of electrical appliances or lighting fixtures. Unless otherwise agreed, this work shall be commissioned separately. The customer at their own expense to be carried out the an anomorphic table. rately by the customer at their own expense to be carried out by an appropriately authorised contractor. Packaging material must be disposed of by the customer at their own expense.

at their own expense. 6.5. VOGLAUER is not obliged to examine the properties of walls or objects to which fixings are to be made during installation. However, the customer is obliged to inform VOGLAUER about properties of the walls or objects which could com-promise a straightforward and trouble-free installation. Any additional costs ansing from unexpected properties of walls or objects shall be borne by the customer.

6.6. Additional costs for overtime and installation delays caused by the customer as well as work not included in the order confirmation or work resulting from de-fective stock will be charged separately. This would also apply if VOGLAUER had offered fitting as a lump sum or for free as discount.

6.7. The fine cleaning of the premises after assembly is to be carried out by the customer at their own expense. Unless otherwise agreed in the contract, the installation services offered by VOGLAUER do not include the installation and connection of any type of electrical appliances or lighting fixtures. Unless otherwise agreed, this work shall be commissioned separately by the customer at their own expense to be carried out by an appropriately authorized contractor. Packaging material must be disposed of by the customer at their own expense. 7 Complaints

The customer is required to examine the goods delivered for any defects without The customer is required to examine the goods delivered for any defects without undue delay, i.e. within eight calendar days at the latest. Incomplete or incorrect deliveries as well as immediately apparent defects must be reported to VOGLAU-ER in writing immediately after receipt of goods; defects or errors which are not immediately apparent must be notified as soon as they are discovered. The notifi-cation must clearly indicate the nature and extent of the alleged defect. If defects and errors are not notified promptly, the delivery shall be deemed to have been accepted and correct and no warrantly claims may be made. The customer fulfils his obligation to check and give notice of defects by checking the goods for visible quantitative or qualitative defects. Appropriate testing methods are the following. Appropriate Testing Methods"). Appropriate testing methods are the following this is not an exhaustive list: (i) the checking of the de-livered quantity of qoods. (ii) the visual inspection of the packaging and (iii) the in-

livered quartity of goods, (iii) to visual inspection of the packaging and (iii) the in-spection of visible damages caused by transport or other matters. Obvious defects shall be notified by the contracting party within a period of two working-days. The timely dispatch of the notice of defects shall suffice to comply with this deadline. Each notice of defects shall only be effective when provided in writing.

8. Warranty

VOGLAUER guarantees the delivered goods for a period of one year from the date of delivery. The warranty period for electrical appliances and lighting supplied by VOGLAUER is six months.

Warranty claims shall be subject to the customer complying with their duties of inspection and notification of defects. Should a customer fail in his duty to inspect and/or fail to meet the notification deadline, VOGLAUER's liability shall be excluded for defects not notified as above.

ed for defects not notified as above. In cases of justified and timely notification of defects, VOGLAUER will, reason-ably taking into account customer's interests, provide warranty by improvement, price reduction or replacement (exchange) or take back the goods refunding the purchase price. VOGLAUER reserves the right to choose the respective warranty remedy. If VOGLAUER does not fulfil their warranty obligations within a reasona-ble period of time, the customer is entitled to a reasonable price reduction or to withdraw from the contract. Activities undertaken by VOGLAUER resulting from unjustified notifications of defects shall be considered as a contractual service for which the customer has to nav. which the customer has to pay. In particular, the warranty does not apply:

in the case of goods provided by the customer;

in the case of damages resulting from structural defects (e.g. masonry, building moisture, building defects (e.g. defective masonry, building moisture, building defects, etc.);

in the case of compatibility of the materials used by VOGLAUER with other parts and properties of the room to be furnished, e.g. externally provided furnishings, light colours, heating and the like;

in the case of deformation and cracking of solid wood used;

to the function of the delivered item and the suitability of the material used if the construction was designed by the customer or their authorised representative (e.q. architect);

(set addition), in the case of slight variations in the colours and surface or veneer structure of individual items delivered; the facts excluded in the VOGLAUER Furniture Quality Pass or the VOGLAUER

manufacturer warranty declaration

9. Disclaimer

9. Disclaimer 9.1. VOGLAUER is only liable for damages outside the scope of application of the Product Liability Act if VOGLAUER is guilty of intent or gross negligence. Liability for slight negligence is excluded as well as compensation for consequential dam-age and financial loss, loss of profit, loss of interest and damage from third-party claims against the customer.

claims against the customer. 9.2. Within the scope of application of the Product Liability Act, VOGLAUER is liable for personal injury as well as for material damage suffered by a person in business. VOGLAUER is not liable for material damage suffered by a person in business. Furthermore, § 924 sentence 2 of the Austrian Civil Code (ABGB) and the recourse of the customer according to § 933b of the Austrian Civil Code (ABGB) is excluded. Claims for damages become statute-barred three years after delivery.

9.3. Furthermore, the contracting parties mutually waive all claims for damages insofar as these are covered by an insurance policy of the injured party. This waiver shall not apply to damages caused intentionally or through gross negligence or to the extent that the insurer would not be liable as a result of such waiver.

9.4. Locking devices and safes supplied by VOGLAUER do not constitute burglary and theft protection devices, so claims for damages in this respect are exclud-ed. Any burglary and theft protection must therefore always be provided by the customer themselves at their own risk and expense and VOGLAUER accepts no liability for the contents locked in such devices.

10. Payment

10.1. Invoices for deliveries of goods shall be paid in accordance with the respec-tive agreements made. Unless otherwise agreed, the customer shall pay one third

of the amount stated in the order confirmation as a down-payment promptly after placing the order, one third 2 weeks before delivery readiness and the remaining amount from the supply contract immediately after invoicing, in all cases without deduction. Unless different payment terms have been agreed in writing between deduction. Oness onlineer payment for the invoice amounts are due without deduc-tion immediately upon receipt of the invoice. Bills of exchange or cheques shall only be accepted by specific written agreement as a means of payment. Discount and bill charges shall be bome by the customer and are due immediately. The customer acknowledges that VOGLAUER's sales representatives are ont entitled to collect powers. to collect payments

10.2. In the event of default in payment, it is agreed that default interest in the amount of 9.2% above the base interest rate shall be due. The customer may not offset any amounts due, unless with claims acknowledged by VOGLAUER in writing or legally established.

Wining on legany established.
10.3. Should the customer no longer be able to engage in proper business oper-ations, should enforcement proceedings be instigated, should a cheque or bill of exchange be protested, should payments be delayed or suspended, should the customer apply for judicial or extrajudicial rehabilitation proceedings or should customer apply for judicial or extrajudicial rehabilitation proceedings or should insolvency proceedings be instituted, opened or an application for insolvency be rejected due to insufficient assets to recover costs, VOGLAUER is entitled to declare all claims arising from the business relationship immediately due and payable, even should bills of exchange or cheques be accepted or payment by instalments be granted. The same applies if the customer is in arrears with their payments or other circumstances become known which have an adverse effect on their creditworthiness

on their creditivoritniess. 10.4. The customer is not entitled to withhold payments due to alleged defects unless the defects and the amount of the amounts to be withheld have been ac-knowledged by VOGLAUER in writing or determined by court. The customer may not assign their claims against VOGLAUER to third parties and rights and obliga-tions ansing from contracts entered into may not be similarly assigned without prior written consent from VOGLAUER.

Numerouse in longer to GEACUE. 10.5. VOGLAUER is entitled to assign claims against the contracting party arising from deliveries or services to third parties (e.g. a bank or a factoring party) to the full extent permitted by applicable law. The contractual partner shall allow data be forwarded to third parties for the purpose of the collection of the claims.

11. Retention of title

11.1. The delivered goods remain VOGLAUER's property until the customer has fully met their obligations, in particular payment of the purchase price including incidental costs and interest, fees, expenses, etc.

11.2. Deliveries performed for a specific construction project which are included in the same order form a single order, even when ordered, delivered and invoiced (partial invoice) in separate stages. In this case, the retention of title to all goods delivered for the respective construction project only expires when all claims from the uniform order are settled.

113. The customer may only resell goods delivered which are subject to retention of title if they are dedicated as commercial goods or if the retention of title has expired through payment or VOGLAUER expressly agrees. If the goods are resold, the customer assigns proceeds from the sale of the reserved goods to VOGLAU-ER. The customer is obliged to indicate the assignment by suitable entries in their accounting records and, at VOGLAUER's request, to disclose the names of the accounting records and, at VOGLAUER's request, to disclose the names of the corresponding debors as well as to specify the ceded datims in detail. Subject to this, VOGLAUER accepts the assignment. Any fees and/or taxes in connection with the assignment shall be borne by the customer and they shall indemnify and hold VOGLAUER harmless in this respect. VOGLAUER is entitled at any time to disclose the assignment and to collect the assigned datims itself. 11.4. The customer is obliged to keep the reserved goods insured to an adequate extent at all times against the usual risks such as natural hazards and to provide evidence of this to VOGLAUER upon request. The customer hereby assigns pro-ceeds from possible insurance claims to VOGLAUER. Furthermore, the customer abelied to teach the aced is accentered with the instructions of VOGLAUER.

is obliged to store the goods in accordance with the instructions of VOGLAUER using state-of-the-art technology. Customers must handle the goods with due care and attention until the title is transferred to them.

11.5. VOCLAUER must be onfined immediately of access by third parties to VOCLAUER's reserved property (seizure or description by way of pledge, oth-er court and/or official orders). The customer must provide whatever support VOCLAUER may reasonably require in protecting VOCLAUER's rights in respect of the reserved property and to bear the associated costs, insofar as they are responsible for endangering VOGLAUER's reserved property. 11.6. In the event that the reserved goods are combined or mixed with other items,

VOGLAUER shall be entitled to co-ownership of the new item in the ratio of the value of the reserved goods to the value of the other item at the time of combination or mixing. If the new item thus created is resold, the customer assigns the exact pro-rata purchase price from the resale to VOGLAUER in the sense of the above-mentioned stipulation.

12. Intellectual property

12.1.Trademarks, representations, as well as the associated drawings, plans and descriptions are VOGLAUER's intellectual property and may neither be repro-duced nor made accessible to third parties without VOGLAUER's written consent. 13. Advertisement

13.1. It is agreed that objects furnished by VOGLAUER may be used by VOGLAU-ER for advertising purposes (reference lists, brochures, press releases, etc.) stat-ing the name of the customer as well as using pictures of the furnished object. In this context, the customer grants VOGLAUER the right to take photographs of furnished objects.

14. Force majeure

14. Force majeure 14.1. Events of force majeure which affect VOGLAUER or one of its suppliers entitle VOGLAUER to suspend deliveries for the duration of the hindrance and a further reasonable start-up time without falling into arrears or withdrawing from the contract in whole or in part according to their effects. Events of force majeure include, but are not limited to: all impacts of natural disas-ters, such as earthquakes, lightning, frost, storm, floods, in addition war, epidemics and epidemics, laws, official interventions (e.g. laws and regulations issued to prevent the spread of COVID-19 and the resulting restrictions liockdown), confis-cation transnert disrumtions evond import and transit base, intervational navment periodic transport disruptions, export, import and transit bans, international payment restrictions, loss of raw materials and energy; further, interruptions such as explo-sion, fire, strikes, sabotage; and all other events that could only be prevented at disproportionate cost and by economically unreasonable means.

15. Consent under data protection law

15. Onisen under data protection aw 15.1. The customer expressly agrees that VOGLAUER may collect, process and use personal data provided by the customer, or which may be provided in the fu-ture, for marketing purposes e.g. by creating a customer file. This consent includes in particular the transmission of information for the purpose of advertising by fax, letter, email or any other method of transmission. This consent may be revoked by the customer at any time with future effect.

16 Final provisions

10. Final provisions 16.1. Austrian law shall apply with the exception of the conflict of legal provisions and the UN Convention on Contracts for the International Sale of Goods. The place of jurisdiction for all disputes arising directly or indirectly from the contract shall be the competent court in the provincial capital of Salzburg. The place of performance for delivery and payment is VOGLAUER's registered office.

6.2. Should any of these terms and conditions be wholly or partially invalid, the validity of the remaining provisions shall not be affected. The wholly or partially invalid provision is to be replaced by whatever provision comes closest to the intended purpose of the invalid provision.

teriode pulpose of me invalid provision.
163. All amendments and supplements to contracts between VOGLAUER and the customer must be made in writing and this also applies to departures from the written requirement. All declarations on the part of VOGLAUER are only legally effective if they are made in writing and by employees of the VOGLAUER principal office in Abtenau, Austria.

Version released on 2 October 2020











IVING / DINNING

Valpin





Vmontanara



Vcuben living



Vrock living



SLEEPING



Valpin sleeping

Valpin



Vmontanara sleeping



Vvaganto



Vrock coming



DGM CONSTRUCTION

phi ----



Vmontanara

Vmontanara bad

GERMAN DESIGN

'ARD


ICO NIC AWA RDS



Vquell



Vlineos









RAL M

