

LIST OF TYPES

(valid after 2023.07.01)

Please always indicate the following specifications:

MODEL: QU | Vquell

WOOD:



EH Rustic oak varnished

WASHBASINS:



LIGHTING:



Q-W Washbasin aera lighting

INTERIOR LAYOUT:



Q-S30 double internal Q-F







Construction / loading capacities:

Carcase: table top veneered in genuine wood
Fronts: coreboard veneered in genuine wood or mirror

Shelves: glass shelves 6 mm, coreboard veneered in genuine wood for open elements

Drawers: dovetailed solid wooden drawers (oak) with concealed, easy-action fully extending pull-out

Handles/metal parts: Powder-coated black-grey

Washbasin units / washbasins: Corian (acrylic stone) 12 mm or glass underside coated in white

Wood surface: several coats of lacquer with natural feel

Loading capacities: glass shelves 6 mm: max. 5 kg drawers up to 80 cm wide: max. 10 kg

wall units: max. 50 kg drawers over 80 cm wide: max. 25 kg

Lighting:

All lighting systems, apart from top-mounted lights, are permanently installed and wired into the furniture by VOGLAUER. Each illuminated element has a control gear or transformer and main power cable. The lamps (light source) in these lights cannot be replaced. Switching by contactless sensor switch.

Connection cable: wall mirror 2.5 m with angled EURO plug, mirror units 1.5 m with angled earthed (Schuko) plug.

Power/consumption: LED surface-mounted lights: 4.7 watts/each, LED strip (LED strings): 7.2 watts/metre

Colour temperature: neutral white (approx. 4000 kelvins)

<u>Energy consumption labelling:</u> The following applies to all VOGLAUER furniture with lighting: "This product contains a light source of **energy efficiency class F**". The light sources and the associated control gear can only be replaced by qualified personnel.

Wood-based materials - indoor climate:

VOGLAUER bathroom furniture is suitable for a normal bathroom climate. Short periods of elevated humidity will not harm the furniture as long as humidity is allowed to escape by providing adequate ventilation (e.g. after showering). Splash water, condensation or stagnant moisture must therefore be removed immediately with a dry cloth as any prolonged exposure will lead to swelling damage or mould.

Despite meticulous craftsmanship, wood is a living raw material that reacts to changes in humidity and adapts to the prevailing climate. This may unavoidably result in colour and texture variations, minor cracks, slight warping or open knots. To reduce warping or cracks to a minimum, solid wooden furniture should be exposed to the smallest possible fluctuations in temperature or humidity. The surface is protected by several coats of high-quality lacquer. They should be cleaned with a damp cloth or a soft moist brush in the direction of grain. Dirt should not be allowed to dry on and must be removed straight away.

Washbasin units - Corian (acrylic stone):

Acrylic stone consisting of acrylic resin and minerals (two thirds) extracted from bauxite (aluminium ore). Acrylic resin – is a fully hardened material. Acrylic resin is produced entirely without styrenes and plasticisers and is also used for medical bone implants. Unlike marble or ceramic, acrylic stone washbasins cannot crack or flake. One of the many positive properties of acrylic stone is its non-porous surface. This property means that acrylic stone does not absorb any liquids or dirt. Acrylic stone is extremely dirt-repellent and resistant, making it very easy to look after.

Important planning information:

- · To ensure proper fulfilment of the contract, all structural conditions, obstructions, dimensions and loads must be identified when ascertaining what is required.
- Identify the preliminary electrical work that is required for wiring and for connecting appliances (freely suspended lighting systems require surface-mounted or concealed cable ducting solutions). The mains power connection for lighting (socket, cable outlet) can be provided in the entire rear panel area behind the illuminated elements (rear-panel clearance for surface mirror approx. 32 mm, mirror cabinets approx. 23 mm).
- Electrified elements must have a distance of at least 60 cm from bath tub/shower. The safety regulations and standards applicable in the respective country must be observed.
- All <u>units with hinged doors can only be installed with a clearance from the wall</u> (as shown in the drawing) on the hinge side because as a result of the way in which they are designed, the doors protrude to the side on opening them.
- All dimensions stated in the product guide are theoretical approximate dimensions and may diverge from actual dimensions, especially as a result
 of cumulative tolerances. Handle or other insignificant component projections are not included in the overall dimensions.



Installing furniture

- All carcase elements must be fixed to the wall. VOGLAUER supplies the appropriate mounting accessories for solid brickwork or masonry. For stud walls, specialist
 fitters must obtain suitable wall plugs screws themselves. VOGLAUER assumes no liability for installation!
- Door hinges are nickel-plated and adjustable in 3 directions. However, for exact door fit, it is essential for furniture to be perfectly level and upright. Minor wall unevenness can be corrected with the mounting fittings. Any level differences resulting from protruding wall coverings, e.g. partial-height tiling, must be compensated for by means of suitable spacer profiles.
- The washbasin and base unit must be bonded together with a transparent, silicone-based neutral (solvent-free / neutrally cross-linking) joint sealant. Also use this joint sealant to protect all connection joints between the washbasin and adjacent components(joint requiring regular maintenance).

Remark: given their material properties, elastic joints must be regarded as maintenance joints requiring regular maintenance and are therefore not considered as sealing. The function of a joint requiring regular maintenance must be checked at regular intervals and the material must be replaced if necessary to avoid consequential damage. As the term implies, they require maintenance and have load limits. Joints requiring regular maintenance are not covered by the warranty!

VOGLAUER furniture quality certificate:



	with 1 tap hole (available without t	tap hole on request)	with drawer (recess for installations)	with drawer (recess for installations) Glass shelf	
Dimensional drawing: 1		⇒			
	C				
	W/D/H in cm: 64,4 / 55 / 12		W/D/H in cm: 64 / 55 / 28,6	W/D/H in cm: 84 / 55 / 63,4	
Description	Furniture washbasin	64, built-under basin	Vanity unit 64	Vanity unit 64, metal frame	
Waschtisch	Acrylic stone white	Glass white	-		
Item number	QB64MU-AW	QB64MU-GW	QW64M	QW64MR	
	(QU1)	Surcharge Waste	and overflow set with matching cover (CLOU system with lever for po	p-up waste)	
	(QP1)	Surcharge Perma	nent waste set with matching cover		



	with 1 tap hole (available without	tap hole on request)	with drawer (recess for installations)	with drawer (recess for installations) Glass shelf	
				Glass Stiell	
Dimensional drawing: 2					
		,		▎ ┃┃	
	W/D/H in cm:	96,4 / 55 / 12	W/D/H in cm: 96 / 55 / 28,6	W/D/H in cm: 116 / 55 / 63,4	
Description	Furniture weekhooin	06 huilt under beein	Vanity unit 06	Vanity unit 06 matel frame	
Description	Furniture washbasin	90, Duilt-under Dasin	Vanity unit 96	Vanity unit 96, metal frame	
Waschtisch	Acrylic stone white	Glass white			
Item number	QB96MU-AW	QB96MU-GW	QW96M	QW96MR	
	(QU1)	Surcharge Waste an	d overflow set with matching cover (CLOU system with lever for pop-	up waste)	
	(QP1)		nt waste set with matching cover		
	with 1 tap hole (available without		with drawer (recess for installations)	with drawer (recess for installations)	
	(arandolo mulout		(Community	Glass shelf	
	S	}			
Dimensional drawing: 3					
		\			
)			
	W/D/H in cm:	96 4 / 55 / 12	W/D/H in cm: 96 / 55 / 28.6	W/D/H in cm: 116 / 55 / 63,4	
		·	,		
Description	Furniture washbasin 96, built-und	der basin to one side, LH version	Vanity unit 96, LH version	Vanity unit 96, metal frame, LH version	
Waschtisch	Acrylic stone white	Glass white			
Item number	QB96EU-AW-L	QB96EU-GW-L	QW96E-L	QW96ER-L	
	(QU1)	Surcharge Waste an	d overflow set with matching cover (CLOU system with lever for pop-	up waste)	
	(QP1)	-	nt waste set with matching cover	,	
		<u> </u>			
	with 1 tap hole (available without	ap noie on request)	with drawer (recess for installations)	with drawer (recess for installations) Glass shelf	
Dimensional drawing: 3					
_					
		°			
	W/D/H in cm:	96.4 / 55 / 12	W/D/H in cm: 96 / 55 / 28,6	W/D/H in cm: 116 / 55 / 63,4	
		•			
Description	Furniture washbasin 96, built-und	ler basin to one side, RH version	Vanity unit 96, RH version	Vanity unit 96, metal frame, RH version	
Waschtisch	Acrylic stone white	Glass white		-	
Item number	QB96EU-AW-R	QB96EU-GW-R	QW96E-R	QW96ER-R	
			~ **	7	
	(QU1)	Surcharge Waste on	l d overflow set with matching cover (CLOU system with lever for pop-	Luin waste)	
				ар паохој	
	(QP1)	Surcharge Permane	nt waste set with matching cover		



	with 1 tap hole (available without	tap hole on request)	with drawer (recess for installations)	with drawer (recess for installations) Glass shelf
Dimensional drawing: 4	onal drawing: 4			
	W/D/H in cm:		W/D/H in cm: 128 / 55 / 28,6	W/D/H in cm: 148 / 55 / 63,4
Description	Furniture washbasin 1	128, built-under basin	Vanity unit 128	Vanity unit 128, metal frame
Waschtisch	Acrylic stone white	Glass white		-
Item number	QB12MU-AW	QB12MU-GW	QW12M	QW12MR
	(QU1)		d overflow set with matching cover (CLOU system with lever for pop-	up waste)
	(QP1)		nt waste set with matching cover	[m ,
Dimensional drawing: 5	with 1 tap hole (available without tap hole on request) assional drawing: 5		with drawer (recess for installations)	with drawer (recess for installations) Glass shelf
	w/D/H in cm:	128,4 / 55 / 12	W/D/H in cm: 128 / 55 / 28,6	W/D/H in cm: 148 / 55 / 63,4
Description	Furniture washbasin 128, built-un	der basin to one side, LH version	Vanity unit 128, LH version	Vanity unit 128, metal frame, LH version
Waschtisch	Acrylic stone white	Glass white		
Item number	QB12EU-AW-L	QB12EU-GW-L	QW12E-L	QW12ER-L
	(0.114)	Curcharge Wests on	d everflow and with matching cover (CLOH evertor with lever for non-	un woote)
	(QU1) (QP1)		d overflow set with matching cover (CLOU system with lever for pop- nt waste set with matching cover	up waste)
		<u> </u>	·	with drawn (as a section to the line)
Dimensional drawing: 5	with 1 tap hole (available without the state of the state	iap note on requesty	with drawer (recess for installations)	with drawer (recess for installations) Glass shelf
	W/D/H in cm:	o 128,4 / 55 / 12	W/D/H in cm: 128 / 55 / 28,6	W/D/H in cm: 148 / 55 / 63,4
Description	Furniture washbasin 128, built-un	der basin to one side, RH version	Vanity unit 128, RH version	Vanity unit 128, metal frame, RH version
Waschtisch	Acrylic stone white	Glass white		-
Item number	QB12EU-AW-R	QB12EU-GW-R	QW12E-R	QW12ER-R
	(QU1)		d overflow set with matching cover (CLOU system with lever for pop-	up waste)
	(QP1)	Surcharge Permaner	nt waste set with matching cover	



	with 2 tap holes (available without	tap holes on request)	with drawer (2x recess for installations)	with drawer (2x recess for installations) Glass shelf	
Dimensional drawing; 6					
	W/D/H in cm: 128,4 / 55 / 12		W/D/H in cm: 128 / 55 / 28,6	W/D/H in cm: 148 / 55 / 63,4	
Description	Double furniture washbas	•	Double washbasin vanity unit 128	Double washbasin vanity unit 128, metal frame	
Description	Double luffiture washbas	SIII 120, DUIII-UIIUEI DASIII	Double washbasiii vanity unit 120	Double washbashi vanity unit 120, metarirame	
Waschtisch	Acrylic stone white	Glass white		-	
Item number	QB12DU-AW	QB12DU-GW	QW12D	QW12DR	
	(QU2)	Surcharge 2 was	te and overflow sets with matching cover (CLOU system with lever for p	pop-up waste)	
	(QP2)	Surcharge 2 Perr	nanent waste sets with matching cover		



	with 1 tap hole (available without	ap hole on request)	with 2 drawers (recess for installations)	with 2 drawers (recess for installations)
				Glass shelf '
Dimensional drawing: 7				
	w/D/H in cm:	160,4 / 55 / 12	W/D/H in cm: 160 / 55 / 28,6	W/D/H in cm: 180 / 55 / 63,4
Description	Furniture washbasin 160, built-un	der basin to one side, LH version	Vanity unit 160, LH version	Vanity unit 160, metal frame, LH version
Waschtisch	Acrylic stone white	Glass white		
Item number	QB16EU-AW-L	QB16EU-GW-L	QW16E-L	QW16ER-L
	(QU1)		d overflow set with matching cover (CLOU system with lever for pop-	up waste)
	(QP1)		nt waste set with matching cover	
	with 1 tap hole (available without	ap hole on request)	with 2 drawers (recess for installations)	with 2 drawers (recess for installations) Glass shelf
Dimensional drawing: 7				
		•		
	W/D/H in cm:	160,4 / 55 / 12	W/D/H in cm: 160 / 55 / 28,6	W/D/H in cm: 180 / 55 / 63,4
Description	Furniture washbasin 160, built-un	der basin to one side, RH version	Vanity unit 160, RH version	Vanity unit 160, metal frame, RH version
Waschtisch	Acrylic stone white	Glass white		
Item number	QB16EU-AW-R	QB16EU-GW-R	QW16E-R	QW16ER-R
	(0114)	2 1 11 1	(0.01)	
	(QU1) (QP1)		d overflow set with matching cover (CLOU system with lever for pop- nt waste set with matching cover	up waste)
	with 2 tap holes (available without		with 2 drawers (2x recess for installations)	with 2 drawers (2x recess for installations)
	murz up noes (available miros)	The process of the questy	Will E didnots (Ex recess to installations)	Glass shelf
Dimensional drawing: 8				
	w/D/H in on:	© 160 4 / 55 / 12	WIDIH in care 450 / 55 / 99 C	W/D/H is see: 190 / EE / 62 A
	W/D/H in cm:	·	W/D/H in cm: 160 / 55 / 28,6	W/D/H in cm: 180 / 55 / 63,4
Description	Double furniture washbas		Double washbasin vanity unit 160	Double washbasin vanity unit 160, metal frame
Waschtisch	Acrylic stone white	Glass white		
Item number	QB16DU-AW	QB16DU-GW	QW16D	QW16DR
	[Surcharge 2 waste a	Ind overflow sets with matching cover (CLOU system with lever for po	L pp-up waste)
	(QP2)		ent waste sets with matching cover	1 1 1 1 1 1 1 1 1 1 1 1 1 1 1 1 1 1 1 1



	Centre panel adjustable glass shelves each Double power socket inside	Centre panel adjustable glass shelves each Double power socket inside	Centre panels adjustable glass shelves each Double power socket inside	3 Centre panels 2 adjustable glass shelves each 1 Double power socket inside
Front lighting Dimensional drawing: 13				
	W/D/H in cm: 64 / 16,2 / 64	W/D/H in cm: 96 / 16,2 / 64	W/D/H in cm: 128 / 16,2 / 64	W/D/H in cm: 160 / 16,2 / 64
Description	Mirror cabinet 64/64, 2-door, front lighting	Mirror cabinet 96/64, 2-door, front lighting	Mirror cabinet 128/64, 3-door, front lighting	Mirror cabinet 160/64, 4-door, front lighting
Item number	QSS64F	QSS96F	QSS12F	QSS16F
Surcharge for washbasin	aera lighting (Q-W64)	(Q-W96)	(Q-W12)	(Q-W16)
Top-mounted light Dimensional drawing: 13				
	W/D/H in cm: 64 / 16,2 / 64	W/D/H in cm: 96 / 16,2 / 64	W/D/H in cm: 128 / 16,2 / 64	W/D/H in cm: 160 / 16,2 / 64
Description	Mirror cabinet 64/64, 2-door, top-mounted light	Mirror cabinet 96/64, 2-door, 2 top-mounted lights	Mirror cabinet 128/64, 3-door, 2 top-mounted lights	Mirror cabinet 160/64, 4-door, 2 top-mounted lights
Item number	QSS64AU	QSS96AU	QSS12AU	QSS16AU
Surcharge for washbasin	aera lighting (Q-W64)	(Q-W96)	(Q-W12)	(Q-W16)
	1 Centre panel 2 adjustable glass shelves each 1 Double power socket inside	Centre panel adjustable glass shelves each Double power socket inside	Centre panels adjustable glass shelves each Double power socket inside	3 Centre panels 2 adjustable glass shelves each 1 Double power socket inside
Front lighting floor space with clear glass cover illuminated Dimensional drawing: 14				
	W/D/H in cm: 64 / 16,2 / 80	W/D/H in cm: 96 / 16,2 / 80	W/D/H in cm: 128 / 16,2 / 80	W/D/H in cm: 160 / 16,2 / 80
Description	Mirror cabinet with shelf 64/80, 2-door, front lighting	Mirror cabinet with shelf 96/80, 2-door, front lighting	Mirror cabinet with shelf 128/80, 3-door, front lighting	Mirror cabinet with shelf 160/80, 4-door, front lighting
Item number	QSE64F	QSE96F	QSE12F	QSE16F
0	P.hr (0.110.0)	(0.1100)	(0.1110)	(0.111/00)
Surcharge for washbasin	aera lighting (Q-W64)	(Q-W96)	(Q-W122)	(Q-W162)
Top-mounted light floor space with clear glass cover illuminated Dimensional drawing: 14				
	WIDTH:	MIDILL COLLEGE	W/DILL: 400 / / 2 2 1 2 2	W/DILL: 400 L400 L
	W/D/H in cm: 64 / 16,2 / 80 Mirror cabinet with shelf 64/80,	W/D/H in cm: 96 / 16,2 / 80 Mirror cabinet with shelf 96/80,	W/D/H in cm: 128 / 16,2 / 80 Mirror cabinet with shelf 128/80,	W/D/H in cm: 160 / 16,2 / 80 Mirror cabinet with shelf 160/80,
Description	2-door, top-mounted light	2-door, 2 top-mounted lights	3-door, 2 top-mounted lights	4-door, 2 top-mounted lights
Item number	QSE64AU	QSE96AU	QSE12AU	QSE16AU
	<u> </u>		(0.1140)	(0.1140)
Surcharge for washbasin	aera lighting (Q-W64)	(Q-W96)	(Q-W12)	(Q-W16)

	Centre panel adjustable glass shelves each Double power socket inside	Centre panel adjustable glass shelves each Double power socket inside	2 Centre panels 2 adjustable glass shelves each 1 Double power socket inside	
Front lighting 3 illuminated glass shelves on each side, lower shelf with clear glass cover Dimensional drawing: 15				
	W/D/H in cm: 96 / 16,2 / 80	W/D/H in cm: 128 / 16,2 / 80	W/D/H in cm: 160 / 16,2 / 80	
Description	Mirror cabinet with shelf 96/80, 2-door, front lighting	Mirror cabinet with shelf 128/80, 2-door, front lighting	Mirror cabinet with shelf 160/80, 3-door, front lighting	
Item number	QSR96F	QSR12F	QSR16F	
Surcharge for washbasin	aera lighting (Q-W96)	(Q-W12)	(Q-W162)	
Top-mounted light 3 illuminated glass shelves on each side, lower shelf with clear glass cover Dimensional drawing: 15	W/D/H in cm: 96 / 16,2 / 80	W/D/H in cm: 128 / 16,2 / 80	W/D/H in cm: 160 / 16,2 / 80	
Description	Mirror cabinet with shelf 96/80, 2-door, top-mounted light	Mirror cabinet with shelf 128/80, 2-door, 2 top-mounted lights	Mirror cabinet with shelf 160/80, 3-door, 2 top-mounted lights	
Item number	QSR96AU	QSR12AU	QSR16AU	
Surcharge for washbasin	aera lighting (Q-W96)	(Q-W12)	(Q-W16)	
suitable accessories for mirror cabinets	MIDIL in any 20 / 44 / 7	WDILLin art 20 /44 / 7	Suitable for: QSS64, QSS16. QSE64, QSE16. QSR96., QSR19.	Suitable for: QSS96, QSS12, QSE96, QSE12, QSR12, QSR16.
Description	W/D/H in cm: 28 / 11 / 7 Make-up insert 28/11 cm	W/D/H in cm: 28 / 11 / 7 Make-up tray, wood 28/11 cm	W/D/H in cm: 28,6 / 11 / 15 Hairdryer insert 28/11 cm	W/D/H in cm: 44,6 / 11 / 15 Hairdryer insert 44/11 cm
Item number	BSE28	BSS28	BFE28	BFE44
ROM HUMBOI	DOL20	50020	DI L20	DI L99



		Г	Г		
Front lighting Dimensional drawing: 12	W/D/H in cm: 64 / 5,2 / 64	W/D/H in cm: 96 / 5,2 / 64	W/D/H in cm: 128 / 5,2 / 64	W/D/H in cm: 160 / 5,2 / 64	
Description	Mirror 64/64, front lighting	Mirror 96/64, front lighting	Mirror 128/64, front lighting	Mirror 160/64, front lighting	
Item number	QSP64F	QSP96F	QSP12F	QSP16F	
Surcharge for washbasin	aera lighting (Q-W64)	(Q-W96)	(Q-W12)	(Q-W16)	
Top-mounted light Dimensional drawing: 12	W/D/H in cm: 64 / 5,2 / 64	W/D/H in cm: 96 / 5,2 / 64	W/D/H in cm: 128 / 5,2 / 64	W/D/H in cm: 160 / 5,2 / 64	
Description	Mirror 64/64, with top-mounted light	Mirror 96/64, 2 top-mounted lights	Mirror 128/64, 2 top-mounted lights	Mirror 160/64, 2 top-mounted lights	
Item number	QSP64AU	QSP96AU	QSP12AU	QSP16AU	
Surcharge for washbasin	aera lighting (Q-W64)	(Q-W96)	(Q-W12)	(Q-W16)	
Front lighting floor space with clear glass cover Dimensional drawing: 12					
	W/D/H in cm: 64 / 16,2 / 69,5	W/D/H in cm: 96 / 16,2 / 69,5	W/D/H in cm: 128 / 16,2 / 69,5	W/D/H in cm: 160 / 16,2 / 69,5	
Description	Mirror with shelf 64/69, front lighting	Mirror with shelf 96/69, front lighting	Mirror with shelf 128/69, front lighting	Mirror with shelf 160/69, front lighting	
Item number	QSA64F	QSA96F	QSA12F	QSA16F	
Surcharge for washbasin	aera lighting (Q-W64)	(Q-W96)	(Q-W12)	(Q-W16)	
Top-mounted light floor space with clear glass cover Dimensional drawing: 12					
	W/D/H in cm: 64 / 16,2 / 69,5	W/D/H in cm: 96 / 16,2 / 69,5	W/D/H in cm: 128 / 16,2 / 69,5	W/D/H in cm: 160 / 16,2 / 69,5	
Description	Mirror with shelf 64/69, top-mounted light	Mirror with shelf 96/69, 2 top-mounted lights	Mirror with shelf 128/69, 2 top-mounted lights	Mirror with shelf 160/69, 2 top-mounted lights	
Item number	QSA64AU	QSA96AU	QSA12AU	QSA16AU	
Curchargo for weekhoein	pora lighting (O.M.C.A.)	(O IMOR)	/O W49\	/AWW.0/	
Surcharge for washbasin	aera lighting (Q-W64)	(Q-W96)	(Q-W12)	(Q-W16)	



Plate with recess for								
installations								
Dimensional drawing:								
	W/D/H in cm: 64 / 50 / 21		W/D/H in cm: 96 /	50 / 21	W/D/H	in cm: 128 / 50 / 21		
Description	Wall-hung low cabinet 64/21, 1 dra	awer	Wall-hung low cabinet 9	6/21, 1 drawer	Wall-hung low	cabinet 128/21, 1 drawer		
Item number	QU64		QU96			QU12		
Mounting with metal wall brackets				=				
	4		4	•		•	1	•
	W/D/H in cm: 63,9 / 40 / 2,7		W/D/H in cm: 95,9	/ 40 / 2,7	W/D/H in	cm: 127,9 / 40 / 2,7		W/D/H in cm: 159,9 / 40 / 2,7
Description	Shelf 64		Shelf 96			Shelf 128		Shelf 160
Item number	QF64		QF96			QF12		QF16
		T		T		T		
Doors protrude on hinge side when opened (5 cm clearance from wall must be allowed)	2 adjustable glass shelves	2 adjusta	ible glass shelves	2 adjustable glass open part: 2 fixid sl	shelves nelfes	2 adjustable glass shelves open part: 2 fixed shelfes		1 Centre panel 2 adjustable glass shelves each
	W/D/H in cm: 32 / 35 / 96	w	/D/H in cm: 32 / 35 / 96	W/D/H in cm	n: 48 / 35 / 96	W/D/H in cm: 48 / 35 /	96	W/D/H in cm: 64 / 35 / 96
Description	Highboard 32, door mounted on left	Highboa	ard 32, door mounted on right		1 door, open at mounted on left	Highboard 48, 1 door, oper side, door mounted on r		Highboard 64, 2-door
Item number	QHB32H-L		QHB32H-R	QHB	48H-L	QHB48H-R		QHB64H
<u> </u>								
	ornal drawar			(0 630)				(O \$30)*
Surcharge for double inte		1 adjusta	ishle glass shelf	(Q-S30)	shelves	2 adjustable plass shelves		(Q-S30)*
	1 adjustable glass shelf open shelf	1 adjusta open she	able glass shelf	(Q-S30) 2 adjustable glass open part: 2 fixid sl	shelves nelfes	2 adjustable glass shelves open part: 2 fixid shelfes		(Q-S30)* 1 Centre panel 2 adjustable shelves each
Surcharge for double inte Doors protrude on hinge side when opened (5 cm clearance from wall must be allowed)	1 adjustable glass shelf open shelf W/D/H in cm: 32 / 35 / 96	open she	//D/H in cm: 32 / 35 / 96	2 adjustable glass open part: 2 fixid sl	n: 48 / 35 / 96	open part: 2 fixid shelfes W/D/H in cm: 48 / 35 /	96	1 Centre panel 2 adjustable shelves each W/D/H in cm: 64 / 35 / 96
Surcharge for double inte Doors protrude on hinge side when opened (5 cm clearance from wall must be allowed) Description	1 adjustable glass shelf open shelf W/D/H in cm: 32 / 35 / 96 Highboard 32, open at the bottom, door mounted on left	opeń she	J/D/H in cm: 32 / 35 / 96 ghboard 32, open at the m, door mounted on right	2 adjustable glass open part: 2 fixid sl	nelfes n: 48 / 35 / 96 door, open at the r mounted on left	w/D/H in cm: 48 / 35 / Highboard 48, 1 door, oper side, mirror, door mounted	96	1 Centre panel 2 adjustable shelves each W/D/H in cm: 64 / 35 / 96 Highboard 64, 2-door, open at the bottom
Surcharge for double inte Doors protrude on hinge side when opened (5 cm clearance from wall must be allowed)	1 adjustable glass shelf open shelf W/D/H in cm: 32 / 35 / 96 Highboard 32, open at the	opeń she	//D/H in cm: 32 / 35 / 96 ghboard 32, open at the	2 adjustable glass open part: 2 fixid sl	n: 48 / 35 / 96 door, open at the	open part: 2 fixid shelfes W/D/H in cm: 48 / 35 / Highboard 48, 1 door, open	96	1 Centre panel 2 adjustable shelves each W/D/H in cm: 64 / 35 / 96 Highboard 64, 2-door,
Surcharge for double inte Doors protrude on hinge side when opened (5 cm clearance from wall must be allowed) Description	1 adjustable glass shelf open shelf W/D/H in cm: 32 / 35 / 96 Highboard 32, open at the bottom, door mounted on left QHB32U-L	opeń she	J/D/H in cm: 32 / 35 / 96 ghboard 32, open at the m, door mounted on right	2 adjustable glass open part: 2 fixid sl	nelfes n: 48 / 35 / 96 door, open at the r mounted on left	w/D/H in cm: 48 / 35 / Highboard 48, 1 door, oper side, mirror, door mounted	96	1 Centre panel 2 adjustable shelves each W/D/H in cm: 64 / 35 / 96 Highboard 64, 2-door, open at the bottom
Surcharge for double inte Doors protrude on hinge side when opened (5 cm clearance from wall must be allowed) Description Item number	1 adjustable glass shelf open shelf W/D/H in cm: 32 / 35 / 96 Highboard 32, open at the bottom, door mounted on left QHB32U-L emal drawer open shelf 1 adjustable glass shelf	W High botto	J/D/H in cm: 32 / 35 / 96 ghboard 32, open at the om, door mounted on right QHB32U-R	2 adjustable glass open part: 2 fixid sl	nelfes n: 48 / 35 / 96 door, open at the r mounted on left	w/D/H in cm: 48 / 35 / Highboard 48, 1 door, oper side, mirror, door mounted	96 n at the on right	1 Centre panel 2 adjustable shelves each W/D/H in cm: 64 / 35 / 96 Highboard 64, 2-door, open at the bottom
Doors protrude on hinge side when opened (5 cm clearance from wall must be allowed) Description Item number Doors protrude on hinge side when opened (5 cm clearance from wall must be allowed)	1 adjustable glass shelf open shelf W/D/H in cm: 32 / 35 / 96 Highboard 32, open at the bottom, door mounted on left QHB32U-L emal drawer open shelf 1 adjustable glass shelf W/D/H in cm: 32 / 35 / 96 Highboard 32, open at the	w High	J/D/H in cm: 32 / 35 / 96 ghboard 32, open at the om, door mounted on right QHB32U-R Bif bible glass shelf J/D/H in cm: 32 / 35 / 96 board 32, open at the top,	2 adjustable glass open part: 2 fixid sl	nelfes n: 48 / 35 / 96 door, open at the r mounted on left	w/D/H in cm: 48 / 35 / Highboard 48, 1 door, oper side, mirror, door mounted	96 n at the on right	1 Centre panel 2 adjustable shelves each W/D/H in cm: 64 / 35 / 96 Highboard 64, 2-door, open at the bottom QHB64U 1 Centre panel 2 adjustable shelves each
Doors protrude on hinge side when opened (5 cm clearance from wall must be allowed) Description Item number Surcharge for double inte Doors protrude on hinge side when opened (5 cm clearance from wall must be allowed)	1 adjustable glass shelf open shelf W/D/H in cm: 32 / 35 / 96 Highboard 32, open at the bottom, door mounted on left QHB32U-L emal drawer open shelf 1 adjustable glass shelf W/D/H in cm: 32 / 35 / 96	w High	J/D/H in cm: 32 / 35 / 96 ghboard 32, open at the m, door mounted on right QHB32U-R elf able glass shelf J/D/H in cm: 32 / 35 / 96	2 adjustable glass open part: 2 fixid sl	nelfes n: 48 / 35 / 96 door, open at the r mounted on left	w/D/H in cm: 48 / 35 / Highboard 48, 1 door, oper side, mirror, door mounted	96 n at the on right	1 Centre panel 2 adjustable shelves each W/D/H in cm: 64 / 35 / 96 Highboard 64, 2-door, open at the bottom QHB64U 1 Centre panel 2 adjustable shelves each W/D/H in cm: 64 / 35 / 96
Doors protrude on hinge side when opened (5 cm clearance from wall must be allowed) Description Item number Doors protrude on hinge side when opened (5 cm clearance from wall must be allowed) Description Description Description Item number	1 adjustable glass shelf open shelf W/D/H in cm: 32 / 35 / 96 Highboard 32, open at the bottom, door mounted on left QHB32U-L emal drawer open shelf 1 adjustable glass shelf W/D/H in cm: 32 / 35 / 96 Highboard 32, open at the top, door mounted on left	w High	J/D/H in cm: 32 / 35 / 96 ghboard 32, open at the om, door mounted on right QHB32U-R Plif able glass shelf J/D/H in cm: 32 / 35 / 96 board 32, open at the top, door mounted on right QHB32O-R	2 adjustable glass open part: 2 fixid sl	nelfes n: 48 / 35 / 96 door, open at the r mounted on left	w/D/H in cm: 48 / 35 / Highboard 48, 1 door, oper side, mirror, door mounted	96 n at the on right	1 Centre panel 2 adjustable shelves each W/D/H in cm: 64 / 35 / 96 Highboard 64, 2-door, open at the bottom QHB64U 1 Centre panel 2 adjustable shelves each W/D/H in cm: 64 / 35 / 96 Highboard 64, 2-door, open at the top



	3 adjustable glass shelves	3 adjustable glass shelves	3 adjustable glass shelves open part: 3 fixid shelfes	3 adjustable glass shelves open part: 3 fixid shelfes	1 Centre panel 3 adjustable glass shelves each
Doors protrude on hinge side when opened (5 cm clearance from wall must be allowed)					
	W/D/H in cm: 32 / 35 / 128	W/D/H in cm: 32 / 35 / 128	W/D/H in cm: 48 / 35 / 128	W/D/H in cm: 48 / 35 / 128	W/D/H in cm: 64 / 35 / 128
Description	Mid height cabinet 32, door mounted on left	Mid height cabinet 32, door mounted on right	Mid height cabinet 48, 1 door, open at the side, door mounted on left	Mid height cabinet 48, 1 door, open at the side, door mounted on right	Mid height cabinet 64, 2-door
Item number	QMS32H-L	QMS32H-R	QMS48H-L	QMS48H-R	QMS64H
Surcharge for double inte	rnal drawer		(Q-S30)		(Q-S30)*
	3 adjustable glass shelves	3 adjustable glass shelves	3 adjustable glass shelves open part: 3 fixid shelfes	3 adjustable glass shelves open part: 3 fixid shelfes	
Doors protrude on hinge side when opened (5 cm clearance from wall must be allowed)					
	W/D/H in cm: 32 / 35 / 128	W/D/H in cm: 32 / 35 / 128	W/D/H in cm: 48 / 35 / 128	W/D/H in cm: 48 / 35 / 128	
Description	Mid height cabinet 32, mirror front, door mounted on left	Mid height cabinet 32, mirror front, door mounted on right	Mid height cabinet 48, 1 door, open at the side, mirror, door mounted on left	Mid height cabinet 48, 1 door, open at the side, mirror, door mounted on right	
Item number	QMS32S-L	QMS32S-R	QMS48S-L	QMS48S-R	



	4 adjustable glass shelves	4 adjustable glass shelves	4 adjustable glass sopen part: 3 fixid sh	shelves nelfes	4 adjustable open part: 3 f	glass shelves ixid shelfes	1 Centre panel 4 adjustable glass shelves each
Doors protrude on hinge side when opened (5 cm clearance from wall must be allowed)	W/D/H in cm: 32 / 35 / 160	W/D/H in cm: 32 / 35 / 160	W/D/H in cm	48/35/160	W/D/H	in cm: 48 / 35 / 160	W/D/H in cm: 64 / 35 / 160
Description	Tall cabinet 32, door mounted on left	Tall cabinet 32, door mounted on righ		1 door, open at mounted on left		et 48, 1 door, open at door mounted on right	Tall cabinet 64, 2-door
Item number	QHS32H-L	QHS32H-R	QHS4	18H-L	(QHS48H-R	QHS64H
Surcharge for double inter	rnal drawer		(Q-S30)				(Q-S30)*
	4 adjustable glass shelves	4 adjustable glass shelves	4 adjustable glass sopen part: 3 fixid sh		4 adjustable open part: 3 f	glass shelves ixid shelfes	
Doors protrude on hinge side when opened (5 cm clearance from wall must be allowed)	W/D/H in cm: 32 / 35 / 160	W/D/H in cm: 32 / 35 / 160	W/D/H in cm	48/35/160		in cm: 48 / 35 / 160	
Description	Tall cabinet 32, mirror front, door mounted on left	Tall cabinet 32, mirror front, door mounted on right	Tall cabinet 48, 1 side, mirror, doo	door, open at the r mounted on left		48, 1 door, open at the door mounted on right	
Item number	QHS32S-L	QHS32S-R	QHS	18S-L	(QHS48S-R	
Surcharge for double inter	rnal drawer		(Q-S30)				
Doors protrude on hinge side when opened (5 cm clearance from wall must be allowed)	W/D/H in cm: 32 / 35 / 160	m: 1 adjustable glass shelv bottom: 1 open part	stable glass shelves adjustable glass shelv 3 fixid shelfes	top: 3 adjustable gli bottom: 1 adjustab open part: 3 fixid sh w/D/H in cm: 48	le glass shelv leifes	top: 3 adjustable glass she bottom: 1 adjustable glass open part: 3 fixid shelfes	bottom: 1 adjustable glass shelv open part: 3 fixid shelfes W/D/H in cm: 48 / 35 / 160
Description			binet 48, 2 doors, at the side, Tür li	Tall cabinet 48, open at the sid		Tall cabinet 48, 2 doors, at the side, mirror, Tür	
Item number	QHS32T-L	QHS32T-R	QHS48T-L	QHS481	r-R	QHS48K-L	QHS48K-R
Surcharge for tilt-open lau	indry bin instead of bottom door			(Q-K30)			



Finiting and ablasts with dispositioning money (10)g ### With more \$41 145 5 3 39 ### With more \$41 145 5 30 30 ### With more \$41 145 5 30							
Description Wall sharl 64 on Wall sharl 64 on Wall sharl 64 on Wall sharl 64 on Wall sharl 65 on Wall sharl 128 BWS12 BWS16 Hegyrx 12 on Wall sharl 64 on Wall sharl 65 on Wall sharl 128 BWS16 Hegyrx 12 on Wall sharl 64 on Wall sharl 64 on Wall sharl 128 Wall sharl 64 on Wall sharl 128 Wal	with clip-on fitting Max. total loading						
Mode BWS64 BWS95 BWS12 BWS16		W/D/H in cm: 64 / 14,5 / 3,9	W/D/H in cm:	96 / 14,5 / 3,9	W/D/H in cm:	128 / 14,5 / 3,9	W/D/H in cm: 160 / 14,5 / 3,9
Hage: 12 cm WIDH in cm 45 (15) (25 ft WIDH in cm 51 (25) (25 ft WIDH in cm 51 (25 ft WIDH in cm 5	Description	Wall shelf 64 cm	Wall she	elf 96 cm	Wall sh	nelf 128	Wall shelf 160
WitCH in crit 12,7 (20,9 (10,4) Description Hard yer nest for cabried with open side Base feet set (4 feet 12 cm) WitCH in crit 22,7 (20,9 (10,4) WitCH in crit 23,7 (20,9 (10,4) WitCH in crit 23,7 (20,9 (10,4) WitCH in crit	Item number	BWS64	BW	S96	BW	S12	BWS16
WitCH in crit 12,7 (20,9 (10,4) Description Hard yer nest for cabried with open side Base feet set (4 feet 12 cm) WitCH in crit 22,7 (20,9 (10,4) WitCH in crit 23,7 (20,9 (10,4) WitCH in crit 23,7 (20,9 (10,4) WitCH in crit							
Description Hairdryer insert for cabinet with open side Item number QFE48 BSF12 BSD32 BW45 Max. total loading capacity 10 kg Max. total loading capacity 10 kg Max. total loading capacity 10 kg W/DH in orn. 48 / 16 / 26,5 W/DH in orn. 6 / 49 / 2,5 Connection 1 1/4-inch Coverboard, venered, edged all round) Max. tength 26 / orn Metrial thickness: 14, 20 or 23 mm W/Hen cutting to size at a later date, the cut used eage must be protected against the penetration of moisture! (Alleased of in will be charged) Description Hand towel holder for vanity unit cubinet Surcharge Permanent waste set Filler panel, both sides venereded Cover Acrylic store white BANA-AW BANA-GW BAPA-AW BAPA-AW BAPA-AW BAPA-AW BAPA-AW BAPA-AW				79	62777 62777	######################################	Mobile, with 4 casters With removable internal linen bag.
Substitution Subs		W/D/H in cm: 13,7 / 30,9 / 10,4			W/D/H in cm:	31,6 / 21 / 195	W/D/H in cm: 45 / 45 / 60
Max. total loading capacity 10 kg Max. total loading capacity 10 kg Max. total loading capacity 10 kg MiDH in cmr. 48/18/26,6 WIDH in cmr. 48/18/26,6 Connection 11/4-inch Max. length 25/2 cm Max. leng	Description	Hairdryer insert for cabinet with open side	Base feet set	(4 feet 12 cm)			Laundry cube 45 with clap lid
WiDH in cm: 48 / 16 / 26,6 WiDH in cm: 48 / 16 / 109 WiDH in cm: 37 / 35 / 184,6 Description Hand towel holder with 1 rime Hand towel holder with 3 rime Hand towel rack with drawer 37/185 cm Surface mounted plug socket w. connection cable tem number OHH1 Can be fitted on left and right Can be fitted on left and right Can be fitted on left and right WiDH in cm: 6 / 49 / 2,5 WiDH in cm: 6 / 49 / 2,5 Description Hand towel holder for vanily unit cabinet Surcharge Waste and overflow set Surcharge Permanent waste set Cover Acrylic stone white Glass white BAUA-AW BAUA-GW BAPA-AW BAPA-GW Surface mounted plug socket w. connection cable Surface mounted plug socket w. connection cable Cover — Acrylic stone white Glass white Surcharge Permanent waste set Filler panel, both sides veneered Elses white BLBS	Item number	QFE48	BSI	F12	BSD32		BW45
WiDH in cm: 48 / 16 / 26,6 WiDH in cm: 48 / 16 / 109 WiDH in cm: 37 / 35 / 184,6 Description Hand towel holder with 1 rime Hand towel holder with 3 rime Hand towel rack with drawer 37/185 cm Surface mounted plug socket w. connection cable tem number OHH1 Can be fitted on left and right Can be fitted on left and right Can be fitted on left and right WiDH in cm: 6 / 49 / 2,5 WiDH in cm: 6 / 49 / 2,5 Description Hand towel holder for vanily unit cabinet Surcharge Waste and overflow set Surcharge Permanent waste set Cover Acrylic stone white Glass white BAUA-AW BAUA-GW BAPA-AW BAPA-GW Surface mounted plug socket w. connection cable Surface mounted plug socket w. connection cable Cover — Acrylic stone white Glass white Surcharge Permanent waste set Filler panel, both sides veneered Elses white BLBS							
Can be fitted on left and right Can				W/D/H in cm:	37 / 35 / 184,6	Schuko (earthed) power socket in silver grey for screw-mounting to flap cover. 190 cm connection lead with Schuko (earthed) angled plug	
Can be fitted on left and right Can	Description	Hand towel holder with 1 rime	Hand towel hol	der with 3 rime	Hand towel rack wit	th drawer 37/185 cm	Surface mounted plug socket w. connection cable
Can be fitted on left and right Connection 1 1/4-inch Only suitable for built-under basin Which in cm: 6 / 49 / 2,5 Description Hand towel holder for vanity unit cabinet Cut Du system with lever (for pop-up waste set) Connection 1 1/4-inch Only suitable for built-under basin When cutting to size at a later date, the cut edge must be protected against the penetration of moisture! (At least 0.5 m² will be charged) Cover Acrylic stone white Glass white Acrylic stone white Glass white Glass white BAUA-AW BAUA-AW BAPA-AW BAPA-GW BAPA-GW Groeboard, veneered, edged all round) Max. length 252 cm max. width 110 cm Max. length 252 cm							
Description Hand towel holder for vanity unit cabinet Surcharge Waste and overflow set Surcharge Permanent waste set Filler panel, both sides veneered Cover Acrylic stone white Glass white Acrylic stone white Glass white Item number BHH49 BAUA-AW BAUA-GW BAPA-AW BAPA-GW BLBS		Can be fitted on left and right	CLOU system with lever Connection 1 1/4-inch	(for pop-up waste set)			(coreboard, veneered, edged all round) Max. length 252 cm max. width 110 cm Material thickness: 14, 20 or 23 mm When cutting to size at a later date, the cut edge must be protected against the penetration of moisture!
Cover Acrylic stone white Glass white Acrylic stone white Glass white Item number BHH49 BAUA-AW BAUA-GW BAPA-AW BAPA-GW BLBS	Description	Hand towel holder for vanity unit cabinet	Surcharge Waste	and overflow set	Surcharge Perm	nanent waste set	Filler panel, both sides veneered
Item number BHH49 BAUA-AW BAUA-GW BAPA-AW BAPA-GW BLBS						1	
(per m²)	Item number	BHH49	-	BAUA-GW		BAPA-GW	BLBS
							(per m²)



Suggestion (illustrated) consisting of:	1x QW96E-L Vanity unit 96, LH version 1x QU96 Wall-hung low cabinet 9	6/21, 1 drawer		1x QB96MU 1x QW96M 1x QF96	Furniture washbasin 96, built- Vanity unit 96 Shelf 96 Mirror cabinet with shelf 96/8/		
Washbasin with tap hole (available without tap hole on request)	1x QSP96AU Mirror 96/64, 2 top-mounted lights		Dimensional drawing 3, 11, 12	1x QSR96F Mirror cabinet with shelf 96/80, 2-door, front lighting W/D/H in cm: 96,4 / 55 / 200		Dimensional drawing 2, 15	
Description	S	uggestion 22			Sugges	tion 25	
Waschtisch	Acrylic stone white	Glass white		Acrylic stone white Glass white			
Item number	QB23-AW-L	QB23-GW-L			QB25-AW	QB25-GW	
		100000			4	4	
Surcharge for waste and	overflow system	(QU1)				(QU1)	
Surcharge for Permanent		(QP1)				(QP1)	
Surcharge for washbasin		(Q-W96)		(Q-W96)			
Outcharge for washbasiii	acia lighting	(4-1130)				(4-1130)	
Suggestion (illustrated) consisting of:	1x QB96MU Furniture washbasin 96, built-under basin 1x QW96M Vanity unit 96 1x QSE96F Mirror cabinet with shelf 96/80, 2-door, front lighting			1x QB96MU Furniture washbasin 96, built-under basin 1x QW96MR Vanity unit 96, metal frame 1x QSR96F Mirror cabinet with shelf 96/80, 2-door, front lighting			
Washbasin with tap hole (available without tap hole on request)			Dimensional drawing 2, 14			Dimensional drawing 2, 15	
	W/D/H ii	n cm: 96,4 / 55 / 200	Ë		W/D/H in cm:	116 / 55 / 200	i.i.
Description	Suggestion 28		Suggestion 31				
Waschtisch	Acrylic stone white	Glass white		ļ ,	Acrylic stone white	Glass white	
Item number	QB28-AW	QB28-GW			QB31-AW	QB31-GW	
		(200)				(2.1.1)	
Surcharge for waste and overflow system (QU1)		(QU1)					
Surcharge for Permanent waste set (QP1)		(QP1)					
Surcharge for washbasin	vashbasin aera lighting (Q-W96)					(Q-W96)	
Suggestion (illustrated) consisting of: Washbasin with tap hole	1x QB96EU-L Furniture washbasin 96 1x QW96ER-L Vanity unit 96, metal fra 1x QU64 Wall-hung low cabinet 6 1x QSA96F Mirror with shelf 96/69,	4/21, 1 drawer	2				
(available without tap hole on request)		n cm: 116 / 55 / 193	Dimensional drawing 3, 11, 12				
Description	S	uggestion 34					

Glass white

QB34-GW-L

(QU1)

(QP1) (Q-W96)

Waschtisch

Item number

Surcharge for waste and overflow system
Surcharge for Permanent waste set

Surcharge for washbasin aera lighting

Acrylic stone white QB34-AW-L



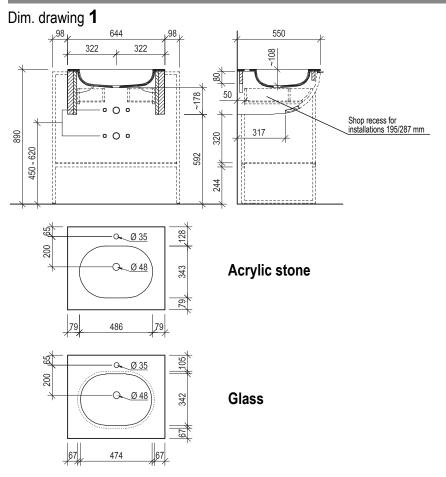
Suggestion (illustrated) consisting of:	1x QB12EU-L Furniture washbasin 128, built 1x QW12E-L Vanity unit 128, LH version 1x QU12 Wall-hung low cabinet 128/21 1x QSP12F Mirror 128/64, front lighting	t-under basin to one side, LH version , 1 drawer	1x QB12EU-L 1x QW12E-L 1x QF12 1x QSR12F	Furniture washbasin 128, buil Vanity unit 128, LH version Shelf 128 Mirror cabinet with shelf 128/8	It-under basin to one side, LH version	
Washbasin with tap hole (available without tap hole on request)		128,4 / 55 / 193	6 6 6 6 6 6 6 6 6 6 6 6 6 6 6 6 6 6 6 6			Dimensional drawing 5, 15
	W/D/H in cm: 1	128,4 / 55 / 193		W/D/H in cm: 1	128,4 / 55 / 200	Dimensior
Description	Suggestion 40		Suggestion 43			
Waschtisch	Acrylic stone white	Glass white	,	Acrylic stone white	Glass white	
Item number	QB40-AW-L	QB40-GW-L		QB43-AW-L	QB43-GW-L	
Surcharge for waste and o	overflow system	(QU1)			(QU1)	
Surcharge for Permanent	t waste set	(QP1)			(QP1)	
Surcharge for washbasin		(Q-W12)			(Q-W12)	
Suggestion (illustrated) consisting of:	1x QB12DU Double furniture washbasin 12 1x QW12D Double washbasin vanity unit 1x QSS12F Mirror cabinet 128/64, 3-door,	128	1x QB12MU 1x QW12MR 1x QSR12F	Furniture washbasin 128, buil Vanity unit 128, metal frame Mirror cabinet with shelf 128/6		
Washbasin with tap hole (available without tap hole on request)			2			14, 15
		i i i i i i i i i i i i i i i i i i i				drawin
	W/D/H in cm: 1	128,4 / 55 / 193		W/D/H in cm:	148 / 55 / 200	Dimensional
Description	W/D/H in cm: 1			W/D/H in cm: Sugges		Dimensional
Description Waschtisch						Dimensional
	Sugges	stion 46		Sugges	stion 49	Dimensional
Waschtisch Item number	Sugges Acrylic stone white QB46-AW	stion 46 Glass white QB46-GW		Sugges Acrylic stone white	Glass white QB49-GW	Dimensional
Waschtisch Item number Surcharge for waste and of	Sugges Acrylic stone white QB46-AW overflow system	Glass white QB46-GW (QU2)		Sugges Acrylic stone white	Glass white QB49-GW	Dimensional drawing 4, 15
Waschtisch Item number Surcharge for waste and of Surcharge for Permanent	Sugges Acrylic stone white QB46-AW overflow system t waste set	Glass white QB46-GW (QU2) (QP2)		Sugges Acrylic stone white	Glass white QB49-GW (QU1) (QP1)	Dimensional
Waschtisch Item number Surcharge for waste and of	Sugges Acrylic stone white QB46-AW overflow system t waste set	Glass white QB46-GW (QU2)		Sugges Acrylic stone white	Glass white QB49-GW	Dimensional
Waschtisch Item number Surcharge for waste and of Surcharge for Permanent	Acrylic stone white QB46-AW overflow system t waste set aera lighting 1x QB12MU Furniture washbasin 128, built 1x QW12MR Vanity unit 128, metal frame	Glass white QB46-GW (QU2) (QP2) (Q-W12)		Sugges Acrylic stone white	Glass white QB49-GW (QU1) (QP1) (Q-W12) 28, built-under basin 128, metal frame 1 drawer	Dimensional
Waschtisch Item number Surcharge for waste and of Surcharge for Permanent Surcharge for washbasin Suggestion (illustrated) consisting of:	Acrylic stone white QB46-AW overflow system t waste set aera lighting 1x QB12MU Furniture washbasin 128, built 1x QW12MR Vanity unit 128, metal frame	Glass white QB46-GW (QU2) (QP2) (Q-W12) t-under basin	1x QB12DU 1x QW12DR 1x QU64	Sugges Acrylic stone white QB49-AW Double furniture washbasin 1: Double washbasin vanity unit Wall-hung low cabinet 64/21,	Glass white QB49-GW (QU1) (QP1) (Q-W12) 28, built-under basin 128, metal frame 1 drawer	
Waschtisch Item number Surcharge for waste and of Surcharge for Permanent Surcharge for washbasin Suggestion (illustrated) consisting of:	Acrylic stone white QB46-AW overflow system t waste set aera lighting 1x QB12MU Furniture washbasin 128, built 1x QW12MR Vanity unit 128, metal frame	Glass white QB46-GW (QU2) (QP2) (Q-W12) t-under basin 30, 2-door, 2 top-mounted lights	1x QB12DU 1x QW12DR 1x QU64 1x QSA12F	Sugges Acrylic stone white QB49-AW Double furniture washbasin 1: Double washbasin vanity unit Wall-hung low cabinet 64/21,	Glass white QB49-GW (QU1) (QP1) (Q-W12) 28, built-under basin 128, metal frame 1 drawer	
Waschtisch Item number Surcharge for waste and of Surcharge for Permanent Surcharge for washbasin Suggestion (illustrated) consisting of: Washbasin with tap hole (available without tap	Acrylic stone white QB46-AW overflow system t waste set aera lighting 1x QB12MU Furniture washbasin 128, built 1x QW12MR Vanity unit 128, metal frame	Glass white QB46-GW (QU2) (QP2) (Q-W12) t-under basin 30, 2-door, 2 top-mounted lights	1x QB12DU 1x QW12DR 1x QU64 1x QSA12F	Sugges Acrylic stone white QB49-AW Double furniture washbasin 1: Double washbasin vanity unit Wall-hung low cabinet 64/21,	Glass white QB49-GW (QU1) (QP1) (Q-W12) 28, built-under basin 128, metal frame 1 drawer lighting	
Waschtisch Item number Surcharge for waste and of Surcharge for Permanent Surcharge for washbasin Suggestion (illustrated) consisting of: Washbasin with tap hole (available without tap	Acrylic stone white QB46-AW overflow system t waste set aera lighting 1x QB12MU 1x QW12MR 1x QSR12AU Furniture washbasin 128, built Vanity unit 128, metal frame Mirror cabinet with shelf 128/8	Glass white QB46-GW (QU2) (QP2) (Q-W12) t-under basin 30, 2-door, 2 top-mounted lights	1x QB12DU 1x QW12DR 1x QU64 1x QSA12F	Sugges Acrylic stone white QB49-AW Double furniture washbasin 1: Double washbasin vanity unit Wall-hung low cabinet 64/21, Mirror with shelf 128/69, front	Glass white QB49-GW (QU1) (QP1) (Q-W12) 28, built-under basin 128, metal frame 1 drawer lighting	
Waschtisch Item number Surcharge for waste and of Surcharge for Permanent Surcharge for washbasin Suggestion (illustrated) consisting of: Washbasin with tap hole (available without tap hole on request)	Sugges Acrylic stone white QB46-AW overflow system t waste set aera lighting 1x QB12MU 1x QW12MR 1x QSR12AU Furniture washbasin 128, built Vanity unit 128, metal frame Mirror cabinet with shelf 128/6	Glass white QB46-GW (QU2) (QP2) (Q-W12) t-under basin 30, 2-door, 2 top-mounted lights	1x QB12DU 1x QW12DR 1x QU64 1x QSA12F	Sugges Acrylic stone white QB49-AW Double furniture washbasin 1: Double washbasin vanity unit Wall-hung low cabinet 64/21, Mirror with shelf 128/69, front	Glass white QB49-GW (QU1) (QP1) (Q-W12) 28, built-under basin 128, metal frame 1 drawer lighting	
Waschtisch Item number Surcharge for waste and of Surcharge for Permanent Surcharge for washbasin Suggestion (illustrated) consisting of: Washbasin with tap hole (available without tap hole on request) Description	Sugges Acrylic stone white QB46-AW overflow system t waste set aera lighting 1x QB12MU 1x QW12MR 1x QSR12AU Furniture washbasin 128, built Vanity unit 128, metal frame Mirror cabinet with shelf 128/6	Glass white QB46-GW (QU2) (QP2) (Q-W12) t-under basin 30, 2-door, 2 top-mounted lights	1x QB12DU 1x QW12DR 1x QU64 1x QSA12F	Sugges Acrylic stone white QB49-AW Double furniture washbasin 1: Double washbasin vanity unit Wall-hung low cabinet 64/21, Mirror with shelf 128/69, front	Glass white QB49-GW (QU1) (QP1) (Q-W12) 28, built-under basin 128, metal frame 1 drawer lighting	Dimensional drawing 6, 11, 12 Dimensional
Waschtisch Item number Surcharge for waste and of Surcharge for Permanent Surcharge for washbasin Suggestion (illustrated) consisting of: Washbasin with tap hole (available without tap hole on request) Description Waschtisch	Sugges Acrylic stone white QB46-AW overflow system t waste set aera lighting 1x QB12MU 1x QW12MR 1x QSR12AU Furniture washbasin 128, built Vanity unit 128, metal frame Mirror cabinet with shelf 128/8 W/D/H in cm: Sugges Acrylic stone white	Glass white QB46-GW (QU2) (QP2) (Q-W12) t-under basin 30, 2-door, 2 top-mounted lights 148 / 55 / 200 stion 49 Glass white	1x QB12DU 1x QW12DR 1x QU64 1x QSA12F	Sugges Acrylic stone white QB49-AW Double furniture washbasin 1: Double washbasin vanity unit Wall-hung low cabinet 64/21, Mirror with shelf 128/69, front W/D/H in cm: Sugges Acrylic stone white	Glass white QB49-GW (QU1) (QP1) (Q-W12) 28, built-under basin 128, metal frame 1 drawer lighting 148 / 55 / 193 stion 52 Glass white	
Waschtisch Item number Surcharge for waste and of Surcharge for Permanent Surcharge for washbasin Suggestion (illustrated) consisting of: Washbasin with tap hole (available without tap hole on request) Description Waschtisch Item number Surcharge for waste and of	Sugges Acrylic stone white QB46-AW overflow system It waste set aera lighting 1x QB12MU 1x QW12MR 1x QSR12AU Furniture washbasin 128, built Vanity unit 128, metal frame Mirror cabinet with shelf 128/8 W/D/H in cm: Sugges Acrylic stone white QB50-AW overflow system	Glass white QB46-GW (QU2) (QP2) (Q-W12) t-under basin 30, 2-door, 2 top-mounted lights 148 / 55 / 200 stion 49 Glass white QB50-GW	1x QB12DU 1x QW12DR 1x QU64 1x QSA12F	Sugges Acrylic stone white QB49-AW Double furniture washbasin 1: Double washbasin vanity unit Wall-hung low cabinet 64/21, Mirror with shelf 128/69, front W/D/H in cm: Sugges Acrylic stone white	Glass white QB49-GW (QU1) (QP1) (Q-W12) 28, built-under basin 128, metal frame 1 drawer lighting 148 / 55 / 193 stion 52 Glass white QB52-GW (QU2)	
Waschtisch Item number Surcharge for waste and of Surcharge for Permanent Surcharge for washbasin Suggestion (illustrated) consisting of: Washbasin with tap hole (available without tap hole on request) Description Waschtisch Item number	Acrylic stone white QB46-AW overflow system It waste set aera lighting 1x QB12MU 1x QW12MR 1x QSR12AU Mirror cabinet with shelf 128/8 W/D/H in cm: Sugges Acrylic stone white QB50-AW overflow system It waste set	Glass white QB46-GW (QU2) (QP2) (Q-W12) t-under basin 30, 2-door, 2 top-mounted lights 148 / 55 / 200 stion 49 Glass white QB50-GW	1x QB12DU 1x QW12DR 1x QU64 1x QSA12F	Sugges Acrylic stone white QB49-AW Double furniture washbasin 1: Double washbasin vanity unit Wall-hung low cabinet 64/21, Mirror with shelf 128/69, front W/D/H in cm: Sugges Acrylic stone white	Glass white QB49-GW (QU1) (QP1) (Q-W12) 28, built-under basin 128, metal frame 1 drawer lighting 148 / 55 / 193 stion 52 Glass white QB52-GW	

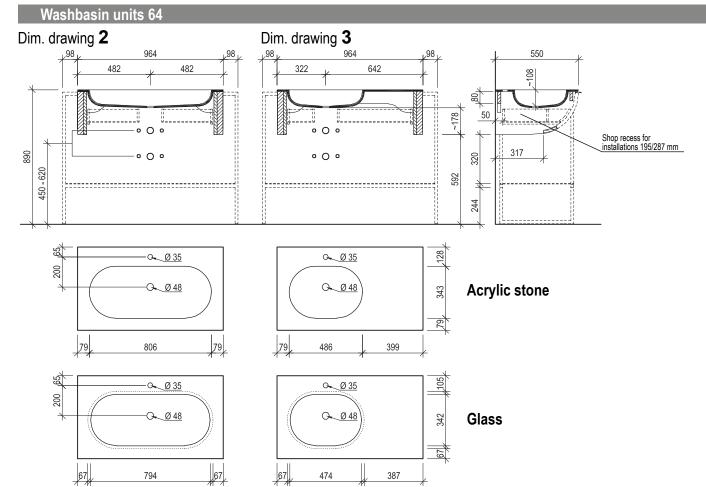
Suggestions, mirror-image: Art.No.: xxxx-xx-R



Suggestion (illustrated) consisting of: Washbasin with tap hole (available without tap hole on request) Description	1x QW16E-L 1x QU96 1x QU64 1x QSA16F Wall-hung low cabinet 96/21 Mirror with shelf 160/69, fror	1 drawer tt lighting // 160,4 / 55 / 193 estion 58	Dimensional drawing 7, 11, 12	1x QW16E-L 1x QF16 1x QSR16F Vanity unit 160, LH version Shelf 160 Mirror cabinet with shelf 160 W/D/H in cm Sugg	160,4 / 55 / 200 estion 61
Waschtisch	Acrylic stone white	Glass white		Acrylic stone white	Glass white
Item number	QB58-AW-L	QB58-GW-L		QB61-AW-L	QB61-GW-L
Surcharge for waste and	overflow system	(QU1)			(QU1)
Surcharge for Permanent	-	(QP1)			(QP1)
Surcharge for washbasin		(Q-W16)			(Q-W162)
Suggestion (illustrated) consisting of:	1x QB16DU Double furniture washbasin 1x QW16D Double washbasin vanity un 1x QSS16F Mirror cabinet 160/64, 4-door	160, built-under basin it 160		1x QB16DU Double furniture washbasin 1x QW16DR Double washbasin vanity ur 1x QSA16F Mirror with shelf 160/69, from	160, built-under basin it 160, metal frame
Washbasin with tap hole (available without tap hole on request)	W/D/H in cm:	160,4 / 55 / 193	Dimensional drawing 8, 13	W/D/H in cn	Dimensional drawing 8, 12
Description	Sugge	estion 64		Suga	estion 67
Waschtisch	Acrylic stone white	Glass white		Acrylic stone white	Glass white
Item number	QB64-AW	QB64-GW		QB67-AW	QB67-GW
item number	QB04-AVV	QB04-GW		QD07-AW	QB07-GW
Surcharge for waste and	overflow evertem	(QU2)			(QU2)
-		(QP2)			(QP2)
Surcharge for Permanent					
Surcharge for washbasin	aera ligniirig	(Q-W16)			(Q-W16)
Suggestion (illustrated) consisting of:	1x QB16DU Double furniture washbasin 1x QW16DR Double washbasin vanity un 1x QU64 Wall-hung low cabinet 64/21 Mirror with shelf 160/69, from	it 160, metal frame , 1 drawer			
Washbasin with tap hole (available without tap hole on request)	W/D/H in cm	:180 / 55 / 193	Dimensional drawing 8, 11, 12		
Description	Sugge	estion 70			
Waschtisch	Acrylic stone white	Glass white			
Item number	QB70-AW	QB70-GW			
		.,		1	
Surcharge for waste and	overflow system	(QU2)		1	
Surcharge for Permanent		(QP2)		1	
Surcharge for washbasin		(Q-W16)		1	
- 3. 5. 5. 30 101 174011040111		(~)		l .	

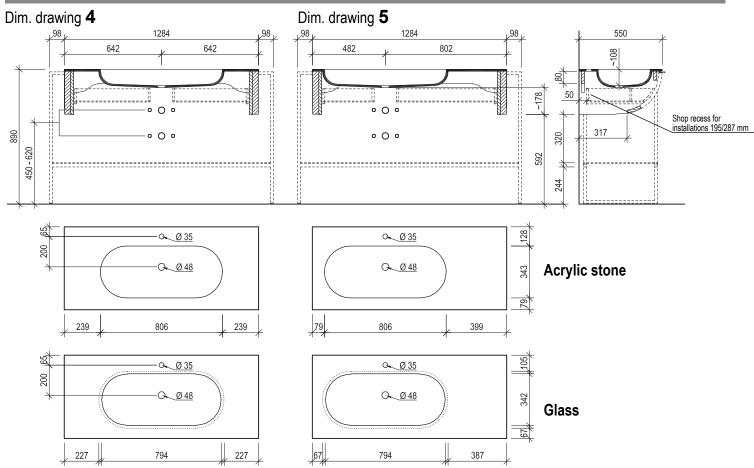
Washbasin units 64

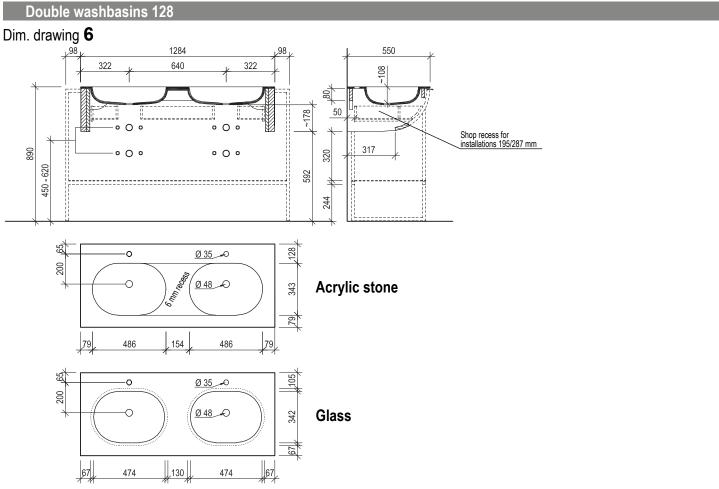




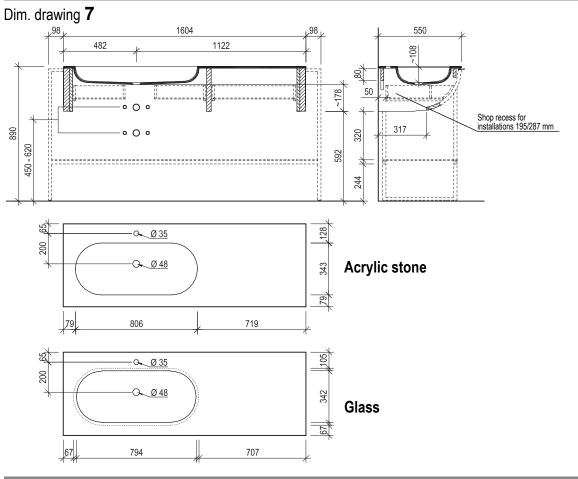


Washbasin units 128

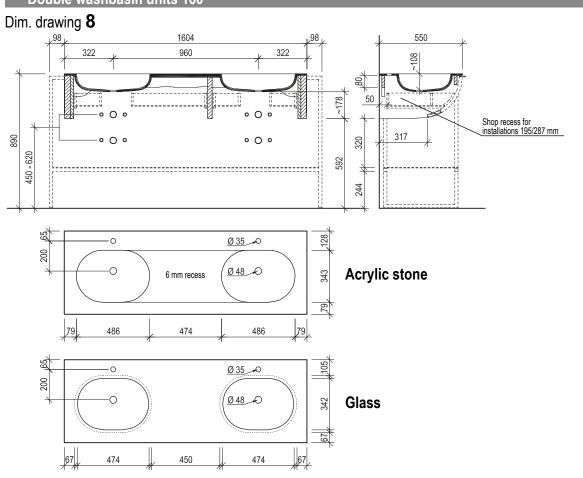




Washbasin units 160



Double washbasin units 160





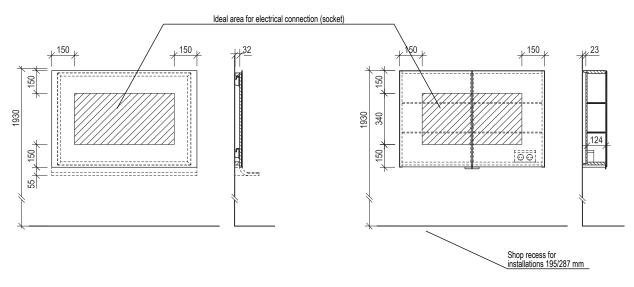
Base units

Dim. drawing 11 Shutter body rear for Installations lowered 000 ۰.0.۰ 119 382 Underbody 1000 Topsoil cut-out 680 () \Box 0 265 295 R 100 R 100 R 100

Flat mirrors and mirror cabinets - mounting height upper edge 193 cm

Dim. drawing 12

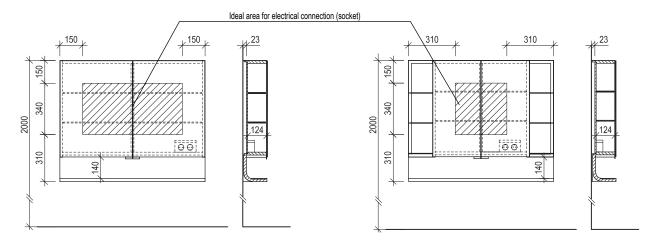
Dim. drawing 13



Mirror cabinets with shelf - mounting height upper edge 200 cm

Dim. drawing 14

Dim. drawing 15



GENERAL CONDITIONS OF SALE

- 1. General
 1.1. The following terms of sale and delivery, hereinafter referred to as "GTC", apply to all business relationships (such as purchase contracts, work contracts, planning orders etc.) between VOGLAUER Gschwandtner & Zwilling GmbH, Voglauer hotel concept business division, hereinafter referred to as "VOGLAUER", and customers. By placing an order or entering into a contract with VOGLAUER, the customers accepts these as binding. Deviations, contradictions or supplementary general terms and conditions will not be binding on this contract, even when they are known about at the time, unless they are known about at the sime, and the sime and considerations shall apply.
- Consideration's situal apply.

 1.2. VOGLAUE generally only enters into contracts with companies, which is why the GTC were designed for legal transactions between companies. If, in exceptional cases, they are also used as a basis for legal transactions with consumers, they shall only apply insofar as they do not violate mandatory provisions of consumer protection law.

2. Offers, prices

- 2. Offers, prices
 2.1. All prices quoted by VOGLAUER in offers and price lists are subject to change and are net prices, unless it is expressly stated that statutory value added tax is included. Value added tax shall be charged separately in accordance with the statutory provisions applicable on the day of delivery or performance. VOGLAUER reserves the right to make technical and other reasonable changes. If a customer's order does not contain any price information, VOGLAUER's price lists applicable on the day the order is received shall apply to this order.
 2.2. Export deliveries are generally charged in euros and must also be paid in euros. If another currency is expressly agreed, VOGLAUER will invoice on the basis of the exchange rate to the Euro on the day that the order is confirmed. The rates calculated by the Austrian banks are applied for this purpose.
- calculated by the Austrian banks are applied for this purpose.

 2.3. Export deliveries are generally charged in Euro and are also payable in Euro. If another currency has been explicitly agreed, VOGLAUER will invoice on the basis of the Euro exchange rate of the day on which the order has been confirmed. The price calculation of the Austrian National Bank (NBI) (published on: https://www.oenb.at/zinssaetzewechselkurse/) is the only relevant calculation.

- www.oenb.at/zinssaetzewechselkurse/) is the only relevant calculation.

 3. Order acceptance, order basis

 3.1. If an order is placed with VOGLAUER, a contract is only entered into when VOGLAUER confirms the order in writing or delivers the goods or sends the invoice. The customer is obliged to provide all required documents completely and correctly when placing the order. Any additional costs due to discrepancies between the actual circumstances and the documents or plans provided by the customer as well as additional costs due to late delivery of the documents are to be borne by the customer. Changes may only be made to the order after acceptance by mutual agreement and in writing.
- by mutual agreement and in writing.

 3.2. If at the time of the order being placed, the ordered goods are not fully specified in detail (especially their technical design), a preliminary order confirmation will be issued. The customer is obliged to provide sufficient details of the order in a timely manner (notification of actual measurements) to ensure that agreed delivery times can be met. Upon the provision of details a final order acknowledgement is issued by which the subject matter of the contract becomes binding, unless the customer expresses immediately dissent in writing. Should this happen, the delivery contract remains valid, in accordance with the preliminary order confirmation. If an order is changed after a preliminary order confirmation, prices will be adjusted in accordance with a preceding cost estimate if need be.

 4. Shippino. delivery

- Shipping, delivery
 Unless otherwise agreed, the delivery of goods is free of charge. The goods are unloaded from the arriving means of transport and made available to the contracting party at the place designated for unloading, i.e. either in the loading dock or consignment area. Transport insurance shall only be arranged at the customer's explicit request. Any resulting costs shall solely be borne by the customer. If not specified otherwise in writing, the risk of price is passed to the customer upon the dispatch of the goods, in the event of a delay in acceptance caused by the customer, after VOGLAUER's notification of readiness of dispatch.
- 4.2. The selection of the place of delivery and of the route and means of transport is made by VOGLAUER, in the absence of any written agreement to the contrary, to the best of their judgment, and without liability for the cheapest and fastest transport. Specified delivery times are not binding, unless otherwise expressly agreed in
- confirmation. If at this moment in time (starting point of the period) the documentation required for production, such as in particular actual measurements, has not been made available to VOGLAUER, the course of the delivery period shall commence on the day where the final documentation required for production has been received by VOGLAUER. The customer is obliged to transmit such documentation promptly. Delivery dates (delivery deadlines) shall be extended by installation delays not caused by VOGLAUER. Should the customer have to make an advance payment, then the delivery period shall not start before the day before the advance payment has been received.
- payment, men trie deinvery period snain not siart before the delivery item even if not at fault himself VOGLAUER has the right to raise the usual storage charge; in addition, VOGLAUER is entitled to withdraw from the delivery contract and the customer is obliged to pay the difference between the agreed price and the expectable revenue from the realisation of the deliverable goods. In cases where installation is part of the agreement, the customer is obliged to accept the contractual items after completion of the installation after a site inspection of the contractual goods. The provisions on creditor default apply where acceptance is refused.

 4.5. Should VOGLAUER fail to meet delivery dates by more than 3 weeks, customers have the right to withdraw from the contract after a reasonable period of grace has been set. Should the delivery period be exceeded due to operational reasons which are beyond the control of VOGLAUER even when exercising the diligence of a prudent business management (in particular strikes, operational breakdowns, shortage of raw materials, but also cases of force majeure such as epidemics and epidemics leading to plant closures (lockdown) etc.), the customer is only entitled to withdraw from the contract when the delivery period of 2 months is exceeded and an appropriate grace period is granted.
- To ensure an efficient and reasonable delivery to the contracting party by VOGLAUER, the parties shall agree that for delivery and unloading the standards for unloading, as issued by the Future Initiative Furniture Logistics (ZIMLOG) in their current version, shall apply. These are available for downloading online under www.dcc-moebel.org/zimlog.html or can be sent in text form to the contracting par-
- 4.7. VOGLAUER is entitled to deliver in excess or below the contracted quantity. In the case of a delivery carried out to the extent as described above, the contracting party is not entitled to refuse acceptance.
- A.8. If in individual cases, a contractual penalty has been agreed between the supplier and the contracting party, this can only be enforced if upon accepting the goods the contracting party has expressed their reservation in writing.
- 4.9. A contractual penalty provision must be sent directly to VOGLAUER. VOGLAUER's employees, drivers or any other third parties are not entitled to accept any contractual penalty provision.

5. Withdrawal from contract

- 5. witndrawal from contract 5.1. If the customer does not fulfil their contractual obligations or does not meet them in full, VOGLAUER is entitled to withdraw from the contract. The right to with-draw from the contract can also be exercised with regard to a part of the delivery item. In such a case VOGLAUER is obliged to deliver the part of the delivery item not affected by the withdrawal and the customer is obliged to pay for this part.
- not affected by the withdrawal and the customer is obliged to pay for this part. 5.2. If VOGLAUER exercises its right of withdrawal for reasons for which the customer is responsible, even if the customer is not at fault, or if the customer withdraws from the contract without being entitled to do so, the customer must pay for the advance services corresponding to the proportionate order value which have already been rendered within the scope of contract performance (e.g. planning services, procurement of materials, special services, work expenses and the like) VOGLAUER is entitled to claim a lump sum for preliminary work calculated at 25% of the order value without having to provide specific proof of individual services rendered. The costs of custom-made products already produced are to be fully

6. Assembly

- 6.1. The customer must ensure that installation can be carried out without delay; in particular that the fitters are not impeded by other tradespersons. Furthermore the rooms to be furnished in the assembly area must be kept ready, heated if nec essary, cleaned, sufficiently illuminated and provided with an electrical connection. The costs for electricity and water consumption shall be borne by the customer. Carpets must be made non-slip by the customer and a
- 62. If, in the course of installation, mounting is required on fixtures belonging to the customer or third parties (e.g. fastening to the masonry by drilling or mortising), the customer is obliged to draw VOGLAUER's attention to potential hazards before commencing work, in particular the exact course of electricity, gas, water and other pipeline systems must be pointed out.
- pipeline systems must be pointed out.

 6.3. VOGLAUER is not obliged to examine the properties of the walls or objects to which fixings are to be made during installation. However, the customer is obliged to inform VOGLAUER about properties of the walls or objects which could compromise a straightforward and problem-free installation. Any additional costs arising from unexpected properties of the walls or objects shall be borne by the customer.
- individual costs for overtime and installation delays caused by the customer as well as work not included in the order confirmation or work resulting from defective stock will be charged separately. Fine cleaning of the premises after assembly is to be carried out by the customer at their own expense. Unless otherwise agreed in the contract, the installation services offered by VOGLAUER do not include the installation and connection of any types of electrical appliances or lighting fixtures. Unless otherwise agreed, this work shall be commissioned separately by the customer at their own expense to be carried out by an amongrately rately by the customer at their own expense to be carried out by an appropriately authorised contractor. Packaging material must be disposed of by the customer at their own expense.
- at their own expense.

 6.5. VOGLAUER is not obliged to examine the properties of walls or objects to which fixings are to be made during installation. However, the customer is obliged to inform VOGLAUER about properties of the walls or objects which could compromise a straightforward and trouble-free installation. Any additional costs amising from unexpected properties of walls or objects shall be borne by the customer.
- 6.6. Additional costs for overtime and installation delays caused by the customer as well as work not included in the order confirmation or work resulting from defective stock will be charged separately. This would also apply if VOGLAUER had offered fitting as a lump sum or for free as discount.
- offered fitting as a fumir sum of for fire as discount of the cast of the cast

7 Complaints

The customer is required to examine the goods delivered for any defects without The customer is required to examine the goods delivered for any defects without undue delay, i.e. within eight calendar days at the latest. Incomplete or incorrect deliveries as well as immediately apparent defects must be reported to VOGLAU-ER in writing immediately after receipt of goods; defects or errors which are not immediately apparent must be notified as soon as they are discovered. The notification must clearly indicate the nature and extent of the alleged defect. If defects and errors are not notified promptly, the delivery shall be deemed to have been accepted and correct and no warranty claims may be made.

The customer fulfils his obligation to check and give notice of defects by checking the goods for visible quantitative or qualitative defects using appropriate methods (please see following 'Appropriate Testing Methods'). Appropriate testing methods are the following, although this is not an exhaustive list: (i) the checking of the delivered quantity of goods. (iii) the visual inspection of the packaging and (iii) the intered quantity of goods.

livered quantity of goods, (ii) the visual inspection of the packaging and (iii) the inspection of visible damages caused by transport or other matters. Obvious defects shall be notified by the contracting party within a period of two working-days. The timely dispatch of the notice of defects shall suffice to comply with this deadline.

Each notice of defects shall only be effective when provided in writing.

VOGLAUER guarantees the delivered goods for a period of one year from the date of delivery. The warranty period for electrical appliances and lighting supplied by VOGLAUER is six months.

Worstauch is six informs.

Warranty claims shall be subject to the customer complying with their duties of inspection and notification of defects. Should a customer fall in his duty to inspect and/or fail to meet the notification deadline, VOGLAUER's liability shall be excluded for defects not notified as above.

ed for defects not notified as above.

In cases of justified and timely notification of defects, VOGLAUER will, reasonably taking into account customer's interests, provide warranty by improvement, price reduction or replacement (exchange) or take back the goods refunding the purchase price. VOGLAUER reserves the right to choose the respective warranty remedy. If VOGLAUER does not fulfill their warranty obligations within a reasonable period of time, the customer is entitled to a reasonable price reduction or to withdraw from the contract. Activities undertaken by VOGLAUER resulting from unjustified notifications of defects shall be considered as a contractual service for which the restormer has to not

which the customer has to pay. In particular, the warranty does not apply:

- in the case of goods provided by the customer;
- in the case of damages resulting from structural defects (e.g. masonry, building moisture, building defects (e.g. defective masonry, building moisture, building
- in the case of compatibility of the materials used by VOGLAUER with other parts and properties of the room to be furnished, e.g. externally provided furnishings, light colours, heating and the like;
- in the case of deformation and cracking of solid wood used:
- to the function of the delivered item and the suitability of the material used if the construction was designed by the customer or their authorised representative (e.g. architect);
- to the case of slight variations in the colours and surface or veneer structure of individual items delivered; the facts excluded in the VOGLAUER Furniture Quality Pass or the VOGLAUER
- manufacturer warranty declaration

- 9. Disclaimer
 9.1. VOGLAUER is only liable for damages outside the scope of application of the Product Liability Act if VOGLAUER is guilty of intent or gross negligence. Liability for slight negligence is excluded as well as compensation for consequential damage and financial loss, loss of profit, loss of interest and damage from third-party claims against the customer.
- claims against the customer.

 9.2. Within the scope of application of the Product Liability Act, VOGLAUER is liable for personal injury as well as for material damage suffered by a consumer. VOGLAUER is not liable for material damage suffered by a person in business. Furthermore, § 944 sentence 2 of the Austrian Civil Code (ABGB) and the recourse of the customer according to § 933b of the Austrian Civil Code (ABGB) is excluded. Claims for damages become statute-barred three years after delivery.
- 9.3. Furthermore, the contracting parties mutually waive all claims for damages insofar as these are covered by an insurance policy of the injured party. This waiver shall not apply to damages caused intentionally or through gross negligence or to the extent that the insurer would not be liable as a result of such waiver.
- 9.4. Locking devices and safes supplied by VOGLAUER do not constitute burglary and theft protection devices, so claims for damages in this respect are exclud-ed. Any burglary and theft protection must therefore always be provided by the customer themselves at their own risk and expense and VOGLAUER accepts no liability for the contents locked in such devices.

10. Payment

10.1. Invoices for deliveries of goods shall be paid in accordance with the respective agreements made. Unless otherwise agreed, the customer shall pay one third

of the amount stated in the order confirmation as a down-payment promptly after placing the order, one third 2 weeks before delivery readiness and the remaining amount from the supply contract immediately after invoicing, in all cases without deduction. Unless different payment terms have been agreed in writing between deduction. Offices of milerent payments of the invoice amounts are due without deduc-tion immediately upon receipt of the invoice. Bills of exchange or cheques shall only be accepted by specific written agreement as a means of payment. Discount and bill charges shall be borne by the customer and are due immediately. The customer acknowledges that VOGLAUER's sales representatives are not entitled to collect payments.

10.2. In the event of default in payment, it is agreed that default interest in the amount of 9,2% above the base interest rate shall be due. The customer may not offset any amounts due, unless with claims acknowledged by VOGLAUER in writing or legally established.

whiting on regainy stantaineru.

10.3. Should the customer no longer be able to engage in proper business operations, should enforcement proceedings be instigated, should a cheque or bill of exchange be protested, should payments be delayed or suspended, should the customer apply for judicial or extrajudicial rehabilitation proceedings or should customer apply for judicial or extrajulcial renabilitation proceedings or should insolvency proceedings be instituted, opened or an application for insolvency be rejected due to insufficient assets to recover costs, VOGLAUER is entitled to declare all claims arising from the business relationship immediately due and payable, even should bills of exchange or cheques be accepted or payment by instalments be granted. The same applies if the customer is in arrears with their payments or other circumstances become known which have an adverse effect on their creditworthiness

on their creativortniness.

10.4. The customer is not entitled to withhold payments due to alleged defects unless the defects and the amount of the amounts to be withheld have been acknowledged by VOGLAUER in writing or determined by court. The customer may not assign their claims against VOGLAUER to third parties and rights and obligations arising from contracts entered into may not be similarly assigned without prior written consent from VOGLAUER.

whiten consent into YoSACUE.

10.5. VOGLAUER is entitled to assign claims against the contracting party arising from deliveries or services to third parties (e.g. a bank or a factoring party) to the full extent permitted by applicable law. The contractual partner shall allow data to be forwarded to third parties for the purpose of the collection of the claims.

- 11.1. The delivered goods remain VOGLAUER's property until the customer has fully met their obligations, in particular payment of the purchase price including incidental costs and interest, fees, expenses, etc.
- Inductinal costs and interest, less, expenses, etc.

 1.2. Deliveries performed for a specific construction project which are included in the same order form a single order, even when ordered, delivered and invoiced (partial invoice) in separate stages. In this case, the retention of title to all goods delivered for the respective construction project only expires when all claims from the uniform order are settled.
- T13. The customer may only resell goods delivered which are subject to retention of title if they are dedicated as commercial goods or if the retention of title has expired through payment or VOGLAUER expressly agrees. If the goods are resold, the customer assigns proceeds from the sale of the reserved goods to VOGLAU-ER. The customer is obliged to indicate the assignment by suitable entries in their accounting records and, at VOGLAUER's request, to disclose the names of the accounting records and, at VOGLAUER's request, to disclose the names of the corresponding debtors as well as to specify the ceded claims in detail. Subject to this, VOGLAUER accepts the assignment. Any fees and/or taxes in connection with the assignment shall be borne by the customer and they shall indemnify and hold VOGLAUER harmless in this respect. VOGLAUER is entitled at any time to discose the assignment and to collect the assigned claims itself: discose the assignment and in the collect the assigned daims itself in the customer is obliged to keep the reserved goods insured to an adequate extent at all times against the usual risks such as natural hazards and to provide evidence of this to VOGLAUER upon request. The customer hereby assigns proceeds from possible insurance claims to VOGLAUER. Furthermore, the customer is challed to the story the cardet is generators with the instructions of VOGLAUER.
- is obliged to store the goods in accordance with the instructions of VOGLAUER using state-of-the-art technology. Customers must handle the goods with due care and attention until the title is transferred to them.
- 11.5. VOGLAUER must be notified immediately of access by third parties to VOGLAUER's reserved property (seizure or description by way of pledge, oth-er court and/or official orders). The customer must provide whatever support VOGLAUER may reasonably require in protecting VOGLAUER's rights in respect of the reserved property and to bear the associated costs, insofar as they are responsible for endangering VOGLAUER's reserved property.

 11.6. In the event that the reserved goods are combined or mixed with other items,
- VOGLAUER shall be entitled to co-ownership of the new item in the ratio of the value of the reserved goods to the value of the other item at the time of combination or mixing. If the new item thus created is resold, the customer assigns the exact pro-rata purchase price from the resale to VOGLAUER in the sense of the above-mentioned stipulation.

12. Intellectual property

12.1.Trademarks, representations, as well as the associated drawings, plans and descriptions are VOGLAUER's intellectual property and may neither be reproduced nor made accessible to third parties without VOGLAUER's written consent.

13. Advertisement

13.1. It is agreed that objects furnished by VOGLAUER may be used by VOGLAU-ER for advertising purposes (reference lists, brochures, press releases, etc.) stat-ing the name of the customer as well as using pictures of the furnished object. In this context, the customer grants VOGLAUER the right to take photographs of furnished objects.

14. Force majeure

14. Force majeure
14.1 Events of force majeure which affect VOGLAUER or one of its suppliers entitle VOGLAUER to suspend deliveries for the duration of the hindrance and a further reasonable start-up time without falling into arrears or withdrawing from the contract in whole or in part according to their effects.
Events of force majeure include, but are not limited to: all impacts of natural disasters, such as earthquakes. lighthing, frost, storm, floods; in addition war, epidernics and epidemics, laws, official interventions (e.g. laws and regulations issued to prevent the spread of COVID-19 and the resulting restrictions 'lockdown'), confiscation transport disruptions export import and transit bars international navment cation, transport disruptions, export, import and transit bans, international payment restrictions, loss of raw materials and energy, further, interruptions such as explosion, fire, strikes, sabotage; and all other events that could only be prevented at disproportionate cost and by economically unreasonable means.

15. Consent under data protection law

15. Otherwise number of the customer expressly agrees that VOGLAUER may collect, process and use personal data provided by the customer, or which may be provided in the future, for marketing purposes e.g. by creating a customer file. This consent includes in particular the transmission of information for the purpose of advertising by fax, letter, email or any other method of transmission. This consent may be revoked by the customer at any time with future effect.

16 Final provisions

- 10. Final provisions
 16.1. Austrian law shall apply with the exception of the conflict of legal provisions and the UN Convention on Contracts for the International Sale of Goods. The place of jurisdiction for all disputes arising directly or indirectly from the contract shall be the competent court in the provincial capital of Salzburg. The place of performance for delivery and payment is VOGLAUER's registered office.
- 16.2. Should any of these terms and conditions be wholly or partially invalid, the validity of the remaining provisions shall not be affected. The wholly or partially invalid provision is to be replaced by whatever provision comes closest to the in-tended purpose of the invalid provision.
- tended purpose or tie invalue provision.

 163. All amendments and supplements to contracts between VOGLAUER and the customer must be made in writing and this also applies to departures from the written requirement. All declarations on the part of VOGLAUER are only legally effective if they are made in writing and by employees of the VOGLAUER principal office in Abtenau, Austria.

Version released on 2 October 2020.

ALL VOGLAUER MODELS













Vmontanara

Vcuben living

Vrock living









Valpin sleeping

Vmontanara sleeping

Vvaganto









Valpin

Vmontanara

Vrock coming











bad Vmc

Vquell

Vlineos

CERTIFICATIONS & AWARDS





















06/2033. Änderungen & Druckfehler vorhehalten